

# Industrial 8-Port 10/100/1000T 802.3at PoE + 2-Port 100/1000X SFP Ethernet Switch



# Cost-effective Full PoE+ Power and Gigabit Extension Solution Ideal for Hardened Environment

Featuring Plug and Play designed to be installed in heavy industrial demanding environments, PLANET IGS-1020PTF series is an Industrial-grade, DIN-rail type Unmanaged Gigabit Ethernet PoE+ Switch with eight 10/100/1000BASE-T ports featuring IEEE 802.3at PoE+ and two 100/1000BASE-X fiber optic interfaces for uplink connection.



The IGS-1020PTF series is designed with redundant power system and is able to operate reliably, stably and quietly in any hardened environment without affecting its performance. It comes with a total power budget of up to 240 watts for different kinds of PoE applications and operating temperature ranging from -40 to 75 degrees C in a rugged IP30 metal housing.

#### Convenient and Reliable Power System

To facilitate the 802.3at PoE+ usage with the commonly-used 12~48V DC power input for transportation and industrial-level applications, the IGS-1020PTF-12V adopts 12~56V DC to 54~56V DC power boost technology to solve power source issue but does not require special power supplies. Its wideranging voltages design is suitable for worldwide operability with high availability applications requiring dual or backup power inputs.

#### **Physical Port**

- Eight 10/100/1000BASE-T Gigabit Ethernet RJ45 ports with
   IEEE 802.3af/at PoE+ Injector (Ports 1 to 8)
- Two 100/1000BASE-X SFP slots for SFP transceiver type auto detection (Ports 9 and 10)

#### Power over Ethernet

- Complies with IEEE 802.3at Power over Ethernet Plus, endspan PSE
- Backward compatible with IEEE 802.3af Power over Ethernet
- Up to 8 ports of IEEE 802.3af/802.3at devices powered
- · 240-watt PoE budget
- · Supports PoE power up to 30 watts for each PoE port
- · Auto detects powered device (PD)
- · Circuit protection prevents power interference between ports
- · Remote power feeding up to 100 meters

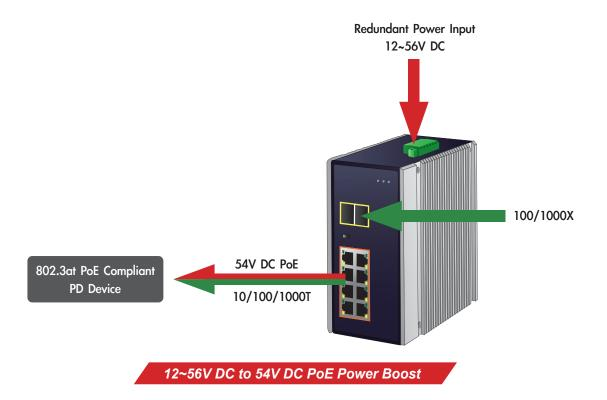
#### Industrial Case and Installation

- IP30 metal case (IGS-1020PTF); IP30 aluminum case (IGS-1020PTF-12V)
- · DIN-rail and wall-mount designs
- 48~56V DC (IGS-1020PTF)/12~56V (IGS-1020PTF-12V), redundant power with reverse polarity protection
- · Supports 6000V DC Ethernet ESD protection
- -40 to 75 degrees C operating temperature

#### Switching

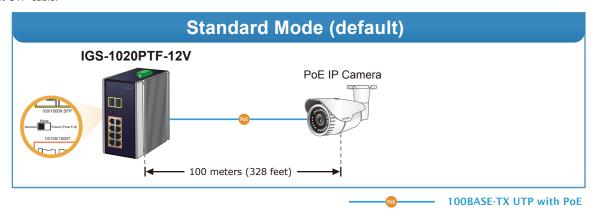
- Hardware-based 10/100Mbps (half/full duplex), 1000Mbps (full duplex), auto-negotiation and auto MDI/MDI-X
- Features Store-and-Forward mode with wire-speed filtering and forwarding rates
- IEEE 802.3x flow control for full duplex operation and back pressure for half duplex operation
- · 8K MAC address table size
- 20Gbps switch fabric
- · 9K jumbo frame
- Hardware-based DIP switch for "Standard" and "Extend" mode selection; the "Extend" mode features 30-watt PoE transmission distance of 250m at speed of 10Mbps
- · Automatic address learning and address aging

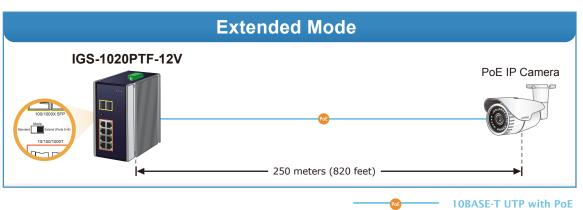




#### 802.3at PoE+ Power and Ethernet Data Transmission Extension

The IGS-1020PTF series has a built-in solid DIP switch providing "Standard" and "Extend" operation modes. The IGS-1020PTF series operates as a normal IEEE 802.3at PoE+ Switch in the "Standard" operation mode. In the "Extend" operation mode, the IGS-1020PTF series operates on a per-port basis at 10Mbps full duplex operation and can support 20~25-watt PoE power output over a distance of up to 250 meters, overcoming the 100-meter limit on Ethernet UTP cable.

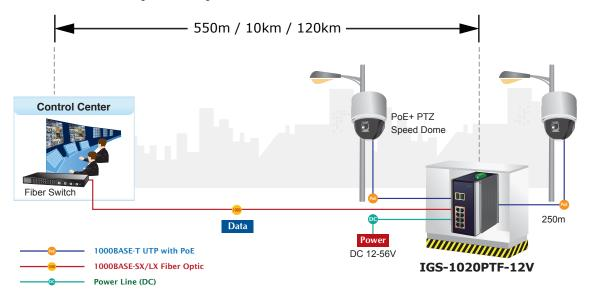






#### Fiber Optic Link Capability for Flexible Distance Extension

The additional two mini-GBIC slots built in the IGS-1020PTF series supports SFP auto-detection and dual speed as it features **100BASE-FX** and **1000BASE-SX/LX SFP** (small form-factor pluggable) fiber-optic modules, meaning the administrator now can flexibly choose the suitable SFP transceiver according to the transmission distance or the transmission speed required to extend the network efficiently. The distance can be extended from 550 meters to 2 kilometers (multi-mode fiber) and 10/20/30/40/50/60/70/120 kilometers (single-mode fiber or WDM fiber). They are well suited for applications to uplink to backbone switch and monitoring center in long distance.



#### Environmentally-hardened Design

With the IP30 metal or aluminum industrial case, the IGS-1020PTF series provides a high level of immunity against electromagnetic interference and heavy electrical surges which are usually found on plant floors or in curb-side traffic control cabinets without air conditioning. It features a ventilated construction in which a cooling fan is not necessary, thereby making its operation noiseless. Being able to operate under the temperature range from -40 to 75 degrees C, the IGS-1020PTF series can be placed in almost any difficult environment.

#### **Robust Protection**

The IGS-1020PTF series provides contact discharge of ±6KV DC and air discharge of ±6KV DC for Ethernet ESD protection. It also supports ±6KV surge immunity to improve product stability and protects users' networks from devastating ESD attacks, making sure the flow of operation does not fluctuate.

#### Intelligent LED Indicator for Real-time PoE Usage

The IGS-1020PTF series helps users to monitor the current status of PoE power usage easily and efficiently by its advanced LED indication. Called "PoE Power Usage", the front panel of the Industrial Gigabit PoE+ Switch has four orange LEDs indicating 60W, 120W, 180W and 240W of PoE power usage.





#### Flexible and Easy Installation with Limited Space

The IGS-1020PTF series is designed to be installed in different environments, such as wall enclosure. It can be installed by fixed wall mounting, DIN rail or side wall mounting (for IGS-1020PTF only), thereby making its usability more flexible and easier in any space-limited location.







**DIN-rail Mounting** 

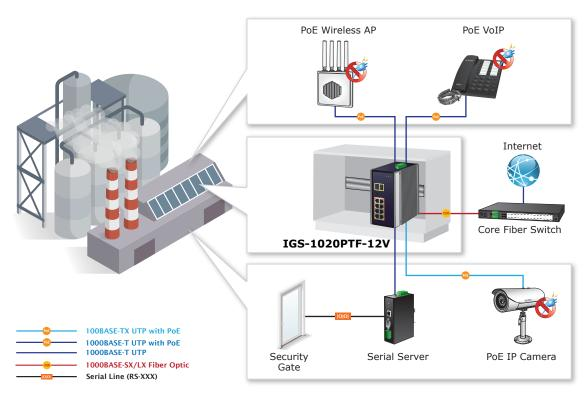
**Wall Mounting** 

Side Wall Mounting (Space saving)

# **Applications**

#### Industrial-grade PoE+ Switch for Building Automation and Security

Suitable for buildings where security is strictly enforced, the IGS-1020PTF seires, with eight Gigabit Ethernet 802.3at PoE+ in-line power interfaces, can easily build a power centrally controlled for an IP phone system, IP surveillance system, and wireless AP group in the harsh Industrial environment. For instance, 8 PoE IP cameras or PoE wireless APs can be easily installed for surveillance demands or a wireless roaming environment in the industrial area can be built. Without the power-socket limitation, the IGS-1020PTF series makes the installation of IP cameras or wireless APs easier and more efficient.





#### Perfect Integration Solution for IP PoE Camera and NVR System

The IGS-1020PTF series provides eight 10/100/1000BASE-T 802.3at PoE+ ports which can offer sufficient PoE power to 8 PoE IP cameras at the same time. In addition, with the two 100/1000BASE-X SFP interfaces, the IGS-1020PTF series can connect to a core fiber switch and send video streams to an NVR and monitoring center. Through the high-performance switch architecture, the IGS-1020PTF series facilitates the recorded video files from the 8 PoE+ IP cameras to be saved in the NVR systems. Furthermore, the NVR systems can be controlled and monitored in both the local LAN and the remote site via Internet. The IGS-1020PTF series undoubtedly brings an ideal secure surveillance system at a lower total cost.

# **Extending Ethernet Distance** Outdoor IP Camera Outdoor IP Camera Ethernet up to 250 meters Network Video Recorder Gigabit Fiber Switch IGS-1020PTF-12V IGS-1020PTF-12V Fiber Optic Cable Fiber Optic Cable up to **120km** up to **120km** - 240km 100BASE-TX UTP with PoE 1000BASE-T UTP 1000BASE-SX/LX Fiber Optic

# **Specifications**

Hardware Specifications	Specifications		
Section   Sect	Model	IGS-1020PTF	IGS-1020PTF-12V
PoE Injector Ports         8 ports with 802.3at PoE+ injector function (Ports 1 to 8)           SFP Slots         2 1000BASE-SXILX/BX SFP interfaces (Ports 9 and 10)           Connector         Removable 6-pin terminal block           Pin 1/2 for Power 1, Pin 3/4 for fault alarm; Pin 5/6 for Power 2           DIP Switch         Standard/Extend mode (Extend mode for Ports 5 to 8 only)           A x LED for System and Power:	Hardware Specifications		
SFP Slots   2 1000BASE-SX/LX/BX SFP interfaces (Ports 9 and 10)   Compatible with 100BASE-FX SFP	Copper Ports	8 10/100/1000BASET RJ45 auto-MDI/MDI-X ports	
Compatible with 100BASE-FX SFP	PoE Injector Ports	8 ports with 802.3at PoE+ injector function (Ports 1 to 8)	
Pin 1/2 for Power 1; Pin 3/4 for fault alarm; Pin 5/6 for Power 2   DIP Switch   Standard/Extend mode (Extend mode for Ports 5 to 8 only)	SFP Slots	,	
3 x LED for System and Power:   Green: DC Power 1   Green: DC Power 2   Red: Power Fault Alarm   8 x LED for PoE Copper Port (Ports 1 to 8):   Green: LNK/ACT (10/100/1000Mbps)   Amber: PoE-in-Use   2 x LED for 100/1000X Fiber Port (Ports 9 to 10):   Green: LNK/ACT (100/1000Mbps)   Amber: 1000Mbps   Amber: 1000Mbps   Amber: 60W, 120W, 180W and 240W	Connector	· ·	wer 2
■ Green: DC Power 1 ■ Green: DC Power 2 ■ Red: Power Fault Alarm 8 x LED for PoE Copper Port (Ports 1 to 8): ■ Green: LNK/ACT (10/100/1000Mbps) ■ Amber: PoE-in-Use 2 x LED for 100/1000X Fiber Port (Ports 9 to 10): ■ Green: LNK/ACT (100/1000Mbps) ■ Amber: 1000Mbps 4 x LED for PoE Usage ■ Amber: 60W, 120W, 180W and 240W  Power Requirements  48~56V DC, 6A (max.)  Max. 3.92 watts/13BTU@56V DC input (System) Max. 7.28 watts/24BTU@56V DC input (Ethernet Full Loading) Max. 251.2 watts/857BTU@56V DC input (Ethernet + PoE Full Loading)  Dimensions (W x D x H)  66 x 106 x 152 mm  Weight Enclosure  ■ Green: DC Power 2 ■ Red: Power 1 to 8): ■ Green: LNK/ACT (10/1000Mbps) ■ Amber: 60W, 120W, 180W and 240W  12~56V DC, 6A (max.)  Max. 5.6 watts/19BTU@56V DC input (System) Max. 8.4 watts/29BTU@56V DC input (Ethernet Full Loading) Max. 252.1 watts/860BTU@56V DC input (Ethernet + PoE Full Loading) PoE Full Loading)  Dimensions (W x D x H)  66 x 106 x 152 mm  77 x 106 x 152mm  Weight Enclosure	DIP Switch	Standard/Extend mode (Extend mode for Ports 5 to 8 only	<b>(</b> )
Max. 3.92 watts/13BTU@56V DC input (System)       Max. 5.6 watts/19BTU@56V DC input (System)         Max. 7.28 watts/24BTU@56V DC input (Ethernet Full Loading)       Max. 8.4 watts/29BTU@56V DC input (Ethernet Full Loading)         Max. 251.2 watts/857BTU@56V DC input (Ethernet + PoE Full Loading)       Max. 252.1 watts/860BTU@56V DC input (Ethernet + PoE Full Loading)         Dimensions (W x D x H)       66 x 106 x 152 mm       77 x 106 x 152 mm         Weight       879g       1164g         Enclosure       IP30 metal case       IP30 aluminum case	LED Indicators	■ Green: DC Power 1 ■ Green: DC Power 2 ■ Red: Power Fault Alarm 8 x LED for PoE Copper Port (Ports 1 to 8): ■ Green: LNK/ACT (10/100/1000Mbps) ■ Amber: PoE-in-Use 2 x LED for 100/1000X Fiber Port (Ports 9 to 10): ■ Green: LNK/ACT (100/1000Mbps) ■ Amber: 1000Mbps 4 x LED for PoE Usage	
Max. 7.28 watts/24BTU@56V DC input (Ethernet Full Loading) Max. 251.2 watts/857BTU@56V DC input (Ethernet + PoE Full Loading) Dimensions (W x D x H)  Max. 251.2 watts/857BTU@56V DC input (Ethernet + PoE Full Loading)  Dimensions (W x D x H)  Max. 252.1 watts/860BTU@56V DC input (Ethernet + PoE Full Loading)  PoE Full Loading)  77 x 106 x 152mm  Weight  Br9g  1164g  Enclosure  IP30 metal case  IP30 aluminum case	Power Requirements	48~56V DC, 6A (max.)	12~56V DC, 6A (max.)
Weight         879g         1164g           Enclosure         IP30 metal case         IP30 aluminum case	Power Consumption	Max. 7.28 watts/24BTU@56V DC input (Ethernet Full Loading) Max. 251.2 watts/857BTU@56V DC input (Ethernet +	Max. 8.4 watts/29BTU@56V DC input (Ethernet Full Loading) Max. 252.1 watts/860BTU@56V DC input (Ethernet +
Enclosure IP30 metal case IP30 aluminum case	Dimensions (W x D x H)	66 x 106 x 152 mm	77 x 106 x 152mm
	Weight	879g	1164g
Installation DIN-rail/ wall-mount/side wall-mount DIN-rail/ wall-mount	Enclosure	IP30 metal case	IP30 aluminum case
	Installation	DIN-rail/ wall-mount/side wall-mount	DIN-rail/ wall-mount



ESD Protection	6KV		
Switch Specifications	J		
Switch Architecture	Store-and-Forward		
Switch Fabric	20Gbps		
Throughput (packet per second)	14.8Mpps@64bytes		
Address Table	8K entries		
Buffer Memory	4M bits on-chip buffer memory		
Jumbo Frame	9Kbytes		
Flow Control	Back pressure for half duplex IEEE 802.3x pause frame for full duplex	Back pressure for half duplex	
Power over Ethernet			
PoE Standard	IEEE 802.3at Power over Ethernet Plus/PSE		
PoE Power Supply Type	End-span		
Power Pin Assignment	1/2 (+), 3/6 (-)		
PoE Power Output	Per port 48~56V DC Max. 30 watts	Per port 54V DC Max. 30 watts	
PoE Power Budget (max.)	240W maximum	240W maximum @54V DC 120W maximum@24V DC 60W maximum@12V DC	
Max. Number of Class 3 PDs@25W	8		
Standards Conformance			
Regulatory Compliance	FCC Part 15 Class A, CE		
Stability Testing	IEC 60068-2-32 (free fall) IEC 60068-2-27 (shock) IEC 60068-2-6 (vibration)		
Standards Compliance	IEEE 802.3 Ethernet IEEE 802.3u Fast Ethernet IEEE 802.3u Fast Ethernet IEEE 802.3ab Gigabit Ethernet IEEE 802.3z Gigabit Ethernet over Fiber Optic IEEE 802.3az Energy Efficient Ethernet (EEE) IEEE 802.3at Power over Ethernet Plus IEEE 802.3af Power over Ethernet		
Environments			
Temperature	Operating: -40~75 degrees C Storage: -40~85 degrees C		
Humidity	Operating: 5~90% (non-condensing) Storage: 5~90% (non-condensing)		

# **Ordering Information**

IGS-1020PTF	Industrial 8-Port 10/100/1000T 802.3at PoE + 2-Port 100/1000X SFP Ethernet Switch (-40~75 degrees C)
IGS-1020PTF-12V	Industrial 8-Port 10/100/1000T 802.3at PoE + 2-Port 100/1000X SFP Ethernet Switch w/ 12V Booster (-40~75 degrees C)

## **Related Products**

IPOE-260 Series	Industrial 2-Port 10/100/1000T 802.3at PoE+ Injector Hub
IGS-614HPT	Industrial 4-Port 10/100/1000T 802.3at PoE + 1-Port 10/100/1000T + 1-Port 100/1000X SFP Gigabit Ethernet Switch
IGS-624HPT	Industrial 4-Port 10/100/1000T 802.3at PoE + 2-Port 100/1000X SFP Gigabit Ethernet Switch
IFGS-1022HPT	Industrial 8-Port 10/100TX 802.3at PoE + 2-Port Gigabit TP/SFP Ethernet Switch
IGS-4215-8P2T2S	Industrial 8-Port 10/100/1000T 802.3at PoE + 2-Port 10/100/1000T + 2-Port 100/1000X SFP Managed Switch

## Accessories

PWR-240-48	48V, 240W DIN-rail Power Supply (NDR-480-48, adjustable 48-56V DC Output)
PWR-480-48	48V, 480W DIN-rail Power Supply (NDR-480-48, adjustable 48-56V DC Output)

#### **PLANET Technology Corporation**

11F., No.96, Minquan Rd., Xindian Dist., New Taipei City 231, Taiwan (R.O.C.)  $\,$ 

Tel: 886-2-2219-9518 Email: sales@planet.com.tw Fax: 886-2-2219-9528 www.planet.com.tw



**IGS-1020PTF Series**