

# Industrial 16-Port 10/100/1000T 802.3at PoE+ 2-Port 100/1000X SFP Wall-mounted Managed Switch




#### Easily-deployed and Expanded Network

Designed to be installed in a wall enclosure or simply mounted on a wall in any convenient location, PLANET WGS-4215-16P2S, an innovative, Industrial 16-port 10/100/1000T 802.3at PoE + 2-port 100/1000X SFP Wall-mounted Managed Switch, offers IPv6/IPv4 dual stack management, intelligent Layer 2 management functions, and user-friendly interface. The WGS-4215-16P2S is able to operate reliably, stably and quietly in any environment without affecting its performance. With a total power budget of up to 240 watts for different kinds of PoE applications and featuring ultra networking speed and operating temperature ranging from -10 to 60 degrees C in a flatbut rugged IP40 metal housing, the WGS-4215-16P2S is an ideal solution to meet the demand for the following network applications:

- Building/Home automation network Internet of things (IoT)
- Internet of things (IoT)
- IP surveillance
- Wireless LAN





#### **Physical Port**

- 16-Port 10/100/1000BASE-T Gigabit RJ45 copper with IEEE
   802.3at PoE+ Injector function
- 2 100/1000BASE-X mini-GBIC/SFP slots

#### Power over Ethernet

- Complies with IEEE 802.3at Power over Ethernet Plus, endspan PSE
- Backward compatible with IEEE 802.3af Power over Ethernet
- Up to 16 ports of IEEE 802.3af/802.3at devices powered
- Supports PoE power up to 36 watts for each PoE port
- · Auto detects powered device (PD)
- · Circuit protection prevents power interference between ports
- Remote power feeding up to 100 meters
- · PoE management
  - Total PoE power budget control
  - Per port PoE function enable/disable
  - PoE port power feeding priority
  - Per PoE port power limitation
  - PD classification detection
  - PD alive check
  - PoE schedule

#### Industrial Case and Installation

- Compact size with fixed wall-mounted, magnetic wallmounted or DIN-rail design
- · IP40 metal case protection
- Supports -10 to 60 degrees C operating temperature
- Supports ESD 6KV DC Ethernet protection
- · Dual power input design
  - 48V~56V DC wide power input with polarity reverse protect function
  - 3-pin terminal block or DC jack connector

#### Switching

- Hardware-based 10/100Mbps, half/full duplex and 1000Mbps full duplex mode, flow control and auto-negotiation and auto MDI/MDI-X
- Features Store-and-Forward mode with wire-speed filtering and forwarding rates
- IEEE 802.3x flow control for full duplex operation and back pressure for half duplex operation



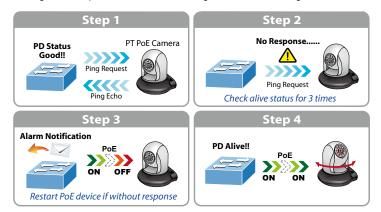
#### Built-in Unique PoE Functions for Powered Devices Management

As it is the managed PoE switch for surveillance, wireless and VoIP networks, the WGS-4215-16P2S features the following special PoE management functions:

- PD alive check
- Scheduled power recycling
- PoE schedule
- PoE usage monitoring

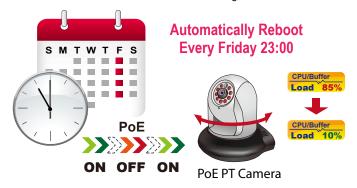
#### Intelligent Powered Device Alive Check

The WGS-4215-16P2S can be configured to monitor connected PD (powered device) status in real time via ping action. Once the PD stops working and responding, the WGS-4215-16P2S will resume the PoE port power and bring the PD back to work. It will greatly enhance the network reliability through the PoE port resetting the PD's power source and reducing administrator management burden.



#### Scheduled Power Recycling

The WGS-4215-16P2S allows each of the connected PoE IP cameras or PoE wireless access points to reboot at a specific time each week. Therefore, it will reduce the chance of IP camera or AP crash resulting from buffer overflow.



#### PoE Schedule for Energy Saving

Under the trend of energy saving worldwide and contributing to environmental protection, the WGS-4215-16P2S can effectively control the power supply besides its capability of giving high watts power. The "PoE schedule" function helps you to enable or disable PoE power feeding for each PoE port during specified time intervals and it is a powerful function to help SMBs or enterprises save power and budget. It also increases security by powering off PDs that should not be in use during non-business hours.

- · 8K MAC address table size
- · 10K jumbo frame
- · Automatic address learning and address aging
- · Supports CSMA/CD protocol

#### Layer 2 Features

- · Supports VLAN
  - IEEE 802.1Q tagged VLAN
  - Provider bridging (VLAN Q-in-Q, IEEE 802.1ad) support
  - Protocol VLAN
  - Voice VLAN
  - Private VLAN (Protected port)
  - Management VLAN
  - GVRP
- · Supports Spanning Tree Protocol
  - STP (Spanning Tree Protocol)
  - RSTP (Rapid Spanning Tree Protocol)
  - MSTP (Multiple Spanning Tree Protocol)
  - STP BPDU Guard, BPDU Filtering and BPDU Forwarding
  - Supports Link Aggregation
  - IEEE 802.3ad Link Aggregation Control Protocol (LACP)
  - Cisco ether-channel (static trunk)
- Provides port mirror (many-to-1)
- · Loop protection to avoid broadcast loops

#### Quality of Service

- Ingress/Egress Rate Limit per port bandwidth control
- · Traffic classification
  - IEEE 802.1p CoS
  - TOS/DSCP/IP precedence of IPv4/IPv6 packets
- Strict priority and Weighted Round Robin (WRR) CoS policies

#### Multicast

- Supports IPv4 IGMP snooping v2, v3
- Supports IPv6 MLD snooping v1, v2
- · IGMP querier mode support
- · IGMP snooping port filtering
- · MLD snooping port filtering

#### Security

- · Storm Control support
  - Broadcast/Unknown unicast/Unknown multicast
- · Authentication
  - IEEE 802.1X port-based network access authentication
  - Built-in RADIUS client to cooperate with the RADIUS servers
  - DHCP Option 82
  - RADIUS/TACACS+ authentication







#### Innovative Wall-mount Installation

The WGS-4215-16P2S is specially designed to be installed in a narrow environment, such as wall enclosure or electric weak box. The compact, flat and wall-mounted design fits easily in any space-limited location. It adopts the user-friendly "Front Access" design, making the installing, cable wiring, LED monitoring and maintenance of the WGS-4215-16P2S placed in an enclosure very convenient for technicians. The WGS-4215-16P2S can be installed by fixed wall mounting, magnetic wall mounting or DIN rail, thereby making its usability more flexible.



All-New Industrial Flat-type Ethernet

#### Environmentally Hardened Design

With IP40, flat but rugged metal housing protection, the WGS-4215-16P2S provides a high level of immunity against electromagnetic interference and heavy electrical surges which are usually found on plant floors or in curb-side traffic control cabinets without air conditioner. Being able to operate under the temperature range from -10 to 60 degrees C, the WGS-4215-16P2S can be placed in almost any difficult environment.



- · Access Control List
  - IPv4/IPv6 IP-based ACL
  - IPv4/IPv6 IP-based ACE
  - MAC-based ACL
  - MAC-based ACE
- · MAC Security
  - Static MAC
  - MAC filtering
- · Port security for source MAC address entries filtering
- · DHCP snooping to filter distrusted DHCP messages
- Dynamic ARP inspection discards ARP packets with invalid MAC address to IP address binding
- · IP source guard prevents IP spoofing attacks
- · DoS attack prevention
- · SSH/SSL

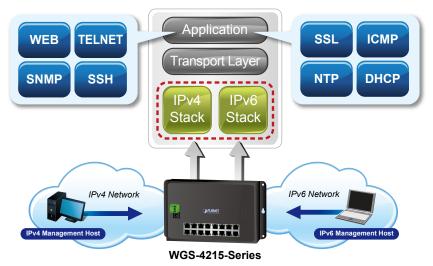
#### Management

- IPv4 and IPv6 dual stack management
- · Switch Management Interface
  - IPv4/IPv6 Web switch management
  - Telnet Command Line Interface
  - SNMP v1, v2c, v3
  - SSH and SSL secure access
- · User privilege levels control
- Built-in Trivial File Transfer Protocol (TFTP) client
- Static and DHCP for IP address assignment
- · System Maintenance
  - Firmware upload/download via HTTP/TFTP
  - Configuration upload/download through HTTP/TFTP
  - Hardware reset button for system reboot or reset to factory default
- · SNTP Network Time Protocol
- · Cable diagnostics
- Link Layer Discovery Protocol (LLDP) Protocol and LLDP-MED
- SNMP trap for interface Link-up and Link-down notification
- · Event message logging to remote Syslog server
- Four RMON groups (history, statistics, alarms and events)
- · PLANET Smart Discovery Utility



#### IPv6/IPv4 Dual Stack Management

Supporting both IPv6 and IPv4 protocols, the WGS-4215-16P2S helps the SMBs to step in the IPv6 era with the lowest investment as its network facilities need not be replaced or overhauled if the IPv6 FTTx edge network is set up.



#### Robust Layer 2 Features

The WGS-4215-16P2S can be programmed for advanced switch management functions such as dynamic port link aggregation, 802.1Q VLAN, **Q-in-Q VLAN, Multiple Spanning Tree Protocol (MSTP)**, Loop and **BPDU Guard, IGMP Snooping**, and **MLD Snooping**. Via the link aggregation, the WGS-4215-16P2S allows the operation of a high-speed trunk to combine with multiple ports such as a 4Gbps fat pipe, and supports fail-over as well. Also, the **Link Layer Discovery Protocol (LLDP)** is the Layer 2 protocol included to help discover basic information about neighboring devices on the local broadcast domain.



#### Efficient Traffic Control

The WGS-4215-16P2S is loaded with robust QoS features and powerful traffic management to enhance services to business-class data, voice, and video solutions. The functionality includes broadcast/multicast/unicast storm control, per port bandwidth control, 802.1p/CoS/IP DSCP QoS priority and remarking. It guarantees the best performance in VoIP and video stream transmission, and empowers the enterprises to take full advantage of the limited network resources.

#### Friendly and Secure Management

For efficient management, the WGS-4215-16P2S is equipped with web, Telnet and SNMP management interfaces. With the built-in web-based management interface, the WGS-4215-16P2S offers an easy-to-use, platform-independent management and configuration facility. By supporting the standard SNMP, the switch can be managed via any standard management software. For text-based management, the switch can be accessed via Telnet. Moreover, the WGS-4215-16P2S offers secure remote management by supporting SSH, SSL and SNMP v3 connections which encrypt the packet content at each session.





#### Advanced Network Security

PLANET WGS-4215-16P2S offers a comprehensive **IPv4/IPv6** Layer 2 to Layer 4 **Access Control List (ACL)** for enforcing security to the edge. Its protection mechanism also comprises **802.1X port-based** user and device authentication, which can be deployed with RADIUS to ensure the port level security and block illegal users. With the **protected port** function, communication between edge ports can be prevented to guarantee user privacy. Furthermore, the WGS-4215-16P2S also provides **DHCP snooping**, **IP source guard and dynamic ARP inspection** functions to prevent IP snooping from attack and discarded ARP packets with invalid MAC address. The network administrators can now construct highly-secure corporate networks with considerably less time and effort than before.

#### Flexibility and Long-distance Extension Solution

The two mini-GBIC slots built in the WGS-4215-16P2S support SFP auto-detection and dual speed as it features **100BASE-FX** and **1000BASE-SX/LX SFP** (Small Form-factor Pluggable) fiber transceivers to uplink to backbone switch and monitoring center in long distance. The distance can be extended from 550 meters to 2 kilometers (multi-mode fiber) and up to 120 kilometers (single-mode fiber or WDM fiber). They are well suited for applications within the enterprise data centers and distributions.

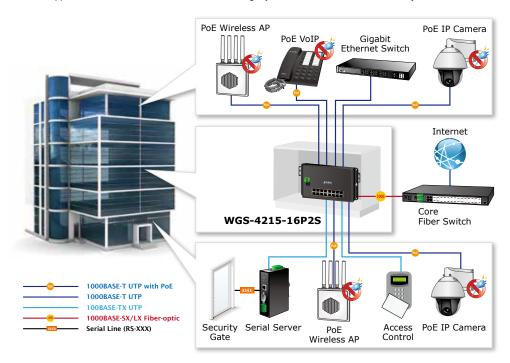
#### Intelligent SFP Diagnosis Mechanism

The WGS-4215-16P2S supports **SFP-DDM** (**Digital Diagnostic Monitor**) function that can easily monitor real-time parameters of the SFP for network administrator, such as optical output power, optical input power, temperature, laser bias current and transceiver supply voltage.

## **Applications**

#### Security Building Automation Switch

Suitable for buildings where security is strictly to be enforced, the WGS-4215-16P2S Industrial Wall-mount Managed Switch offers a comprehensive Layer 2 to Layer 4 Access Control List (ACL). The switch can restrict network access by denying packets based on source and destination IP address, TCP/UDP ports or defined typical network applications. With the WGS-4215-16P2S, a tightly-controlled network can be easily had in no time.





#### Perfect Integration Solution for IP PoE Camera and NVR System

The WGS-4215-16P2S provides 16 10/100/1000Mbps 802.3at PoE ports which can offer sufficient PoE power to 16 PoE IP cameras at the same time. In addition, with the 2 100/1000BASE-X SFP interfaces, the WGS-4215-16P2S can connect to a core fiber switch and send video streams to an NVR and monitoring center. Through the high-performance switch architecture, the WGS-4215-16P2S facilitates the recorded video files from the 8 PoE IP cameras to be saved in the NVR systems.

Furthermore, the NVR systems can be controlled and monitored both in the local LAN and the remote site via Internet. The WGS-4215-16P2S undoubtedly brings an ideal secure surveillance system at a lower total cost.

## **Extending Ethernet Distance** Outdoor IP Camera Outdoor IP Camera Ethernet up to 100 meters Ethernet up to 100 meters Network Video Recorder Gigabit Fiber Switch WGS-4215-16P2S WGS-4215-16P2S Fiber Optic Cable Fiber Optic Cable up to 120km up to 120km 240km -1000BASE-SX/LX Fiber-optic 1000BASE-T UTP 1000BASE-T UTP with PoE



# Specifications

Product   WiGS-4216-16P25			
Copper Profes	Product	WGS-4215-16P2S	
SPP/mini-GBIC Slots			
September   Sept	Copper Ports	16 10/100/1000BASE-T RJ45 auto-MDI/MDI-X ports	
Switch Architecture	SFP/mini-GBIC Slots	· · · · · · · · · · · · · · · · · · ·	
Switch Throughput(@64 bytes   26 78 Mpps @64 bytes	PoE Injector Port	8 ports with 802.3at/af PoE injector function with Port-1 to Po	ort-16
Switch Throughput@64 bytes	Switch Architecture	Store-and-Forward	
MAC Address Table   Six mittes	Switch Fabric	36Gbps/non-blocking	
Flow Control	Switch Throughput@64 bytes	26.78Mpps @64 bytes	
	MAC Address Table	8K entries	
Back pressure for half-duplex	Shared Data Buffer	4.1 megabits	
See: System reboot	Flow Control		
Power Libro	Jumbo Frame	10Kbytes	
PoE Part (Port-1 to Port-16):	Reset Button	•	
PoE Part (Port-1 to Port-16):		•	Power (Green)
Pob   Port   Port   10   Port   16   Port   17 to Port   18   1000 LNK/ACT (Green)   1000 LNK/ACT (Green)   1000 LNK/ACT (Green)   1000 LNK/ACT (Change)   1000			
Removable 3-pin terminal block for power input   -Pin 12/ for Power (Pin 1: V+ /Pin 2: V+ )   -Pin 3 for earth ground   -Pin 12/ for Power (Pin 1: V+ /Pin 2: V+ )   -Pin 3 for earth ground   -Pin 12/ for Power (Pin 1: V+ /Pin 2: V+ )   -Pin 3 for earth ground   -Pin 4: V+ /Pin 2: V+ /Pin 2: V+ /Pin 3 for earth ground   -Pin 4: V+ /Pin 3:	LED	PoE Port (Port-1 to Port-16):	LNK/ACT (Green)
Power Connector  - Pin 112 for Power (Pin 1: V- Pin 2: V-) - Pin 3 for earth ground - DC power jack with 2.1mm central pole  Power Requirements * - As-66V DC, 5.8 k (max.)  Power Consumption/ Dissipation  Max, 253 watts/68 B TU  Dimensions (W x D x H)  245 x 140 x 24.4 mm  Weight  1004g  ESD Protection  - Contact Discharge 6KV DC - Air Discharge 6KV DC - Air Discharge 8KV DC  Enclosure - IP40 metal case - Installation - Fixed wall mount, magnetic wall mount or DIN rail  Power over Ethernet  PoE Standard - Poer Supply Type - End-span - EEE 802.3af Standard - Per port 48V-51V DC (depending on the power supply), max. 15.4 watts - EEE 802.3af Standard - Per port 48V-55V DC (depending on the power supply), max. 36 watts  Power Pin Assignment - 12(+), 36(-) - PoE Power Budget - Away Number of Class 2 PDs - 16 - Max. Number of Class 2 PDs - 16 - Max. Number of Class 4 PDs - 19 - Layer 2 Functions  - TX/RX/Both - Many-to-1 monitor - Many-to-1 monitor - WANN - Private VLAN (Protected port) - GVRP - Management VLAN - Protocol VLAN - Private VLAN (Protocod (RSTP) - EEE 802.3af LACP and static trunk - Supports Tree Protocol (RSTP) - EEE 802.3af LACP and static trunk - Supports Tree Protocol (RSTP) - EEE 802.3af LACP and static trunk - Supports Tree Protocol (RSTP) - EEE 802.3af LACP and static trunk - Supports Tree Protocol (RSTP) - EEE 802.1b Spanning Tree Protocol (RSTP)		100/1000X SFP Ports (Port 17 to Port 18):	, ,
Power Consumption / Dissipation	Power Connector	- Pin 1/2 for Power (Pin 1: V+ / Pin 2: V-) - Pin 3 for earth ground	
Power Consumption/ Dissipation   Max. 253 watts/868 BTU   245 x 140 x 244 mm   245 x 140	Power Requirements *		
Dimensions (W x D x H)	•		
Weight			
ESD Protection  Contact Discharge 6KV DC Air Discharge 8KV DC Enclosure  Installation  Fixed wall mount, magnetic wall mount or DIN rail  Power over Ethernet  PoE Standard  IEEE 802.3af/802.3at Power over Ethernet PSE  PoE Power Supply Type  End-span  IEEE 802.3af Standard  - Per port 48V-51V DC (depending on the power supply), max. 15.4 watts  IEEE 802.3at Standard  - Per port 51V-56V DC (depending on the power supply), max. 36 watts  Power Pin Assignment  1/2(+), 3/6(-)  PoE Power Budget  240 watts (depending on power input)  Max. Number of Class 2 PDs  16  Max. Number of Class 2 PDs  16  Max. Number of Class 4 PDs  9  Layer 2 Functions  TX/RX/Both Many-to-1 monitor  802.10 tagged-based VLAN Up to 256 VLAN groups, out of 4094 VLAN IDs 802.1ad Q-in-Q tunneling (VLAN stacking)  Voice VLAN Private VLAN (Protected port) GVRP Management VLAN  Link Aggregation  IEEE 802.3ad LACP and static trunk Supports 1 groups with 2 SFP ports per trunk  IEEE 802.1D Spanning Tree Protocol (RSTP)			
ESD Protection Air Discharge 8KV DC Enclosure IP40 metal case IP40 metal case Ip40 metal case IP50 wer over Ethernet Poer over Ethernet Poer Standard Poer Standard Poer Power Supply Type IEEE 802.3af 802.3at Power over Ethernet PSE Poer Power Output Poer Output Poer Power Output Poer Power Output Poer Power Output Poer Power Standard Poer Power Budget Poer Power Budget Poer Power Budget Poer Power Budget Poer Poer Standard Poer Power Budget Poer Power Budget Poer Poer Standard Poer Poer Poer Poer Poer Poer Poer Poer	vveignt		
Installation Fixed wall mount, magnetic wall mount or DIN rail  Power over Ethernet  PoE Standard IEEE 802.3af/802.3at Power over Ethernet PSE  PoE Power Supply Type End-span  IEEE 802.3af Standard - Per port 48V-51V DC (depending on the power supply), max. 15.4 watts IEEE 802.3at Standard - Per port 48V-55V DC (depending on the power supply), max. 36 watts  Power Pin Assignment 1/2(+), 3/6(-)  PoE Power Budget 240 watts (depending on power input)  Max. Number of Class 2 PDs 16  Max. Number of Class 3 PDs 16  Max. Number of Class 4 PDs 9  Layer 2 Functions  Port Mirroring TX/RX/Both Many-to-1 monitor  802.1Q tagged-based VLAN Up to 256 VLAN groups, out of 4094 VLAN IDs 802.1ad Q-in-Q tunneling (VLAN stacking)  Voice VLAN Protocol VLAN Supports 1 groups with 2 SFP ports per trunk  IEEE 802.3ad LACP and static trunk Supports 1 groups with 2 SFP ports per trunk  IEEE 802.1b Spanning Tree Protocol (RSTP)  IEEE 802.1b Spanning Tree Protocol (RSTP)		-	
Power over Ethernet		IP40 metal case	
PoE Standard    IEEE 802.3af/802.3at Power over Ethernet PSE		Fixed wall mount, magnetic wall mount or DIN rail	
PoE Power Supply Type  End-span  IEEE 802.3af Standard - Per port 48V-51V DC (depending on the power supply), max. 15.4 watts IEEE 802.3af Standard - Per port 51V-56V DC (depending on the power supply), max. 36 watts  Power Pin Assignment 1/2(+), 3/6(-)  PoE Power Budget 240 watts (depending on power input)  Max. Number of Class 2 PDs 16  Max. Number of Class 3 PDs 16  Max. Number of Class 3 PDs 19  Layer 2 Functions  TX/RX/Both Many-to-1 monitor  VLAN  VLAN  VLAN  VIAN  VIAN			
IEEE 802.3af Standard		IEEE 802.3af/802.3at Power over Ethernet PSE	
PoE Power Output  - Per port 48V-51V DC (depending on the power supply), max. 15.4 watts IEEE 802.3at Standard - Per port 51V-56V DC (depending on the power supply), max. 36 watts  Power Pin Assignment 1/2(+), 3/6(-)  PoE Power Budget 240 watts (depending on power input)  Max. Number of Class 2 PDs 16  Max. Number of Class 3 PDs 16  Max. Number of Class 4 PDs 9  Layer 2 Functions  Port Mirroring  TX/RX/Both Many-to-1 monitor  802.10 tagged-based VLAN Up to 256 VLAN groups, out of 4094 VLAN IDs 802.1ad Q-in-Q tunneling (VLAN stacking)  Voice VLAN Private VLAN (Protected port) GVRP Management VLAN  Link Aggregation  IEEE 802.3ad LACP and static trunk Supports 1 groups with 2 SFP ports per trunk  IEEE 802.1b Spanning Tree Protocol (RSTP) IEEE 802.1w Rapid Spanning Tree Protocol (RSTP)	PoE Power Supply Type	End-span	
PoE Power Budget 240 watts (depending on power input)  Max. Number of Class 2 PDs 16  Max. Number of Class 3 PDs 16  Max. Number of Class 4 PDs 9  Layer 2 Functions  Port Mirroring TX/RX/Both Many-to-1 monitor  802.1Q tagged-based VLAN Up to 256 VLAN groups, out of 4094 VLAN IDs 802.1ad Q-in-Q tunneling (VLAN stacking)  VIAN Protocol VLAN Protocol VLAN Private VLAN (Protected port) GVRP Management VLAN  Link Aggregation IEEE 802.3ad LACP and static trunk Supports 1 groups with 2 SFP ports per trunk  IEEE 802.1b Spanning Tree Protocol (STP) IEEE 802.1w Rapid Spanning Tree Protocol (RSTP)	PoE Power Output	- Per port 48V~51V DC (depending on the power supply), max. 15.4 watts IEEE 802.3at Standard	
Max. Number of Class 2 PDs 16  Max. Number of Class 3 PDs 16  Max. Number of Class 4 PDs 9  Layer 2 Functions  Port Mirroring TX/RX/Both Many-to-1 monitor  802.1Q tagged-based VLAN Up to 256 VLAN groups, out of 4094 VLAN IDs 802.1ad Q-in-Q tunneling (VLAN stacking)  Voice VLAN Protocol VLAN Private VLAN (Protected port) GVRP Management VLAN  Link Aggregation IEEE 802.3ad LACP and static trunk Supports 1 groups with 2 SFP ports per trunk  IEEE 802.1D Spanning Tree Protocol (RSTP) IEEE 802.1w Rapid Spanning Tree Protocol (RSTP)	Power Pin Assignment	1/2(+), 3/6(-)	
Max. Number of Class 2 PDs 16  Max. Number of Class 3 PDs 16  Max. Number of Class 4 PDs 9  Layer 2 Functions  Port Mirroring TX/RX/Both Many-to-1 monitor  802.1Q tagged-based VLAN Up to 256 VLAN groups, out of 4094 VLAN IDs 802.1ad Q-in-Q tunneling (VLAN stacking) Voice VLAN Protocol VLAN Private VLAN (Protected port) GVRP Management VLAN  Link Aggregation IEEE 802.3ad LACP and static trunk Supports 1 groups with 2 SFP ports per trunk  IEEE 802.1D Spanning Tree Protocol (RSTP) IEEE 802.1w Rapid Spanning Tree Protocol (RSTP)	_		
Max. Number of Class 3 PDs 9  Layer 2 Functions  Port Mirroring TX/RX/Both Many-to-1 monitor  802.1Q tagged-based VLAN Up to 256 VLAN groups, out of 4094 VLAN IDs 802.1ad Q-in-Q tunneling (VLAN stacking)  VLAN Protocol VLAN Protocol VLAN Private VLAN (Protected port) GVRP Management VLAN  Link Aggregation IEEE 802.3ad LACP and static trunk Supports 1 groups with 2 SFP ports per trunk  IEEE 802.1D Spanning Tree Protocol (STP)  IEEE 802.1w Rapid Spanning Tree Protocol (RSTP)	_		
Layer 2 Functions  Port Mirroring  TX/RX/Both Many-to-1 monitor  802.1Q tagged-based VLAN Up to 256 VLAN groups, out of 4094 VLAN IDs 802.1ad Q-in-Q tunneling (VLAN stacking) Voice VLAN Protocol VLAN Private VLAN (Protected port) GVRP Management VLAN  Link Aggregation  IEEE 802.3ad LACP and static trunk Supports 1 groups with 2 SFP ports per trunk  IEEE 802.1D Spanning Tree Protocol  Spanning Tree Protocol  TX/RX/Both Many-to-1 monitor  802.1Q tagged-based VLAN Up to 256 VLAN IDs 802.1ad Q-in-Q tunneling (VLAN IDs 802.1ad Q-in-Q tunnel			
Port Mirroring  TX/RX/Both Many-to-1 monitor  802.1Q tagged-based VLAN Up to 256 VLAN groups, out of 4094 VLAN IDs 802.1ad Q-in-Q tunneling (VLAN stacking) Voice VLAN Protocol VLAN Protocol VLAN Private VLAN (Protected port) GVRP Management VLAN  Link Aggregation  IEEE 802.3ad LACP and static trunk Supports 1 groups with 2 SFP ports per trunk  IEEE 802.1D Spanning Tree Protocol (STP) IEEE 802.1w Rapid Spanning Tree Protocol (RSTP)	Max. Number of Class 4 PDs		
Port Mirroring  TX/RX/Both Many-to-1 monitor  802.1Q tagged-based VLAN Up to 256 VLAN groups, out of 4094 VLAN IDs 802.1ad Q-in-Q tunneling (VLAN stacking) Voice VLAN Protocol VLAN Protocol VLAN Private VLAN (Protected port) GVRP Management VLAN  Link Aggregation  IEEE 802.3ad LACP and static trunk Supports 1 groups with 2 SFP ports per trunk  IEEE 802.1D Spanning Tree Protocol (STP) IEEE 802.1w Rapid Spanning Tree Protocol (RSTP)	Layer 2 Functions		
VLAN  Up to 256 VLAN groups, out of 4094 VLAN IDs 802.1ad Q-in-Q tunneling (VLAN stacking)  Voice VLAN Protocol VLAN Private VLAN (Protected port) GVRP Management VLAN  Link Aggregation  IEEE 802.3ad LACP and static trunk Supports 1 groups with 2 SFP ports per trunk  IEEE 802.1D Spanning Tree Protocol (STP) IEEE 802.1w Rapid Spanning Tree Protocol (RSTP)	Port Mirroring		
Supports 1 groups with 2 SFP ports per trunk  IEEE 802.1D Spanning Tree Protocol (STP)  IEEE 802.1w Rapid Spanning Tree Protocol (RSTP)	VLAN	802.1Q tagged-based VLAN Up to 256 VLAN groups, out of 4094 VLAN IDs 802.1ad Q-in-Q tunneling (VLAN stacking) Voice VLAN Protocol VLAN Private VLAN (Protected port) GVRP	
Spanning Tree Protocol (RSTP)	Link Aggregation		
STP BPDU guard, BPDU filtering and BPDU forwarding	Spanning Tree Protocol	IEEE 802.1w Rapid Spanning Tree Protocol (RSTP) IEEE 802.1s Multiple Spanning Tree Protocol (MSTP)	



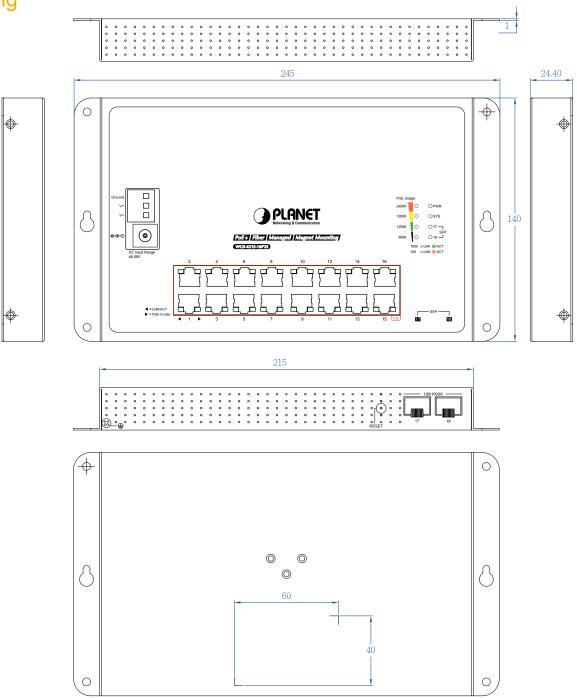
IGMP Snooping	IPv4 IGMP (v2/v3) snooping IGMP querier Up to 256 multicast groups	
Access Control List	IPv4/IPv6 IP-based ACL/MAC-based ACL IPv4/IPv6 IP-based ACE/MAC-based ACE	
QoS	8 mapping IDs to 8 level priority queues - Port Number - 802.1p priority - DSCP/IP precedence of IPv4/IPv6 packets Traffic classification based, strict priority and WRR Ingress/Egress Rate Limit per port bandwidth control	
Security	IEEE 802.1X port-based authentication Built-in RADIUS client to cooperate with RADIUS server RADIUS/TACACS+ authentication IP-MAC port binding MAC filtering Static MAC address DHCP snooping and DHCP Option82 STP BPDU guard, BPDU filtering and BPDU forwarding DoS attack prevention ARP inspection IP source guard Storm control support Broadcast/Unknown unicast/Unknown multicast	
Management Functions		
Basic Management Interfaces	Web browser Telnet SNMP v1, v2c	
Secure Management Interfaces	SSH, SSL, SNMP v3	
System Management	Firmware upgrade by HTTP/TFTP protocol through Ethernet Configuration upload/download through HTTP/TFTP Remote/Local Syslog System log LLDP protocol SNTP PLANET Smart Discovery Utility	network
SNMP MIBs	RFC 1213 MIB-II RFC 1215 Generic Traps RFC 1493 Bridge MIB RFC 2674 Bridge MIB Extensions RFC 2737 Entity MIB (version 2) RFC 2819 RMON (1, 2, 3, 9) RFC 2863 Interface Group MIB RFC 3635 Ethernet-like MIB	
Standards Conformance		
Regulatory Compliance	FCC Part 15 Class A, CE	
Stability Testing	IEC 60068-2-32 (free fall) IEC 60068-2-27 (shock) IEC 60068-2-6 (vibration)	
Standards Compliance	IEEE 802.3 10BASE-T IEEE 802.3u 100BASE-TX/100BASE-FX IEEE 802.3z Gigabit SX/LX IEEE 802.3ab Gigabit 1000BASE-T IEEE 802.3ax Flow Control and Back Pressure IEEE 802.3ad Port Trunk with LACP IEEE 802.1D Spanning Tree Protocol IEEE 802.1w Rapid Spanning Tree Protocol IEEE 802.1s Multiple Spanning Tree Protocol IEEE 802.1p Class of Service IEEE 802.1Q VLAN Tagging IEEE 802.1x Port Authentication Network Control IEEE 802.1ab LLDP	IEEE 802.3af Power over Ethernet IEEE 802.3at Power over Ethernet Plus RFC 768 UDP RFC 793 TFTP RFC 791 IP RFC 792 ICMP RFC 2068 HTTP RFC 1112 IGMP v1 RFC 2236 IGMP v2 RFC 3376 IGMP v3 RFC 2710 MLD v1 RFC 3810 MLD v2



Environment	
Operating	Temperature: -10 ~ 60 degrees C Relative Humidity: 5 ~ 95% (non-condensing)
Storage	Temperature: -40 ~ 85 degrees C Relative Humidity: 5 ~ 95% (non-condensing)
Accessories	
Storage Temperature	■ Quick Installation Guide x 1 ■ 3-pin Terminal Block Connector x 1 ■ Wall-mounted Kit x 1 ■ DIN-rail Kit x 1 ■ Magnet Kit x 1 ■ RJ45 Dust Cap x 16 ■ SFP Dust Cap x 2

#### \*Remark: The two power input interfaces don't support power redundant function

# **Drawing**





# **Ordering Information**

WGS-4215-16P2S Industrial 16-Port 10/100/1000T 802.3at PoE + 2-Port 100/1000X SFP Wall-mounted Managed Switch (-10~60 degrees C)

# **Related Products**

WGS-4215-8P2S	Industrial 8-Port 10/100/1000T 802.3at + 2-Port 100/1000X SFP Wall-mounted Managed Switch (-40~75 degrees C)
WGS-4215-8T2S	Industrial 8-Port 10/100/1000T + 2-Port 100/1000X SFP Wall-mounted Managed Switch (-40~75 degrees C)
WGS-4215-8T	Industrial 8-Port 10/100/1000T Wall-mounted Managed Switch (-40~75 degrees C)
WGS-804HPT	Industrial 8-Port 10/100/1000T Wall-mounted Managed Switch with 4-Port PoE+ (-40~75 degrees C)
WGS-5225-8P2SV	Industrial L2+ 8-Port 10/100/1000T 802.3at PoE + 2-Port 100/1000X SFP Wall-mount Managed Switch with LCD touch screen (-20~70 degrees C)
WGS-5225-8P2S	Industrial L2+ 8-Port 10/100/1000T 802.3at PoE + 2-Port 100/1000X SFP Wall-mount Managed Switch (-40~75 degrees C)
WGS-804HP	Industrial 8-Port 10/100/1000T Wall-mounted Gigabit Ethernet Switch with 4-Port PoE+ (-10~60 degrees C)
WGS-803	Industrial 8-Port 10/100/1000T Wall-mounted Gigabit Ethernet Switch (-10~60 degrees C)

Tel: 886-2-2219-9518 Email: sales@planet.com.tw Fax: 886-2-2219-9528 www.planet.com.tw

