


# Industrial L2+ 20-Port 10/100/1000T + 4-Port TP/SFP Combo Managed Ethernet Switch (-40~75 degrees C)



PLANET IGSW-24040T, a new industrial Layer 2+ managed Gigabit Switch, features 24 10/100/1000Mbps ports and 4 shared SFP ports, and supports static Layer 3 routing in a 1U case. With a total switch fabric of 48Gbps, the IGSW-24040T can handle large amounts of data in a secure topology linking to an industrial backbone or high capacity servers. The IGSW-24040T is capable of providing non-blocking switch fabric and wirespeed throughput in the temperature range from -40 to 75 degrees C without any packet loss and CRC error. It greatly simplifies the tasks of upgrading the industrial LAN for catering to increasing bandwidth demands. Furthermore, it adopts user-friendly "Front Access" design for easy wiring and maintenance of the IGSW-24040T when placed in the cabinet.



### AC and DC Redundant Power to Ensure Continuous Operation

The IGSW-24040T possesses a 100~240V AC power supply and dual 36~60V DC power supply utilized as redundant power supply to ensure its continuous operation. Its redundant power system is specifically designed to handle the demands of high-tech facilities requiring the highest power integrity. Furthermore, with the 36~60V DC power supply implemented, the IGSW-24040T can be applied as the telecom level device and placed in almost any difficult environment.

## **Physical Port**

- 24-port 10/100/1000BASE-T RJ45 copper
- 4 100/1000BASE-X mini-GBIC/SFP slots, shared with Port-21 to Port-24 compatible with 100BASE-FX SFP
- RJ45 to RS232 DB9 console interface for basic management and setup

#### Hardware Conformance

- One 100 to 240V AC or dual 36 to 60V DC power input, redundant power with polarity reverse protection function
  - Active-active redundant power failure protection
  - Backup of catastrophic power failure on one supply
  - Fault tolerance and resilience
- · 19-inch rack-mountable design
- · IP30 metal case
- Supports EFT protection for 6000V DC power and 6000V DC Ethernet ESD protection
- -40 to 75 degrees C operating temperature for DC power input
- -10 to 60 degrees C operating temperature for AC power input

# Digital Input & Digital Output

- · 2 Digital Input (DI)
- 2 Digital Output (DO)
- · Integrates sensors into auto alarm system
- Transfers alarm to IP network via email and SNMP trap

# Layer 3 IP Routing Features

• Supports maximum 32 static routes and route summarization

## Layer 2 Features

- Prevents packet loss with back pressure (half-duplex) and IEEE 802.3x pause frame flow control (full-duplex)
- High performance of Store-and-Forward architecture, and runt/CRC filtering eliminates erroneous packets to optimize the network bandwidth
- · Storm control support
  - Broadcast/Multicast/Unknown unicast
- Supports VLAN
  - IEEE 802.1Q tagged VLAN
  - Up to 255 VLANs groups, out of 4095 VLAN IDs
  - Provides Bridging (VLAN Q-in-Q) support (IEEE 802.1ad)
  - Private VLAN Edge (PVE)



#### Digital Input and Digital Output for External Alarm

The IGSW-24040T helps the network administrators efficiently manage the unexpected network situations by providing Digital Input and Digital Output for external alarm device on the front panel. The Digital Input can be used to detect and log the status of the external devices such as door intrusion detector. The Digital Output could be used to send alarm whenever the IGSW-24040T has port link-down or power failure.

#### Digital Input

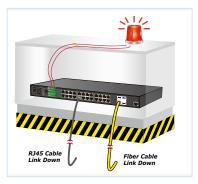






#### **Digital Output**





#### Effective Alarm Alert for Better Protection

The IGSW-24040T supports a Fault Alarm feature which can alert the users when there is something wrong with the switches. With this ideal feature, the users would not have to waste time to find where the problem is. It will help to save time and human resource.

#### **Fault Alarm Feature**



- Protocol-based VLAN
- MAC-based VLAN
- IP subnet-based VLAN
- Voice VLAN
- · Supports Spanning Tree Protocol
  - IEEE 802.1D Spanning Tree Protocol (STP)
  - IEEE 802.1w Rapid Spanning Tree Protocol (RSTP)
  - IEEE 802.1s Multiple Spanning Tree Protocol (MSTP), spanning tree by VLAN
  - BPDU Guard
- · Supports Link Aggregation
  - 802.3ad Link Aggregation Control Protocol (LACP)
  - Cisco ether-channel (static trunk)
  - Maximum 12 trunk groups, with 8 ports for each trunk
  - Up to 16Gbps bandwidth (full duplex mode)
- · Provides port mirror (many-to-1)
- Port mirroring monitors the incoming or outgoing traffic on a particular port
- · Loop protection to avoid broadcast loops
- · Supports E.R.P.S. (Ethernet Ring Protection Switching)
- IEEE 1588 and Synchronous Ethernet network timing (Port1~12)

#### **Quality of Service**

- · Ingress shaper and egress rate limit per port bandwidth control
- · 8 priority queues on all switch ports
- · Traffic classification
  - IEEE 802.1p CoS
  - ToS/DSCP/IP precedence of IPv4/IPv6 packets
  - IP TCP/UDP port number
  - Typical network application
- · Strict priority and Weighted Round Robin (WRR) CoS policies
- · Traffic-policing policies on the switch port
- · DSCP remarking

## Multicast

- Supports IGMP snooping v1, v2 and v3
- Supports MLD snooping v1 and v2
- · Querier mode support
- · IGMP snooping port filtering
- · MLD snooping port filtering
- MVR (Multicast VLAN Registration)

#### Security

- · Authentication
  - IEEE 802.1x port-based/MAC-based network access authentication



#### IPv6/IPv4 Dual Stack

Supporting both IPv6 and IPv4 protocols, the IGSW-24040T helps data centers, campuses, telecoms, and more to experience the IPv6 era with the lowest investment as its network facilities need not be replaced or overhauled if the IPv6 FTTx edge network is set up.

#### Layer 3 IPv4 and IPv6 VLAN Routing for Secure and Flexible Management

The IGSW-24040T offers IPv4/IPv6 VLAN routing feature which allows to crossover different VLANs and different IP addresses for the purpose of having a highly-secured, flexible management and simpler networking application.

#### **Robust Layer 2 Features**

The IGSW-24040T can be programmed for advanced switch management functions such as dynamic port link aggregation, Q-in-Q VLAN, private VLAN, Multiple Spanning Tree Protocol (MSTP), Layer 2 to Layer 4 QoS, bandwidth control and IGMP/MLD Snooping. Via the link aggregation of supporting ports, the IGSW-24040T allows the operation of a high-speed trunk to combine with multiple fiber ports and supports fail-over as well.



#### **Powerful Security**

The IGSW-24040T offers a comprehensive layer 2 to layer 4 Access Control List (ACL) for enforcing security to the edge. It can be used to restrict network access by denying packets based on source and destination IP address, TCP/UDP ports or defined typical network applications. Its protection mechanism also comprises 802.1X Portbased and MAC-based user, and device authentication. With the private VLAN function, communication between edge ports can be prevented to ensure user privacy. The IGSW-24040T also provides DHCP Snooping, IP Source Guard and Dynamic ARP Inspection functions to prevent IP snooping from attack and discard ARP packets with invalid MAC address. The network administrators can now construct highly-secure corporate networks with considerably less time and effort than before.

#### **Excellent Traffic Control**

The IGSW-24040T is loaded with powerful traffic management and QoS features to enhance connection services by telecoms and ISPs. The QoS features include wirespeed Layer 4 traffic classifiers and bandwidth limit that are particularly useful for multitenant units, multi-business units, Telco and network service providers' applications. It also empowers the industrial environment to take full advantage of the limited network resources and guarantees the best performance in VoIP and video conferencing transmission

- IEEE 802.1x authentication with guest VLAN
- Built-in RADIUS client to cooperate with the RADIUS servers
- RADIUS/TACACS+ users access authentication
- · Access Control List
  - IP-based Access Control List (ACL)
  - MAC-based Access Control List (ACL)
- · Source MAC/IP address binding
- · DHCP Snooping to filter distrusted DHCP messages
- Dynamic ARP Inspection discards ARP packets with invalid MAC address to IP address binding
- · IP Source Guard prevents IP spoofing attacks
- IP address access management to prevent unauthorized intruder

# Management

- IPv4 and IPv6 dual stack management
- · Switch Management Interfaces
  - Console/Telnet command line interface
  - Web switch management
  - SNMP v1, v2c, and v3 switch management
  - SSH/SSL secure access
- IPv6 address/NTP management
- · Built-in Trivial File Transfer Protocol (TFTP) client
- · BOOTP and DHCP for IP address assignment
- · System Maintenance
  - Firmware upload/download via HTTP/TFTP
  - Reset button for system reboot or reset to factory default
  - Dual images
- DHCP relay and option 82
- · User privilege levels control
- NTP (Network Time Protocol)
- · Link Layer Discovery Protocol (LLDP) and LLDP-MED
- Network diagnostic
- SFP-DDM (Digital Diagnostic Monitor)
- Cable diagnostic technology provides the mechanism to detect and report potential cabling issues
- ICMPv6/ICMPv4 remote ping
- · SMTP/Syslog remote alarm
- · Four RMON groups (history, statistics, alarms and events)
- SNMP trap for interface link up and link down notification
- System Log
- · PLANET Smart Discovery Utility for deployment management



#### **Efficient and Secure Management**

With built-in Web-based management interface, the IGSW-24040T L2+ Managed Switch offers an easy-to-use, platform-independent management and configuration facility which includes Console, Web and SNMP management interfaces. The SNMP can be managed via any management software based on the standard of SNMP Protocol. For reducing product learning time, it offers Cisco-like command via Telnet or console port and customer does not need to learn new console command. Moreover, it also offers secure remote management by supporting SSH, SSL and SNMP v3 connections which encrypt the packet content at each session.




#### Flexibility and Extension Solution

The four mini-GBIC slots built in the IGSW-24040T support dual speed as it features 100BASE-FX and 1000BASE-SX/LX SFP (Small Form-factor Pluggable) fiber-optic modules. Now the administrator can flexibly choose the suitable SFP transceiver according to not only the transmission distance, but also the transmission speed required. The distance can be extended from 550 meters to 2km (multi-mode fiber) or up to 10/20/30/40/50/70/120 kilometers (single-mode fiber or WDM fiber). They are well suited for applications within the industrial data centers and distributions.

# Intelligent SFP Diagnosis Mechanism

The IGSW-24040T supports SFP-DDM (Digital Diagnostic Monitor) function that greatly helps network administrator to easily monitor real-time parameters of the SFP, such as optical output power, optical input power, temperature, laser bias current, and transceiver supply voltage.

# Digital Diagnostic Monitor (DDM)

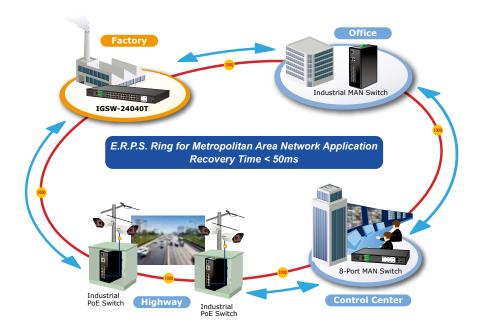




# **Applications**

## Redundant Ring, Fast Recovery for Critical Network Applications

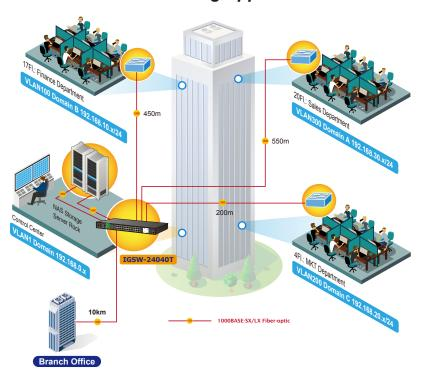
The IGSW-24040T supports redundant ring technology and features strong, rapid self-recovery capability to prevent interruptions and external intrusions. It incorporates advanced ITU-T G.8032 ERPS (Ethernet Ring Protection Switching) technology, Spanning Tree Protocol (802.1s MSTP), and redundant power input system into customer's industrial automation network to enhance system reliability and uptime in harsh factory environments. In a certain, simple Ring network, the recovery time of data link can be as fast as 20ms.



# Layer 3 VLAN Routing Application

With the built-in, robust Layer 3 routing protocols, the IGSW-24040T ensures reliable routing between VLANs and network segments. The routing protocols can be applied by VLAN interface with up to 32 routing entries. The IGSW-24040T, certainly an ideal solution for industries, offers greater security, control and bandwidth conservation, and high-speed uplink.

# **VLAN Routing Applications**





# Specifications

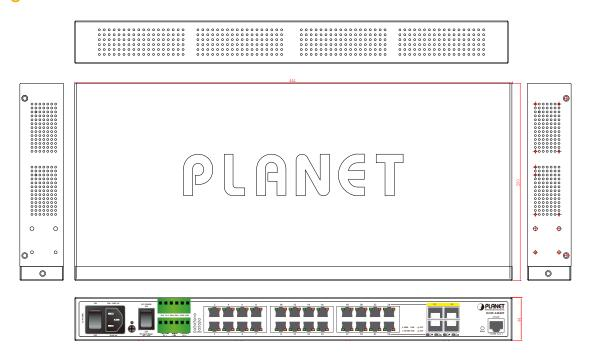
Hardware Vaccinations	Model	IGSW-24040T						
\$	Hardware Specifications							
SPPImini-GBIC Slots	Hardware Version	3						
Compatible with 100BASE_FX SEP transceiver	Copper Ports	24 10/100/1000BASE-T RJ45 auto-MDI/MDI-X ports						
Store and Forward	SFP/mini-GBIC Slots							
Switch Eabric	Console	1 x RS232-to-RJ45 serial port (115200, 8, N, 1)						
	Switch Architecture	Store-and-Forward						
Address Table  8K entries, automatic source address learning and aging  Shared Data Buffer  4M bits  Flow Control  EEEE 802.3x pause frame for full-duplex Back pressure for half-duplex  9K bytes  Reset Button  \$ 5 sec: System reboot \$ 5 sec: Factory default  Dimensions (W x D x H)  440 x 200 x 44 5 mm, TU height  Weight  \$ 5 yetan:  AC (Green), DC1 (Green), DC2 (Green), Fault (Red) Ring (Green), R. D. (Green), DC2 (Green),	Switch Fabric	48Gbps/non-blocking						
Shared Data Buffer	Throughput	35.71Mpps@64Bytes						
	Address Table							
Back pressure for half-duplex  Jumbo Frame  9K byles  Reset Button  5 sec: System reboot  5 sec: System reboot  2788g  Reset Button  Creen, Dot (Green), Dot (Green), Dot (Green), Fault (Red) Ring (Green), Dot (Green), Fault (Red) Ring (Green) Ring (Green) Ring (Green), Rot (Red) Ring (Green) Ring (Green	Shared Data Buffer	4M bits						
S	Flow Control	Back pressure for half-duplex						
Sec. Factory default	Jumbo Frame	9K bytes						
System: AC (Green), DC1 (Green), Fault (Red)   Ring (Green), DC2 (Green), Fault (Red)   Ring (Green), DC1 (Green), DC1 (Green), Fault (Red)   Ring (Green), DC1 (Green), DC1 (Red)   Ring (Green), DC1 (Green), DC1 (Red)   Ring (Green), DC1 (Green)   Ring (Green), DC1 (Red)   Ring (Green), RC1 (Green)   Ring (Green), RC1 (Gree	Reset Button							
System: AC (Green), DC1 (Green), Fault (Red)   Ring (Green), R.D. (Green), EDC2 (Green), Fault (Red)   Ring (Green), R.D. (Green), DI/DO (Red)   10/100/1000T R.J4S Interfaces (Port 1 to Port 24):   1000Mbps LNK/ACT (Green)   10/100Mbps LNK/ACT (Green)   10/100Mbps LNK/ACT (Green)   10/100Mbps LNK/ACT (Green)   1000Mbps LNK/ACT (Green) LTCCOLD   1000Mbps LNK/ACT	Dimensions (W x D x H)	440 x 200 x 44.5 mm, 1U height						
AC (Green), DC1 (Green), DC2 (Green), Fault (Red)   Ring (Green), R.O. (Green), DD0 (Red)   10/100/1000T R.J45 Interfaces (Port 1 to Port 24):   1000Mbps L.NK/ACT (Green)   10/100Mbps L.NK/ACT (Green)   10/100Mbps L.NK/ACT (Green)   1000Mbps L.NK/ACT (	Weight	2788g						
Power Requirements – AC Power Requirements – DC  DC 36-60V, 0.7A  2 Digital Input (DI): Level 0: -242.1V Level 1: 2.124V Max. input current: 10mA 2 Digital Output (DO): Open collector to 24VDC, 100mA  EFT Protection  6KV DC ESD Protection 6KV DC Layer 2 Management Functions  Port disable/enable Auto-negotiation 10/100/1000Mbps full and half duplex mode selection Flow control disable/enable Auto-negotiation 10/100/1000Mbps full and half duplex mode selection Flow control disable/enable Port Status  Display each port's speed duplex mode, link status, flow control status, auto-negotiation status, trunk status  Port Mirroring  TX/RX/Both Many-to-1 monitor  802.1Q tagged based VLAN Q-in-Q tunneling Private VLAN Edge (PVE) MAC-based VLAN Voice VLAN IP Subnet-based VLAN Voice VLAN IP Subnet-based VLAN Voice VLAN IP Subnet-based VLAN groups, out of 4095 VLAN IDs  Link Aggregation  IEEE 802.3ad LACP/static trunk 12 groups with 8 port per trunk IEEE 802.1b Spanning Tree Protocol (RSTP) IEEE 802.1b Spanning Tree Protocol (RSTP)	LED	AC (Green), DC1 (Green), DC2 (Green), Fault (Red) Ring (Green), R.O. (Green), DI/DO (Red)  10/100/1000T RJ45 Interfaces (Port 1 to Port 24): 1000Mbps LNK/ACT (Green) 10/100Mbps LNK/ACT (Orange) 100/1000Mbps SFP Combo Interfaces (Port 21 to Port 24): 1000Mbps LNK/ACT (Green)						
Power Requirements – DC  DC 36~60V, 0.7A  2 Digital Input (DI): Level 0: -24-2.1V Level 1: 21-24V Max. input current: 10mA 2 Digital Output (DO): Open collector to 24VDC, 100mA  EFT Protection 6KV DC  ESD Protection 6KV DC  Layer 2 Management Functions  Port disable/enable Auto-negotiation 10/100/1000Mbps full and half duplex mode selection Flow control disable/enable Auto-negotiation 10/100/1000Mbps full and half duplex mode selection Flow control disable/enable  Port Status  Display each port's speed duplex mode, link status, flow control status, auto-negotiation status, trunk status  Port Mirroring  TX/RX/Both Many-to-1 monitor  802.1Q tagged based VLAN Q-in-Q tunneling Private VLAN Edge (PVE) MAC-based VLAN Voice VLAN IP Subnet-based VLAN IDs  Link Aggregation  IEEE 802.3ad LACP/static trunk 12 groups with 8 port per trunk IEEE 802.1v Rapid Spanning Tree Protocol (RSTP) IEEE 802.1v Rapid Spanning Tree Protocol (RSTP)	Power Consumption							
2 Digital Input (DI): Level 0: -24-2-1V Level 1: 21-24V Max. input current: 10mA 2 Digital Output (DO): Open collector to 24VDC, 100mA  EFT Protection 6KV DC  ESD Protection 6KV DC  Layer 2 Management Functions  Port Configuration Port disable/enable Auto-negotiation 10/100/1000Mbps full and half duplex mode selection Flow control disable/enable Display each port's speed duplex mode, link status, flow control status, auto-negotiation status, trunk status  Port Mirroring TX/RX/Both Many-to-1 monitor  802.1Q tagged based VLAN Q-in-Q tunneling Private VLAN Edge (PVE) MAC-based VLAN Voice VLAN Protocol-based VLAN Voice VLAN IP Subnet-based VLAN Novice VLAN Work ULAN registration) Up to 255 VLAN groups, out of 4095 VLAN IDs  Link Aggregation  EEEE 802.3ad LACP/static trunk 12 groups with 8 port per trunk  IEEE 802.1b Spanning Tree Protocol (RSTP) IEEE 802.1b Spanning Tree Protocol (RSTP)	Power Requirements – AC	AC 100~240V, 50/60Hz 0.5A						
Level 0 : -24-2.1V Level 1 : 2.1-24V Max input current: 10mA 2 Digital Output (DO): Open collector to 24VDC, 100mA  EFT Protection	Power Requirements – DC							
ESD Protection  Layer 2 Management Functions  Port disable/enable Auto-negotiation 10/100/1000Mbps full and half duplex mode selection Flow control disable/enable  Display each port's speed duplex mode, link status, flow control status, auto-negotiation status, trunk status  Port Mirroring  TX/RX/Both Many-to-1 monitor  802.1Q tagged based VLAN Q-in-Q tunneling Private VLAN Edge (PVE) MAC-based VLAN Voice VLAN IP Subnet-based VLAN Voice VLAN IP Subnet-based VLAN registration) Up to 255 VLAN groups, out of 4095 VLAN IDs  Link Aggregation  IEEE 802.3d LACP/static trunk 12 groups with 8 port per trunk  IEEE 802.1D Spanning Tree Protocol (RSTP) IEEE 802.1D Rapid Spanning Tree Protocol (RSTP) IEEE 802.1D Rapid Spanning Tree Protocol (RSTP)	DI/DO	Level 0: -24~2.1V  Level 1: 2.1~24V  Max. input current: 10mA						
Layer 2 Management Functions  Port disable/enable Auto-negotiation 10/100/1000Mbps full and half duplex mode selection Flow control disable/enable  Port Status  Display each port's speed duplex mode, link status, flow control status, auto-negotiation status, trunk status  Port Mirroring  TX/RX/Both Many-to-1 monitor  802.1Q tagged based VLAN Q-in-Q tunneling Private VLAN Edge (PVE) MAC-based VLAN Voice VLAN IP Subnet-based VLAN Voice VLAN IP Subnet-based VLAN WYR (Multicast VLAN registration) Up to 255 VLAN groups, out of 4095 VLAN IDs  Link Aggregation  IEEE 802.3ad LACP/static trunk 12 groups with 8 port per trunk  IEEE 802.1D Spanning Tree Protocol (RSTP) IEEE 802.1b Spanning Tree Protocol (RSTP)	EFT Protection	6KV DC						
Port disable/enable Auto-negotiation 10/100/1000Mbps full and half duplex mode selection Flow control disable/enable  Port Status  Display each port's speed duplex mode, link status, flow control status, auto-negotiation status, trunk status  Port Mirroring  TX/RX/Both Many-to-1 monitor  802.1Q tagged based VLAN Q-in-Q tunnelling Private VLAN Edge (PVE) MAC-based VLAN Protocol-based VLAN Voice VLAN IP Subnet-based VLAN Voice VLAN IP Subnet-based VLAN WYR (Multicast VLAN registration) Up to 255 VLAN groups, out of 4095 VLAN IDs  Link Aggregation  IEEE 802.3ad LACP/static trunk 12 groups with 8 port per trunk  IEEE 802.1D Spanning Tree Protocol (RSTP) IEEE 802.1w Rapid Spanning Tree Protocol (RSTP)	ESD Protection	6KV DC						
Port Configuration Auto-negotiation 10/100/1000Mbps full and half duplex mode selection Flow control disable/enable  Port Status Display each port's speed duplex mode, link status, flow control status, auto-negotiation status, trunk status  Port Mirroring TX/RX/Both Many-to-1 monitor  802.1Q tagged based VLAN Q-in-Q tunneling Private VLAN Edge (PVE) MAC-based VLAN Protocol-based VLAN Voice VLAN IP Subnet-based VLAN NYO (Multicast VLAN registration) Up to 255 VLAN groups, out of 4095 VLAN IDs  Link Aggregation  IEEE 802.3ad LACP/static trunk 12 groups with 8 port per trunk  IEEE 802.1D Spanning Tree Protocol (RSTP)  Spanning Tree Protocol IEEE 802.1w Rapid Spanning Tree Protocol (RSTP)	Layer 2 Management Functions							
auto-negotiation status, trunk status  TX/RX/Both Many-to-1 monitor  802.1Q tagged based VLAN Q-in-Q tunneling Private VLAN Edge (PVE) MAC-based VLAN Protocol-based VLAN Voice VLAN IP Subnet-based VLAN MVR (Multicast VLAN registration) Up to 255 VLAN groups, out of 4095 VLAN IDs  Link Aggregation  IEEE 802.3ad LACP/static trunk 12 groups with 8 port per trunk  IEEE 802.1D Spanning Tree Protocol (STP) IEEE 802.1w Rapid Spanning Tree Protocol (RSTP)	Port Configuration	Auto-negotiation 10/100/1000Mbps full and half duplex mode selection						
Many-to-1 monitor  802.1Q tagged based VLAN Q-in-Q tunneling Private VLAN Edge (PVE) MAC-based VLAN Voice VLAN Protocol-based VLAN Voice VLAN IP Subnet-based VLAN MVR (Multicast VLAN registration) Up to 255 VLAN groups, out of 4095 VLAN IDs  Link Aggregation  IEEE 802.3ad LACP/static trunk 12 groups with 8 port per trunk  IEEE 802.1D Spanning Tree Protocol (STP) Spanning Tree Protocol	Port Status							
Q-in-Q tunneling Private VLAN Edge (PVE) MAC-based VLAN VLAN Protocol-based VLAN Voice VLAN IP Subnet-based VLAN MVR (Multicast VLAN registration) Up to 255 VLAN groups, out of 4095 VLAN IDs  Link Aggregation  IEEE 802.3ad LACP/static trunk 12 groups with 8 port per trunk  IEEE 802.1D Spanning Tree Protocol (STP) Spanning Tree Protocol IEEE 802.1w Rapid Spanning Tree Protocol (RSTP)	Port Mirroring							
LINK Aggregation  12 groups with 8 port per trunk  IEEE 802.1D Spanning Tree Protocol (STP)  Spanning Tree Protocol  IEEE 802.1w Rapid Spanning Tree Protocol (RSTP)	VLAN	Q-in-Q tunneling Private VLAN Edge (PVE) MAC-based VLAN Protocol-based VLAN Voice VLAN IP Subnet-based VLAN MVR (Multicast VLAN registration)						
Spanning Tree Protocol IEEE 802.1w Rapid Spanning Tree Protocol (RSTP)	Link Aggregation							
	Spanning Tree Protocol	IEEE 802.1w Rapid Spanning Tree Protocol (RSTP)						



QoS	Traffic classification based, strict priority and WRR 8-level priority for switching: - Port number - 802.1p priority - 802.1Q VLAN tag - DSCP/ToS field in IP packet	
IGMP Snooping	IGMP (v1/v2/v3) snooping, up to 255 multicast groups IGMP querier mode support	
MLD Snooping	MLD (v1/v2) snooping, up to 255 multicast groups MLD querier mode support	
Access Control List	IP-based ACL/MAC-based ACL Up to 256 entries	
Bandwidth Control	Per port bandwidth control Ingress: 100Kbps~1000Mbps Egress: 100Kbps~1000Mbps	
Layer 3 Functions		
IP Interfaces	Max. 8 VLAN interfaces	
Routing Table	Max. 32 routing entries	
Routing Protocols	IPv4 software static routing IPv6 software static routing	
Management		
Basic Management Interfaces	Console/Telnet/Web browser/SNMP v1, v2c	
Secure Management Interfaces	SSH, SSL, SNMPv3	
SNMP MIBs	RFC 1213 MIB-II RFC 1493 Bridge MIB RFC 1643 Ethernet MIB RFC 2863 Interface MIB RFC 2665 Ether-Like MIB RFC 2819 RMON MIB (Group 1, 2, 3 and 9) RFC 2737 Entity MIB	RFC 2618 RADIUS Client MIB RFC 2863 IF-MIB RFC 2933 IGMP-STD-MIB RFC 3411 SNMP-Frameworks-MIB RFC 4292 IP Forward MIB RFC 4293 IP MIB RFC 4836 MAU-MIB IEEE 802.1X PAE LLDP
Standards Conformance		
Regulatory Compliance	FCC Part 15 Class A, CE	
Standards Compliance	IEEE 802.3 10BASE-T IEEE 802.3u 100BASE-TX/100BASE-FX IEEE 802.3z Gigabit SX/LX IEEE 802.3ab Gigabit 1000T IEEE 802.3x flow control and back pressure IEEE 802.3ad port trunk with LACP IEEE 802.1D Spanning Tree Protocol IEEE 802.1w Rapid Spanning Tree Protocol IEEE 802.1s Multiple Spanning Tree Protocol IEEE 802.1p Class of Service	IEEE 802.1Q VLAN tagging IEEE 802.1x Port Authentication Network Control IEEE 802.1ab LLDP IEEE 1588v2 RFC 768 UDP RFC 793 TFTP RFC 791 IP RFC 792 ICMP RFC 792 ICMP RFC 2068 HTTP RFC 1112 IGMP version 1 RFC 2236 IGMP version 2 RFC 3376 IGMP version 3
		RFC 2710 MLD version 1 FRC 3810 MLD version 2
Environment		
Environment  Operating	Temperature: -10 ~ 60 degrees C for AC power input Temperature: -40 ~ 75 degrees C for DC power input Relative Humidity: 5 ~ 95% (non-condensing)	



# Drawing



# **Ordering Information**

IGSW-24040T	Industrial L2+ 20-Port 10/100/1000T + 4-Port TP/SFP Combo Managed Ethernet Switch (-40~75 degrees C)

# **Related Products**

IGS-5225-20T4C2X	Industrial L2+ 20-Port 10/100/1000T + 4-Port TP/SFP Combo + 2-Port 10G SFP+ Managed Ethernet Switch (-40~75 degrees C)
IGS-5225-16T4S	Industrial L2+ 16-Port 10/100/1000T + 4-Port 100/1000X SFP Managed Ethernet Switch (-40~75 degrees C)
XGSW-28040	24-Port 10/100/1000Mbps + 4-Port Shared SFP + 4-Port 10G SFP+ Managed Switch
XGSW-28040HP	L2+ 24-Port 10/100/1000Mbps 802.3at PoE + 4-Port 10G SFP+ Managed Switch with Hardware Layer3 IPv4/ IPv6 Static Routing
MGSW-28240F	24-Port 100/1000BASE-X SFP + 4-Port 10G SFP+ L2/L4 Managed Metro Ethernet Switch

# Available Modules for IGSW-24040T

# Gigabit Ethernet Transceiver (1000BASE-X SFP)

Model	Speed (Mbps)	Connector Interface	Fiber Mode	Distance	Wavelength (nm)	Operating Temp.
MGB-GT	1000	Copper		100m		0 ~ 60 degrees C
MGB-SX	1000	LC	Multi Mode	550m	850nm	0 ~ 60 degrees C
MGB-SX2	1000	LC	Multi Mode	2km	1310nm	0 ~ 60 degrees C
MGB-LX	1000	LC	Single Mode	10km	1310nm	0 ~ 60 degrees C
MGB-L30	1000	LC	Single Mode	30km	1310nm	0 ~ 60 degrees C
MGB-L50	1000	LC	Single Mode	50km	1550nm	0 ~ 60 degrees C
MGB-L70	1000	LC	Single Mode	70km	1550nm	0 ~ 60 degrees C
MGB-L120	1000	LC	Single Mode	120km	1550nm	0 ~ 60 degrees C
MGB-TSX	1000	LC	Multi Mode	550m	850nm	-40 ~ 75 degrees C
MGB-TLX	1000	LC	Single Mode	10km	1310nm	-40 ~ 75 degrees C
MGB-TL30	1000	LC	Single Mode	30km	1310nm	-40 ~ 75 degrees C
MGB-TL70	1000	LC	Single Mode	70km	1550nm	-40 ~ 75 degrees C



# Gigabit Ethernet Transceiver (1000BASE-BX, Single Fiber Bi-directional SFP)

Model	Speed (Mbps)	Connector Interface	Fiber Mode	Distance	Wavelength (TX)	Wavelength(RX)	Operating Temp.
MGB-LA10	1000	WDM(LC)	Single Mode	10km	1310nm	1550nm	0 ~ 60 degrees C
MGB-LB10	1000	WDIVI(LC)	Sirigle Wode	IOKIII	1550nm	1310nm	0 - 00 degrees C
MGB-LA20	1000	WDM(LC)	Single Mode	20km	1310nm	1550nm	0 ~ 60 degrees C
MGB-LB20	1000	WDIVI(LC)	Sirigle Wode	ZUKIII	1550nm	1310nm	0 - 00 degrees C
MGB-LA40	1000	WDM(LC)	Single Mede	40km	1310nm	1550nm	0 ~ 60 degrees C
MGB-LB40	1000	WDIVI(LC)	Single Mode	40KIII	1550nm	1310nm	0 ~ 60 degrees C
MGB-LA60	1000	WDM(LC)	Single Mode	60km	1310nm	1550nm	0 ~ 60 degrees C
MGB-LB60	1000	WDIVI(LO) Single Wode Ookill	1550nm	1310nm	0 - 00 degrees C		
MGB-TLA10	1000	WDM(LC)	Single Mode	10km	1310nm	1550nm	-40 ~ 75 degrees C
MGB-TLB10	1000	WDIVI(LC)	Onigic Wode	IOKIII	1550nm	1310nm	-40 - 75 degrees C
MGB-TLA20	1000	WDM(LC)	Single Mode	20km	1310nm	1550nm	-40 ~ 75 degrees C
MGB-TLB20	1000	WDIVI(LC)	Sirigle Wode	e Mode ZUKM	1550nm	1310nm	-40 - 75 degrees C
MGB-TLA40	1000	WDM(LC)	Single Mode 40km	1310nm	1550nm	-40 ~ 75 degrees C	
MGB-TLB40	1000	VVDIVI(LC)		1550nm	1310nm	-40 75 degrees C	
MGB-TLA60	1000 WDM(LC) Single Mode 60kg	60km	1310nm	1550nm	-40 ~ 75 degrees C		
MGB-TLB60		VVDIVI(LC)	Sirigle Wode	Siligic Wode OUKIII	1550nm	1310nm	-40 - 75 degrees C

# Fast Ethernet Transceiver (100BASE-X SFP)

Model	Speed (Mbps)	Connector Interface	Fiber Mode	Distance	Wavelength (nm)	Operating Temp.
MFB-FX	100	LC	Multi Mode	2km	1310nm	0 ~ 60 degrees C
MFB-F20	100	LC	Single Mode	20km	1310nm	0 ~ 60 degrees C
MFB-F40	100	LC	Single Mode	40km	1310nm	0 ~ 60 degrees C
MFB-F60	100	LC	Single Mode	60km	1310nm	0 ~ 60 degrees C
MFB-F120	100	LC	Single Mode	120km	1310nm	0 ~ 60 degrees C
MFB-TFX	100	LC	Multi Mode	2km	1310nm	-40 ~ 75 degrees C
MFB-TF20	100	LC	Single Mode	20km	13100nm	-40 ~ 75 degrees C

# Fast Ethernet Transceiver (100BASE-BX, Single Fiber Bi-directional SFP)

Model	Speed (Mbps)	Connector Interface	Fiber Mode	Distance	Wavelength (TX)	Wavelength (RX)	Operating Temp.
MFB-FA20	100	WDM(LC)	Single Mode	20km	1310nm	1550nm	0 ~ 60 degrees C
MFB-FB20	100	WDM(LC)	Single Mode	20km	1550nm	1310nm	0 ~ 60 degrees C
MFB-TFA20	100	WDM(LC)	Single Mode	20km	1310nm	1550nm	-40 ~ 75 degrees C
MFB-TFB20	100	WDM(LC)	Single Mode	20km	1550nm	1310nm	-40 ~ 75 degrees C
MFB-TFA40	100	WDM(LC)	Single Mode	40km	1310nm	1550nm	-40 ~ 75 degrees C
MFB-TFB40	100	WDM(LC)	Single Mode	40km	1550nm	1310nm	-40 ~ 75 degrees C

Tel: 886-2-2219-9518 Email: sales@planet.com.tw Fax: 886-2-2219-9528 www.planet.com.tw

