

# Industrial 4G LTE Cellular Gateway with 4-Port 10/100TX (2 SIM Card Slots, 2 RS232, 1 RS485, DI/DO, -20~70 degrees C)



#### Making Network Connection Easy with 4G LTE Cellular Gateway

PLANET ICG-2420-LTE series is a highly-reliable and secure cellular communications gateway for industrial networking. With four Ethernet ports (3 LAN and 1 WAN) and **4G LTE** (Long Term Evolution), the ICG-2420-LTE offers the cellular connection for at least 3 devices. In addition, it supports LTE 2x1 DL MIMO technology which can reach a download (DL) speed of up to **150Mbps** and an upload (UL) speed of **50Mbps**. The Cellular Gateway also supports multiband connectivity including LTE FDD/TDD, WCDMA and GSM for a wide range of applications and vertical machine-to-machine (**M2M**) platform. The ICG-2420-LTE is specially designed for deploying cellular communications networks for heavy industrial use with wide temperature range from -20 to 70 degrees C.





#### **Physical Port**

- 3 10/100BASE-TX RJ45 LAN ports, auto-negotiation, auto MDI/MDI-X
- 1 10/100BASE-TX RJ45 WAN port, auto-negotiation, auto MDI/MDI-X
- · 2 4G LTE 2dBi antennas
- · 2 SIM card slots
- · 3 console interfaces (2 RS232 and 1 RS485)
  - COM1 (RS232 for management and setup)
  - COM2 (RS232 for remote serial device)
  - COM3 (RS485 for remote serial device)
- One DIP switch to improve the communication of RS485 networks

#### Cellular Interfaces

- Supports multi-band connectivity with FDD LTE/ TDD LTE/ WCDMA/ GSM/ LTE Cat4
- · Built-in dual SIM for network redundancy
- Two detachable antennas for protection against radio interference
- · LED indicators for connection and data transmission status

#### Industrial Case and Installation

- IP40 aluminum case
- · DIN-rail design
- Power requirement: 10~32V DC
- Supports EFT protection for 2000V DC power and 6000V DC Ethernet ESD protection
- -20 to 70 degrees C operating temperature

#### Digital Input and Digital Output (Alarm)

- · 2 digital input (DI)
- 1 digital output (alarm)
- Integrates sensors into auto alarm system
- · Transfers alarm via SNMP trap

#### **Advanced Features**

- · Supports demilitarized zone (DMZ).
- · Supports OpenVPN
- Supports IPSec (3DES, AES128, AES196, AES256, MD5, SHA-1, SHA256)



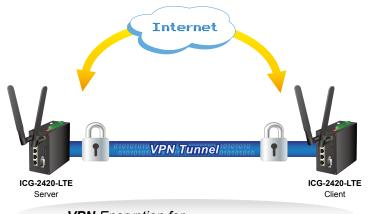
#### Dual SIM Designed

To enhance reliability, the ICG-2420-LTE series is equipped with dual SIM slots that support failover and roaming over to ensure uninterrupted connectivity for mission-critical cellular communications. It provides a more flexible and easier way for users to create an instant network sharing service via 4G LTE whenever in public places like transportation, outdoor event, etc.



#### Cost-effective VPN Solution

The ICG-2420-LTE series provides complete data security and privacy for access and exchange of most sensitivity data. The full VPN capability of the ICG-2420-LTE series including built-in **OpenVPN** and **IPSec VPN** function with DES/3DES/AES encryption and MD5/SHA-1 authentication makes the shared connection more secure and flexible. The IPSec VPN also makes the private tunnel over Internet in a secure way toward the business.



**VPN** Encryption for Network Security and Data Protection

- Supports Modbus TCP (Only functions with COM3 RS485)
- · Supports Port Forwarding
- · Supports Dynamic DNS and PLANET DDNS
- Supports WAN connection types: DHCP client, static IP and PPPoE client
- · Secures network connection
  - IP filter
  - URL filter
  - MAC filter

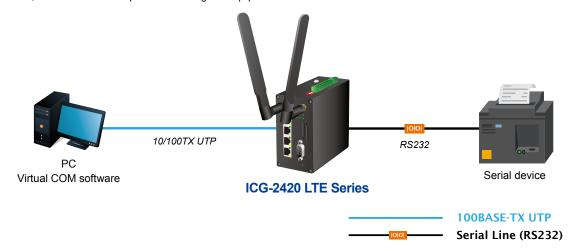
#### Management

- IPv4 and IPv6 dual stack management
- · Switch management interfaces
  - Console/Telnet Command Line interface
  - Web switch management
  - SNMP v1, v2c, and v3
  - SSHv2 secure access
- · IPv6 IP address/DNS management
- · System Maintenance
  - Firmware upload via HTTP
  - Reset button for system reboot or reset to factory default
  - Dual images
- SNTP (Simple Network Time Protocol)
- TR069
- System log
- Remote system log
- SNMP trap for interface Link Up and Link Down notification
- · Configuration backup and restore



#### Remote Manageable Solution for Ethernet to RS232/RS485 Applications

PLANET ICG-2420-LTE series' serial RS232/RS485 interface can be converted over the Fast Ethernet networking. It can operate as a virtual server or client where IP-based serial equipment can be managed. The ICG-2420-LTE series helps save the network administrator's valuable time in detecting and locating network problems, rather than visual inspection of cabling and equipment.



#### Superior Management Functions

For networking management features, the ICG-2420-LTE series provides such functions as DHCP server, DMZ and Port Forwarding, as well as full secure functions including Network Address Translation (NAT), IP/URL/MAC filtering. The ICG-2420-LTE series has 4G and WAN connection failover characteristics, which can automatically switch over to the redundant, stable WAN connection to keep users always online without missing any fascinating moments.

#### User-friendly and Secure Management

For efficient management, the ICG-2420-LTE series is equipped with console, web and SNMP management interfaces. With the built-in web-based management interface, the ICG-2420-LTE series offers an easy-to-use, platform independent management and configuration facility. The ICG-2420-LTE series supports SNMP and it can be managed via any management software based on the standard SNMP v1 or v2 Protocol. Moreover, the ICG-2420-LTE series offers the remotely secure management by supporting SSHv2 and SNMP v3 connection where the packet content can be encrypted at each session.



#### IPv6/IPv4 Dual Stack Capability

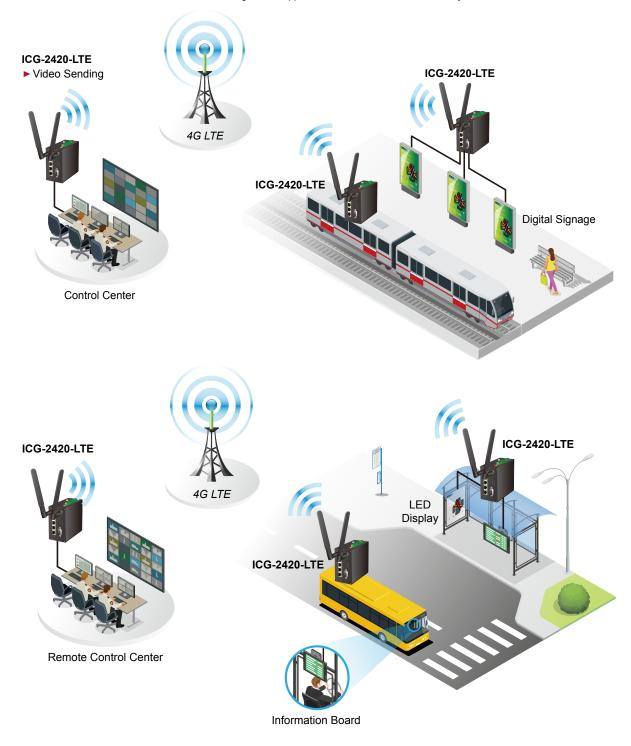
The ICG-2420-LTE series supports both IPv4 and IPv6 Protocols. As more network devices are growing and the needs for larger addressing and higher security become critical, the ICG-2420-LTE series is the best solution for applications of 4G LTE and serial communication to connect with the IPv6 network.



## **Applications**

#### 4G LTE Cellular Communication Solution

PLANET ICG-2420-LTE series adopts 4G LTE cellular technology and thus breaks the 100m limitation of RJ45 transmission. Moreover, wherever there is a cell site, the data rate can be transmitted as far as the distance goes. To avoid data loss affected by an unexpected breakdown connection on the part of ISP, the ICG-2420-LTE series has dual SIM card slots, meaning it can support two different ISPs for redundancy.






## Specifications

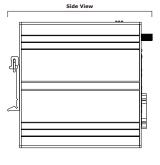
| Product                 | ICG-2420-LTE  |
|-------------------------|---|
| Hardware Specifications |   |
| Copper Ports            | 3 LAN 10/100BASE-TX RJ45 auto-MDI/MDI-X ports 1 WAN 10/100BASE-TX RJ45 auto-MDI/MDI-X port  |
| Serial Interface        | 3 serial interfaces (2 RS232 and 1 RS485)  COM1 (RS232 for management and setup) (115200, N, 8, 1)  COM2 (RS232 TXD/RXD for remote serial device)  COM3 (RS485 D+/D- for remote serial device)    |
| SIM Interface           | 2 SIM card slots with mini SIM card tray  |
| Cellular Antenna        | 2 2dBi external antennas with SMA connectors for LTE  |
| DI &DO Interfaces       | ■ 2 Digital Input (DI): Level 0: 0V~3V (±0.1V) Level 1: 10V~30V (±0.1V) ■ 1 Digital Output (alarm): Open collector to 50V DC, 500mA (max.)  |
| Connector               | Removable 3-pin terminal block for power input Removable 11-pin terminal block for DI/DO and serial interface   |
| Switch Architecture     | Store-and-Forward   |
| Address Table           | 1K entries, automatic source address learning and aging   |
| Flow Control            | IEEE 802.3x pause frame for full-duplex Back pressure for half-duplex   |
| Reset Button            | < 5 sec: System reboot > 10 sec: Factory default  |
| Surge Protection        | 2KV DC  |
| ESD Protection          | 6KV DC  |
| Enclosure               | IP40 aluminum case  |
| Installation            | DIN rail kit  |
| LED                     | System: SYS (Green) Ethernet Interfaces (Port1-3 and WAN Port): LNK/ACT (Green) 100 (Orange) 10 (off) LTE SIM and Signal: VPN (Green) SIM1 and SIM2 (Green) Cellular signal: High and low (Green) |
| Dimensions (W x D x H)  | 60 x 106 x 110 mm   |
| Weight                  | 452g  |
| Power Requirements – DC | 10~32V DC, 1A   |
| Power Consumption       | 7 watts/24 BTU  |
| Multi Band Supports     |   |
| EU Model                | ■ FDD LTE B1/B3/B5/B7/B8/B20 (2100/1800/850/2600/900/800) ■ TDD LTE B38/B40/B41 (2600/2300/2500) ■ WCDMA B1/B5/B8 (2100/850/900) ■ GSM/EDGE B3/B8 (1800/900)                                      |
| US Model                | ■ FDD LTE B2/B4/B12 (1900/AWS1700/700) ■ WCDMA B2/B4/B5 (1900/AWS1700/850)  |
| LTE Data Rate           | 20MHz bandwidth: 150Mbps (DL), 50Mbps (UL)  |
| Advanced Functions      |   |
| VPN                     | Tunnel Number  ■ OpenVPN: 10  ■ IPSec 12: IPSec: Encryption Algorithm: 3DES/AES128/AES196/AES256 Integrity Algorithm: MD5/SHA1/SHA256   |
| WAN Connection Types    | DHCP Client Static IP PPPoE Client  |

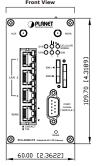



| Secure Network               | IP filter URL filter MAC filter  |
|------------------------------|--|
| Other                        | Supports demilitarized zone (DMZ) Supports Modbus TCP (only functions with COM3 RS485) Supports Port Forwarding Supports Dynamic DNS and PLANET DDNS |
| Management                   |  |
| Basic Management Interfaces  | Console; Telnet; Web browser; SNMP v1, v2c, TR069  |
| Secure Management Interfaces | SSHv2, SNMP v3   |
| SNMP MIBs                    | RFC 1213 MIB-II RFC 1643 Ethernet MIB RFC 2665 Ether-Like MIB RFC 4293 IP MIB  |
| Standards Conformance        |  |
| Regulatory Compliance        | FCC Part 15 Class A, CE  |
| Standards Compliance         | IEEE 802.3 10BASE-T IEEE 802.3u 100BASE-TX IEEE 802.3x flow control and back pressure RFC 768 UDP RFC 791 IP RFC 792 ICMP RFC 2068 HTTP              |
| Environment                  |  |
| Operating                    | Temperature: -20 ~ 70 degrees C Relative Humidity: 5 ~ 95% (non-condensing)  |
| Storage                      | Temperature: -40 ~ 85 degrees C Relative Humidity: 5 ~ 95% (non-condensing)  |


## **Dimensions**
















## **Ordering Information**

| ICG-2420-LTE-EU | Industrial 4G LTE Cellular Gateway with 4-Port 10/100TX (2 SIM Card Slots, 2 RS232, 1 RS485, DI/DO, -20~70 degrees C, LTE Band B1/B3/B5/B7/B8/B20/B38/B40/B41) |
|-----------------|--|
| ICG-2420-LTE-US | Industrial 4G LTE Cellular Gateway with 4-Port 10/100TX (2 SIM Card Slots, 2 RS232, 1 RS485, DI/DO, -20~70 degrees C, LTE Band B2/B4/B12)                      |

### **Related Products**

| PWR-40-24 | 40W 24V DC Single Output Industrial DIN Rail Power Supply (-20 ~ 70 degrees C) |
|-----------|--|
|           |  |

Tel: 886-2-2219-9518 Email: sales@planet.com.tw Fax: 886-2-2219-9528 www.planet.com.tw

