

IEEE 802.3af/at Power over Ethernet Tester



Quick and easy test on RJ-45 outlet for Power over Ethernet existence in a second

PLANET POE-TESTER is an easy-to-use PoE diagnostic adapter for network installers, company MIS and even home users to quickly identify the existence of Power over Ethernet on applications network. It is designed to detect if the IEEE 802.3af/at PoE voltage runs over the UTP cable and identify the type of PSE (Power Source Equipment) for troubleshooting.

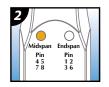
- Quickly tests RJ-45 outlet for Power over Ethernet existence
- Two LEDs indicate the types of PSE (power source equipment)
 - · End-span PoE switch
 - · Mid-span PoE injector / injector hub
 - · 4-pair, 60-watt ultra PoE injector
- · Compliant with IEEE 802.3at/af Po E standard
- · Compact size, Plug and Play design

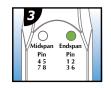
Plug and Show LED Indicators

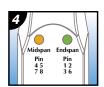
Simply connect the POE-TESTER to the PSE or the RJ-45 outlet and the LED will light up when it detects the PoE voltage via the UTP cable and identifies the PSE to be mid-span, end-span, or even the latest 4-pair 60-watt ultra PoE in a second.











No PoE Detected **Mid-span** 802.3af/at PoE Injector / Injector Hub

End-span 802.3af/at PoE Switch

4-pair 60-watt PoE Injector

Identify PoE PSE Modes

The POE-TESTER provides two LEDs for quick and easy PSE mode identification. A Power over Ethernet system comprises a PSE (Power Sourcing Equipment) and a PD (Powered Device). The PSE is a device that will provide power in a PoE setup. There are two types of PSE, Mode A and Mode B. The PSE may either be a Mode A, end-span PoE switch or a Mode B, mid-span PoE injector.

PoE PSE Modes	UTP Power Pin Assignment	PSE Devices
Mode A / End-span	Pin 1,2,3,6	PoE Switch
Mode B / Mid-span	Pin 4,5,7,8	PoE Single-port Injector PoE Multi-port Injector Hub

The PD is a PoE-enabled terminal by PSE and thus consumes energy, such as IP network cameras, VoIP phones and wireless access points and more.




PoE Installation Troubleshooting

Although PDs that implement only Mode A with end-span or Mode B with mid-span are disallowed by the IEEE 802.3af/at standard, there are still some of the PDs that are designed to work with only one of the modes. Thus, it will cause the PoE PSE and PD not to be compatible with each other in the applications. For example, an end-span designed PoE switch cannot power on the remote mid-span only wireless access point. But most of the time, the installers would not exactly know what the remote PSE devices are. PLANET POE-TESTER checks your UTP cable for power and identifies its source, mid-span or end-span. Make sure at the end of UTP cable there is existence of PoE, and then the next step is to check if the PD is compatible with the PSE, or it is a malfunctioned PD.

Applications

With compact size and configure free design, the POE-TESTER is truly the best handy PoE test tool for the installation of PD device to test if IEEE 802.3af/ at PoE power is sent to wireless access points, IP surveillance cameras, VoIP phones and other PoE devices. It offers plug-and-play PoE diagnostic and PoE installation for installers and system integrators.



Specifications

Model	POE-TESTER
Hardware Specifications	
Interface	1 x RJ-45 TP connectorsPoE Power Input (PD)
LED indicators	 End-span / Pin 1236 (Green) The PoE voltage is detected on pair 1,2,3,6 Mid-span / Pin 4578 (Orange) The PoE voltage is detected on pair 4,5,7,8
Power input	IEEE 802.3at/af compliant with voltage within 40~57V
Dimensions (W x D x H)	23 x 70.1 x 22 mm
Weight	20g
Cabling	UTP: Cat. 5 UTP cable or above, 100m maximum
Environments	
Temperature	-10 ~ 60 degrees C (operating)
Humidity	5 ~ 95% (non-condensing)
Standards Compliance	
Standard	IEEE 802.3af Power over Ethernet IEEE 802.3at Power over Ethernet Plus
Emission	CE Compliance

Ordering Information

POE-TESTER	IEEE 802.3af/at Power over Ethernet Tester
I OL-ILOILIN	TELE 002.3ai/at i owei ovei Ethernet rester

Email: sales@planet.com.tw

Tel: 886-2-2219-9518

Fax: 886-2-2219-9528 www.planet.com.tw



POE-TESTER