

# L2+ Industrial 8-Port 10/100/1000T 802.3af PoE + 2-Port 100/1000X SFP Managed Switch with Wide Operating Temperature



#### **Environmentally Hardened Design**

PLANET Industrial 8-Port Gigabit 802.3af PoE Switch, IGS-10020PT, is equipped with a rugged IP30 metal case for stable operation in heavy Industrial demanding environments. Besides, the IGS-10020PT provides a high level of immunity against electromagnetic interference and heavy electrical surges which are usually found on plant floors or in curbside traffic control cabinets. Being able to operate in wide temperature range from -40 to 75 degrees C, the IGS-10020PT can be placed in almost any difficult environment. The IGS-10020PT, which takes up little space, can be mounted on a DIN rail or wall.



#### Redundant Ring Protocol Suitable for Surveillance System

As the IGS-10020PT supports redundant ring technology, it has the capability of rapid self-recovery to prevent interruptions and external intrusions. It incorporates advanced **Redundant Ring** technology, Spanning Tree Protocol (802.1w RSTP), and redundant power supply system into customer's industrial automation network to enhance system reliability and uptime in harsh factory environments. The IGS-10020PT also protects customer's industrial network connectivity with switching recovery capability that is used for implementing fault tolerant ring and mesh network architectures. If the Industrial network is interrupted accidentally, the recovery time could be **less than 50ms** to quickly bring the network back to normal operation.

#### **Physical Port**

- 8 10/100/1000BASE-T Gigabit Ethernet RJ45 ports with IEEE 802.3af / 802.3at PoE Injector
- 2 100/1000BASE-X mini-GBIC/SFP slots for SFP type auto detection
  - One RJ45 console interface for basic management and setup

#### Power over Ethernet

- Complies with IEEE 802.3af / IEEE 802.3at Power over Ethernet / end-span PSE
- Up to 8 IEEE 802.3af / 802.3at devices powered
- · Supports PoE power up to 30.8 watts for each PoE port
- · Auto detects powered device (PD)
- · Circuit protection prevents power interference between ports
- · Remote power feeding up to 100m
- · PoE management features
  - IEEE 802.3af and IEEE 802.3at mode switch control
  - Total PoE power budget control
  - Per port PoE function enable/disable
  - PoE admin-mode control
- PoE port power feeding priority
- Per PoE port power limit
- PD classification detection
- Temperature Threshold Control
- PoE Usage Threshold Control
- PD Alive Check
- PoE schedule

#### Industrial Case & Installation

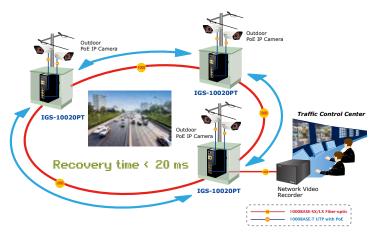
- · IP30 aluminum case protection
- · DIN rail and wall-mount design
- 48V DC, redundant power with polarity reverse protect function
- Supports EFT protection of 6000 VDC for power line
- Supports 6000 VDC Ethernet ESD protection
- -40 to 75 degrees C operating temperature

#### Digital Input & Digital Output

- 2 Digital Input (DI)
- 2 Digital Output (DO)
- · Integrate sensors into auto alarm system
- Transfer alarm to IP network via email and SNMP trap



#### ERPS Ring for Video Transmission Redundancy



#### Built-in Unique PoE Functions for Surveillance Management

As a managed PoE Switch for surveillance network, the IGS-10020PT features intelligent PoE management functions:

- PD Alive Check
- Scheduled Power Recycling
- SMTP/SNMP Trap Event Alert
- PoE Schedule

#### Intelligent Alive Check for Powered Device

The IGS-10020PT PoE Switch can be configured to monitor connected PD's status in real time via ping action. Once the PD stops working and responding, the IGS-10020PT will recycle the PoE port power and bring the PD back to work. It also greatly enhances the reliability to ensure that the PoE port will reset the PD power, thus reducing administrator's management burden.

#### PoE PD Alive-checking

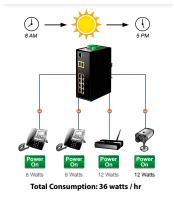






#### PoE Schedule for Energy Saving

Under the trend of energy saving worldwide and contributing to environmental protection on the Earth, the IGS-10020PT can effectively control the power supply besides its capability of giving high watts power. The built-in "PoE schedule" function helps you to enable or disable PoE power feeding for each PoE port during specified time intervals and it is a powerful function to help SMBs or enterprises save power and money.





Save 24 watts / hr during off-business hours
\* Total Saved = 10800watts / month

#### Layer 2 Features

- Prevents packet loss with back pressure (half-duplex) and IEEE 802.3x pause frame flow control (full-duplex)
- High performance of Store-and-Forward architecture and runt/CRC filtering eliminates erroneous packets to optimize the network bandwidth
- · Storm Control support
  - Broadcast/Multicast/Unicast
- Supports VLAN
  - IEEE 802.1Q tagged VLAN
  - Up to 255 VLANs groups, out of 4094 VLAN IDs
  - Provider Bridging (VLAN Q-in-Q) support (IEEE 802.1ad)
  - Private VLAN Edge (PVE)
  - Protocol-based VLAN
  - MAC-based VLAN
- Voice VLAN
- · Supports Spanning Tree Protocol
  - IEEE 802.1D Spanning Tree Protocol (STP)
  - IEEE 802.1w Rapid Spanning Tree Protocol (RSTP)
  - IEEE 802.1s Multiple Spanning Tree Protocol (MSTP), spanning tree by VLAN
  - BPDU Guard
- Supports Link Aggregation
  - 802.3ad Link Aggregation Control Protocol (LACP)
  - Cisco ether-channel (static trunk)
  - Maximum 5 trunk groups, up to 8 ports per trunk group
  - Up to 16Gbps bandwidth (duplex mode)
- Provides port mirror (1-to-1)
- Port mirroring to monitor the incoming or outgoing traffic on a particular port
- Loop protection to avoid broadcast loops
- Supports ERPS (Ethernet Ring Protection Switching)

#### Layer 3 IP Routing Features

 Supports maximum 32 software static routes and route summarization

#### **Quality of Service**

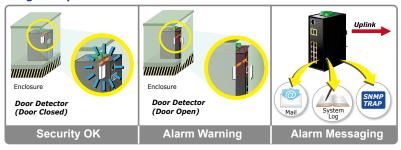
- Ingress Shaper and Egress Rate Limit per port bandwidth control
- · 8 priority queues on all switch ports
- · Traffic classification
  - IEEE 802.1p CoS
  - IP TOS/DSCP/IP precedence
  - IP TCP/UDP port number
  - Typical network application
- Strict priority and Weighted Round Robin (WRR) CoS policies
- · Supports QoS and In/Out bandwidth control on each port



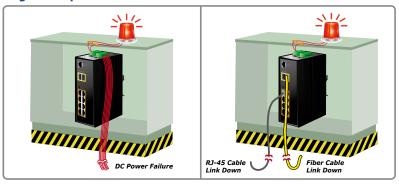
#### Digital Input and Digital Output for External Alarm

The IGS-10020PT supports Digital Input and Digital Output on its front panel. This external alarm enables users to use Digital Input to detect and log external device status (such as door intrusion detector), and send event alarm to the administrators. The Digital Output could be used to alarm the administrators if the IGS-10020PT port shows link-down, link-up or power failure.

#### **Digital Input**



#### **Digital Output**



#### Layer 3 IPv4/IPv6 Software VLAN Routing for Secure and Flexible Management

To help customers stay on top of their businesses, the IGS-10020 series not only provides ultra high transmission performance and excellent Layer 2 technologies, but also IPv4/IPv6 software VLAN routing feature which allows to crossover different VLANs and different IP addresses for the purpose of having a highly-secured, flexible management and simpler networking application.

#### Robust Layer 2 Features

The IGS-10020PT can be programmed for advanced switch management functions such as dynamic port link aggregation, Q-in-Q VLAN, private VLAN, Rapid Spanning Tree Protocol, Layer 2 to Layer 4 QoS, bandwidth control and IGMP snooping. The IGS-10020PT provides 802.1Q tagged VLAN, and the VLAN groups allowed will be maximally up to 255. Via aggregation of supporting ports, the IGS-10020PT allows the operation of a high-speed trunk combining multiple ports. It enables a maximum of up to 5 trunk groups with 8 ports per trunk group, and supports fail-over as well.

#### Efficient Management

For efficient management, the IGS-10020PT Managed Ethernet Switch is equipped with console, Web and SNMP management interfaces. With the built-in Web-based management interface, the IGS-10020PT offers an easy-to-use, platform-independent management and configuration facility. For text-based management, the IGS-10020PT can be accessed via Telnet and the console port. Moreover, it also offers secure remote management via any standard-based management software by supporting SNMPv3 connection which encrypts the packet content at each session.

- · Traffic-policing policies on the switch port
- · DSCP remarkin

#### Multicast

- Supports IGMP snooping v1, v2 and v3
- · Supports MLD snooping v1 and v2
- · Querier mode support
- · IGMP snooping port filtering
- · MLD snooping port filtering
- · MVR (Multicast VLAN Registration)

#### Security

- IEEE 802.1x Port-based/MAC-based network access authentication
- · Built-in RADIUS client to cooperate with the RADIUS servers
- · TACACS+ login users access authentication
- · RADIUS/TACACS+ users access authentication
- · IP-based Access Control List (ACL)
- · MAC-based Access Control List
- · Source MAC/IP address binding
- · DHCP snooping to filter distrusted DHCP messages
- Dynamic ARP Inspection discards ARP packets with invalid MAC address to IP address binding
- IP Source Guard prevents IP spoofing attacks
- IP address access management to prevent unauthorized intruder

#### Management

- · Switch Management Interfaces
  - Console/Telnet Command Line Interface
- Web switch management
- SNMP v1 and v2c switch management
- SSH/SSL and SNMP v3 secure access
- Four RMON groups (history, statistics, alarms, and events)
- IPv6 IP address/NTP/DNS management
- Built-in Trivial File Transfer Protocol (TFTP) client
- BOOTP and DHCP for IP address assignment
- Firmware upload/download via HTTP/TFTP
- DHCP Relay
- DHCP Option 82
  - User Privilege levels control
- Network Time Protocol (NTP)
- Link Layer Discovery Protocol (LLDP)
- SFP-DDM (Digital Diagnostic Monitor)
- Cable diagnostic technology provides the mechanism to detect and report potential cabling issues
- Reset button for system reboot or reset to factory default
- PLANET Smart Discovery Utility for deployment management



#### Powerful Security

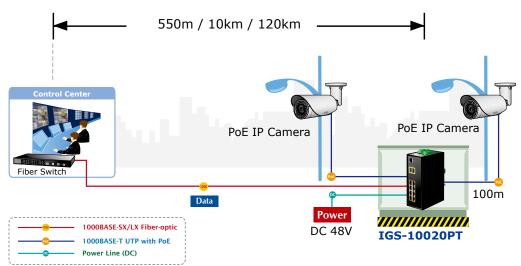
The IGS-10020PT offers comprehensive Layer 2 to Layer 4 Access Control List (ACL) for enforcing security to the edge. It can be used to restrict network access by denying packets based on source and destination IP address, TCP/UDP ports or defined typical network applications. Its protection mechanism also comprises 802.1x Port-based and MAC-based user and device authentication. With the private VLAN function, communication between edge ports can be prevented to ensure user privacy. The network administrators can now construct highly-secured corporate networks with considerably less time and effort than before.

#### Flexibility and Extension Solution

The two mini-GBIC slots built in the IGS-10020PT support dual speed, 100BASE-FX and 1000BASE-SX/LX SFP (Small Form-factor Pluggable) fiber-optic modules, meaning the administrator now can flexibly choose the suitable SFP transceiver according to not only the transmission distance but also the transmission speed required. The distance can be extended from 550 meters (multi-mode fiber) to 10/50/70/120 kilometers (single-mode fiber or WDM fiber). They are well suited for applications within the enterprise data centers and distributions.

#### Perfect Integration Solution for Outdoor IP PoE Camera and NVR System

The IGS-10020PT provides 8 10/100/1000Mbps 802.3at PoE+ ports and can offer sufficient PoE power to 8 PoE IP cameras at the same time. In addition, with the 2 100/1000BASE-X SFP interfaces, the IGS-10020PT can connect to core fiber switch and send video stream to NVR and monitoring center. Through the high-performance switch architecture, the IGS-10020PT facilitates the recorded video files from the 8 PoE IP cameras to be saved in the NVR systems. Furthermore, the NVR systems can be controlled and monitored both in the local LAN and the remote site via Internet. The IGS-10020PT undoubtedly brings an ideal secure surveillance system at a lower total cost.

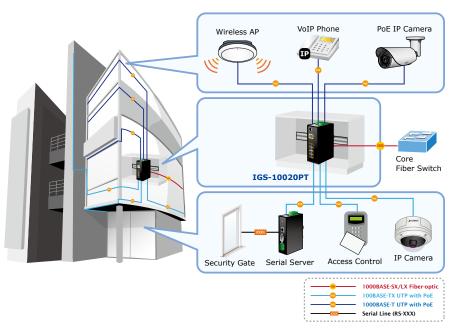




## **Applications**

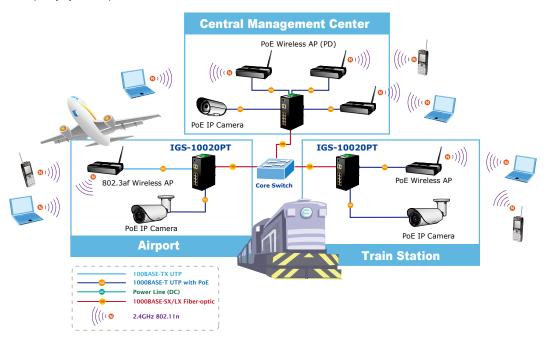
#### Industrial Area Department/Workgroup PoE Switch

Providing up to 8 PoE, in-line power interfaces, the IGS-10020PT can easily build a power centrally controlled by IP phone system, IP camera system, or wireless AP group for Industrial network. For instance, 8 PoE IP cameras or wireless access points can be easily installed around the corner in the industrial environment for surveillance demands or for a wireless roaming network. Without the power-socket limitation, the IGS-10020PT makes the installation of IP cameras or wireless AP easier and more efficient.



#### Transportation - Wireless and IP Surveillance

In modern times, Internet service is most in demand during travel times, either for business or for leisure. Wireless LAN would be more efficient for the transportation station to provide high-speed and wide area Internet services for travelers. With the PoE wireless LAN APs connected to the IGS-10020PT that provides long-distance fiber capability, people can experience the wireless LAN roaming service within the Wi-Fi coverage even when the transportation itself like train, bus or ship is on the move. By adopting PoE wireless LAN structure, the transportation authority gains benefit from costing less while providing better Internet services in wider areas for the travelers. On the other hand, the PoE IP surveillance system deployed helps watch the transportation security and PoE IP telephony system improves the voice communication in the station at a lower cost.





# Specifications

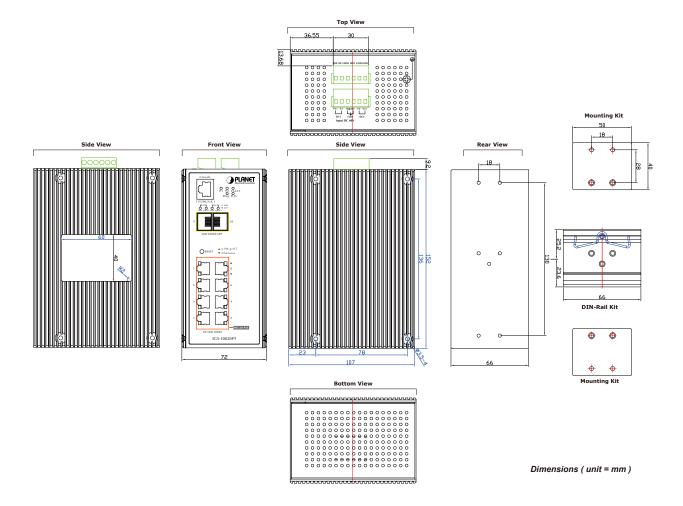
Hardware Specifications  Version  Copper Ports  SFP/mini-GBIC Slots  Console  Switch Architecture  Switch Fabric  Throughput (packet per second)  Address Table  Shared Data Buffer  Flow Control	2 8 10/100/1000BASE-T RJ45 auto-MDI/MDI-X ports 2 1000BASE-SX/LX/BX SFP interfaces (Port-9 and Port-10) Compatible with 100BASE-FX SFP 1 x RJ45-to-RS-232 serial port (115200, 8, N, 1) Store-and-Forward 20Gbps/non-blocking 14.8Mpps@ 64Bytes packet 8K entries, automatic source address learning and aging 4Mbits IEEE 802.3x pause frame for full-duplex Back pressure for half-duplex 9Kbytes < 5 sec: System reboot > 5 sec: factory default 6KV DC
Version Copper Ports SFP/mini-GBIC Slots Console Switch Architecture Switch Fabric Throughput (packet per second) Address Table Shared Data Buffer Flow Control	8 10/100/1000BASE-T RJ45 auto-MDI/MDI-X ports 2 1000BASE-SX/LX/BX SFP interfaces (Port-9 and Port-10) Compatible with 100BASE-FX SFP 1 x RJ45-to-RS-232 serial port (115200, 8, N, 1) Store-and-Forward 20Gbps/non-blocking 14.8Mpps@ 64Bytes packet 8K entries, automatic source address learning and aging 4Mbits IEEE 802.3x pause frame for full-duplex Back pressure for half-duplex 9Kbytes < 5 sec: System reboot > 5 sec: factory default 6KV DC
Copper Ports  SFP/mini-GBIC Slots  Console  Switch Architecture  Switch Fabric  Throughput (packet per second)  Address Table  Shared Data Buffer  Flow Control	8 10/100/1000BASE-T RJ45 auto-MDI/MDI-X ports 2 1000BASE-SX/LX/BX SFP interfaces (Port-9 and Port-10) Compatible with 100BASE-FX SFP 1 x RJ45-to-RS-232 serial port (115200, 8, N, 1) Store-and-Forward 20Gbps/non-blocking 14.8Mpps@ 64Bytes packet 8K entries, automatic source address learning and aging 4Mbits IEEE 802.3x pause frame for full-duplex Back pressure for half-duplex 9Kbytes < 5 sec: System reboot > 5 sec: factory default 6KV DC
SFP/mini-GBIC Slots  Console  Switch Architecture  Switch Fabric  Throughput (packet per second)  Address Table  Shared Data Buffer  Flow Control	2 1000BASE-SX/LX/BX SFP interfaces (Port-9 and Port-10) Compatible with 100BASE-FX SFP  1 x RJ45-to-RS-232 serial port (115200, 8, N, 1) Store-and-Forward 20Gbps/non-blocking 14.8Mpps@ 64Bytes packet 8K entries, automatic source address learning and aging 4Mbits IEEE 802.3x pause frame for full-duplex Back pressure for half-duplex 9Kbytes < 5 sec: System reboot > 5 sec: factory default 6KV DC
Console Switch Architecture Switch Fabric Throughput (packet per second) Address Table Shared Data Buffer Flow Control	Compatible with 100BASE-FX SFP  1 x RJ45-to-RS-232 serial port (115200, 8, N, 1)  Store-and-Forward  20Gbps/non-blocking  14.8Mpps@ 64Bytes packet  8K entries, automatic source address learning and aging  4Mbits  IEEE 802.3x pause frame for full-duplex Back pressure for half-duplex  9Kbytes  < 5 sec: System reboot > 5 sec: factory default  6KV DC
Switch Architecture Switch Fabric Throughput (packet per second) Address Table Shared Data Buffer Flow Control	Store-and-Forward 20Gbps/non-blocking 14.8Mpps@ 64Bytes packet 8K entries, automatic source address learning and aging 4Mbits IEEE 802.3x pause frame for full-duplex Back pressure for half-duplex 9Kbytes < 5 sec: System reboot > 5 sec: factory default 6KV DC
Switch Fabric Throughput (packet per second) Address Table Shared Data Buffer Flow Control	20Gbps/non-blocking  14.8Mpps@ 64Bytes packet  8K entries, automatic source address learning and aging  4Mbits  IEEE 802.3x pause frame for full-duplex  Back pressure for half-duplex  9Kbytes  < 5 sec: System reboot > 5 sec: factory default  6KV DC
Switch Fabric Throughput (packet per second) Address Table Shared Data Buffer Flow Control	20Gbps/non-blocking  14.8Mpps@ 64Bytes packet  8K entries, automatic source address learning and aging  4Mbits  IEEE 802.3x pause frame for full-duplex  Back pressure for half-duplex  9Kbytes  < 5 sec: System reboot > 5 sec: factory default  6KV DC
Throughput (packet per second) Address Table Shared Data Buffer Flow Control	14.8Mpps@ 64Bytes packet  8K entries, automatic source address learning and aging  4Mbits  IEEE 802.3x pause frame for full-duplex  Back pressure for half-duplex  9Kbytes  < 5 sec: System reboot  > 5 sec: factory default  6KV DC
Address Table Shared Data Buffer Flow Control	8K entries, automatic source address learning and aging  4Mbits  IEEE 802.3x pause frame for full-duplex Back pressure for half-duplex  9Kbytes  < 5 sec: System reboot  > 5 sec: factory default  6KV DC
Shared Data Buffer Flow Control	4Mbits IEEE 802.3x pause frame for full-duplex Back pressure for half-duplex 9Kbytes < 5 sec: System reboot > 5 sec: factory default 6KV DC
Flow Control	IEEE 802.3x pause frame for full-duplex Back pressure for half-duplex 9Kbytes < 5 sec: System reboot > 5 sec: factory default 6KV DC
FIOW COULD	Back pressure for half-duplex  9Kbytes  < 5 sec: System reboot  > 5 sec: factory default  6KV DC
	< 5 sec: System reboot > 5 sec: factory default  6KV DC
Jumbo Frame	> 5 sec: factory default 6KV DC
Reset Button	
ESD Protection	
EFT Protection	6KV DC
Enclosure	IP30 aluminum case
Installation	DIN rail kit and wall-mount kit
Connector	Removable 6-pin terminal block for power input Pin 1/2 for Power 1; Pin 3/4 for fault alarm; Pin 5/6 for Power 2 Removable 6-pin terminal block for DI/DO interface Pin 1/2 for DI 1 & 2, Pin 3/4 for DO 1 & 2, Pin 5/6 for GND
Alarm	One relay output for power fail. Alarm relay current carry ability: 1A @ DC 24V
DI/DO	2 Digital Input (DI): Level 0: -24V~2.1V (±0.1V)  Level 1: 2.1V~24V (±0.1V)  Input Load to 24V DC, 10mA max. 2 Digital Output (DO): Open collector to 24VDC, 100mA max.
LED Indicator	System: Power 1 (Green) Power 2 (Green) Fault Alarm (Green) Ring (Green) Ring Owner (Green) Per 10/100/1000T RJ45 Ports: PoE-in-Use (Orange) LNK/ACT (Green) Per SFP Interface: 1000 (Orange) LNK/ACT (Green)
Dimensions (W x D x H)	152 x 107 x 72 mm
, ,	1684g
· ·	DC 48V
Power Consumption	31.9 watts/108.78BTU (Full loading without PoE function) 161.9 watts/522.08BTU (Full loading with PoE function)
Power Over Ethernet	
	IEEE 802.3af Power over Ethernet/PSE
	End-span
111	Per Port 48V DC, 350mA; max. 15.4 watts
· ·	
•	1/2(+), 3/6(-)
-	130W maximum (depending on power input)
	8
	8
Layer 2 Function	Overally Talland With Law and ONNID 4 and
_	Console; Telnet; Web browser; SNMP v1, v2c
Secure Management Interfaces	SSH, SSL, SNMP v3
Port Configuration	Port disable/enable Auto-negotiation 10/100/1000Mbps full and half duplex mode selection Flow control disable/enable Power saving mode control



Port Status	Display each port's speed duplex mode, link status, flow control status, auto negotiation status, trunk status
Port Mirroring	TX/RX/both
VLAN	1 to 1 monitoring  802.1Q tagged based VLAN, up to 255 VLAN groups Q-in-Q tunneling Private VLAN Edge (PVE) MAC-based VLAN Protocol-based VLAN Voice VLAN MVR (Multicast VLAN Registration) Up to 255 VLAN groups, out of 4094 VLAN IDs
Link Aggregation	IEEE 802.3ad LACP/static trunk Supports 5 trunk groups with 8 ports per trunk
QoS	Traffic classification based, strict priority and WRR 8-level priority for switching - Port number - 802.1p priority - 802.1Q VLAN tag - DSCP/TOS field in IP packet
IGMP Snooping	IGMP (v1/v2/V3) snooping, up to 255 multicast groups IGMP querier mode support
MLD Snooping	MLD (v1/v2) snooping, up to 255 multicast groups MLD querier mode support
Access Control List	IP-based ACL/MAC-based ACL Up to 123 entries
Bandwidth Control	Per port bandwidth control Ingress: 500Kb~1000Mbps Egress: 500Kb~1000Mbps
SNMP MIBs	RFC 1213 MIB-II IF-MIB RFC 1493 Bridge MIB RFC 1643 Ethernet MIB RFC 2863 Interface MIB RFC 2665 Ether-Like MIB RFC 2819 RMON MIB (Groups 1, 2, 3 and 9) RFC 2737 Entity MIB RFC 2618 RADIUS Client MIB RFC 2933 IGMP-STD-MIB RFC 3411 SNMP-Frameworks-MIB IEEE 802.1X PAE LLDP MAU-MIB
Layer 3 Function	
IP Interfaces	Max. 8 VLAN interfaces
Routing Table  Routing Protocols	Max. 32 routing entries  IPv4 software static routing IPv6 software static routing
Standards Conformance	
Regulatory Compliance	FCC Part 15 Class A, CE
Stability Testing	IEC60068-2-32 (free fall) IEC60068-2-27 (shock) IEC60068-2-6 (vibration)
Standards Compliance	IEEE 802.3 10BASE-T IEEE 802.3u 100BASE-TX/100BASE-FX IEEE 802.3z Gigabit SX/LX IEEE 802.3ab Gigabit 1000T IEEE 802.3x flow control and back pressure IEEE 802.3ad port trunk with LACP IEEE 802.1D Spanning Tree Protocol IEEE 802.1w Rapid Spanning Tree Protocol IEEE 802.1s Multiple Spanning Tree Protocol IEEE 802.1p Class of Service IEEE 802.1Q VLAN tagging IEEE 802.1x Port Authentication Network Control IEEE 802.1ab LLDP



Standards Compliance	IEEE 802.3af Power over Ethernet RFC 768 UDP RFC 793 TFTP RFC 791 IP RFC 792 ICMP RFC 2068 HTTP RFC 1112 IGMP v1 RFC 2236 IGMP v2
Environment	
Operating Temperature	-40 ~ 75 degrees C
Storage Temperature	-40 ~ 85 degrees C
Humidity	5 ~ 95% (non-condensing)





# **Ordering Information**

IGS-10020PT

Industrial 8-Port 10/100/1000T 802.3af PoE + 2 100/1000X SFP Managed Switch (-40 $\sim$ 75 Degrees C)

### Available Modules for IGS-10020PT

#### • 1000Mbps SFP transceiver modules

MGB-GT	SFP-Port 1000BASE-T Module
MGB-SX	SFP-Port 1000BASE-SX mini-GBIC module - 550m
MGB-SX2	SFP-Port 1000BASE-SX mini-GBIC module - 2km
MGB-LX	SFP-Port 1000BASE-LX mini-GBIC module - 10km
MGB-L30	SFP-Port 1000BASE-LX mini-GBIC module - 30km
MGB-L50	SFP-Port 1000BASE-LX mini-GBIC module - 50km
MGB-L70	SFP-Port 1000BASE-LX mini-GBIC module - 70km
MGB-L120	SFP-Port 1000BASE-LX mini-GBIC module - 120km
MGB-LA10	SFP-Port 1000BASE-LX (WDM,TX:1310nm) mini-GBIC module - 10km
MGB-LB10	SFP-Port 1000BASE-LX (WDM,TX:1550nm) mini-GBIC module - 10km
MGB-LA20	SFP-Port 1000BASE-LX (WDM,TX:1310nm) mini-GBIC module - 20km
MGB-LB20	SFP-Port 1000BASE-LX (WDM,TX:1550nm) mini-GBIC module - 20km
MGB-LA40	SFP-Port 1000BASE-LX (WDM,TX:1310nm) mini-GBIC module - 40km
MGB-LB40	SFP-Port 1000BASE-LX (WDM,TX:1550nm) mini-GBIC module - 40km
MGB-TSX	SFP-Port 1000BASE-SX mini-GBIC module - 550m (-40 ~ 75 degrees C)
MGB-TLX	SFP-Port 1000BASE-LX mini-GBIC module - 10km (-40 ~ 75 degrees C)
MGB-TL30	SFP-Port 1000BASE-LX mini-GBIC module - 30km (-40 ~ 75 degrees C)
MGB-TL70	SFP-Port 1000BASE-LX mini-GBIC module - 70km (-40 ~ 75 degrees C)

#### • 100Mbps SFP transceiver modules

MFB-FX	SFP-Port 100BASE-FX Transceiver (1310nm) - 2km
MFB-F20	SFP-Port 100BASE-FX Transceiver (1310nm) - 20km
MFB-F40	SFP-Port 100BASE-FX Transceiver (1310nm) - 40km
MFB-F60	SFP-Port 100BASE-FX Transceiver (1310nm) - 60km
MFB-FA20	SFP-Port 100BASE-BX Transceiver (WDM,TX:1310nm) - 20km
MFB-FB20	SFP-Port 100BASE-BX Transceiver (WDM,TX:1550nm) - 20km
MFB-TFX	SFP-Port 100BASE-FX Transceiver (1310nm) - 2km (-40 ~ 75 degrees C)
MFB-TF20	SFP-Port 100BASE-FX Transceiver (1310nm) - 20km (-40 ~ 75 degrees C)

Tel: 886-2-2219-9518 Email: sales@planet.com.tw Fax: 886-2-2219-9528 www.planet.com.tw

