

Industrial Renewable Power 5-Port Gigabit Managed Switch/Router with 4-Port 802.3at PoE+



Industry-leading Integration of PoE Technology and Renewable Power System

PLANET's newly-launched Renewable Energy Industrial 802.3at PoE Managed Ethernet Switch, BSP-360, is designed for deploying a surveillance or wireless network and remotely monitoring and managing the IP-based devices. Based on its green technology, the BSP-360 can be charged by the inexhaustible and natural source of energy, such as solar, wind and hydroelectric power to conserve energy so as to economically power these remote IP cameras and wireless APs, especially used for such expansive applications as dams, forests, deserts, national parks, nature/animal protection areas and highways.

PLANET NMS-360 Network Management Controller can centrally manage up to 512 BSP-360 units and 2,048 PLANET IP cameras via MQTT and ONVIF Protocols. (Please regularly check PLANET website for the latest compatibility list of managed devices.)



MPPT (Maximum Power Point Tracking) Charge Controller

An MPPT (Maximum Power Point Tracker) is an electronic DC to DC converter that optimizes the match between the PV solar panels and the battery bank or utility grid. They convert a higher voltage DC output from solar panels (and a few wind generators) to the lower voltage needed to charge the battery effectively.

Physical Port

- 5-port 10/100/1000BASE-T Gigabit RJ45 copper with 4-port IEEE 802.3at/af PoE injector function (Port 1 to Port 4)
- RJ45 type interface for basic management and setup
- USB type A female for setting file backup and restoration

Power over Ethernet

- Complies with IEEE 802.3at Power over Ethernet Plus endspan PSE
- Backward compatible with IEEE 802.3af Power over Ethernet
- Up to 4 ports of IEEE 802.3af/802.3at devices powered
- · Supports PoE power up to 30 watts for each PoE port
- Auto detects powered device (PD)
- · Circuit protection prevents power interference between ports
- · Remote power feeding up to 100 meters
- PoE management
 - Total PoE power budget control
 - Per port PoE function enable/disable
 - PoE port power feeding priority
 - Per PoE port power limitation
 - PD alive check
 - PoE schedule

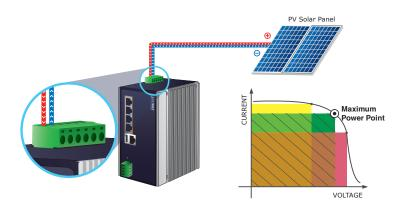
Battery Management

- Battery type option: Nickel-cadmium battery or lead-acid battery
- Easy diagnostic of the system operating status via LED indicator
- · Current battery usage status
- Low voltage cut-off protection: Send alert and cut off power when the battery is low
- Pulse Width Modulation (PWM) protection
 - Reverse current protection to prevent the current circuits from flowing back to the PV panel
 - - Over-current and over-temperature protection
 - Reverse polarity protection (for battery and charging electrodes)

Industrial Case and Installation

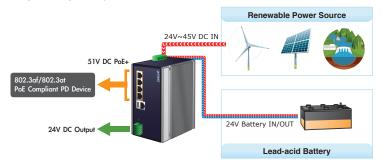
- IP30 aluminum case
- DIN-rail and wall-mounted designs
- Supports -10 to 60 degrees C operating temperature
- Supports ESD 6KV DC Ethernet protection





Zero-Carbon and Stable Power Supply

The nickel-cadmium or lead-acid battery gets recharged by way of the BSP-360 where solar power is sourced. Thus, the BSP-360 will keep powering PD devices without the need of any cabling. Its zero-carbon feature is made possible as the energy the unit gets is renewable. Most importantly, the operation of outdoor wireless IP-based surveillance can be continued into the night as the battery is charged during the day.



Smart Battery Management

The BSP-360 features the following special power management functions:

- Current battery usage status by percentage
- Low voltage cut-off protection

Current Battery Usage Status

The administrator can remotely access the BSP-360 to know the power status of the battery and renewable energy, and the estimated time of power consumption.





- · Redundant power supply
- 24V~45V DC wide power input

Switching

- Hardware-based 10/100Mbps (half/full duplex), 1000Mbps (full duplex), auto-negotiation and auto MDI/MDI-X
- Features Store-and-Forward mode with wire-speed filtering and forwarding rates
- IEEE 802.3x flow control for full duplex operation and back pressure for half duplex operation
- 8K MAC address table size
- · Automatic address learning and address aging

Router

- Internet types: Dynamic IP, static IP, PPPoE, L2TP, PPTP
- · Static and dynamic (RIP1 and 2) routing
- · IP/MAC-based bandwidth control
- Supports Port Forwarding, DMZ, UPnP and Dynamic DNS for various networking applications
- · 802.1d STP and IGMP Proxy

Security

- Port filtering allows which application can access the Internet.
- MAC filtering allows you to include or exclude computers and devices based on their MAC address
- URL filtering allows you to control access to Internet websites in an URL list
- · IP source guard prevents IP spoofing attacks
- DoS attack prevention

Management

- · Switch Management Interface
 - IPv4 Web switch management
 - SNMP v1. v2c
- Static and DHCP for IP address assignment
- · System Maintenance
 - Firmware upload/download via HTTP
 - Configuration upload/download through HTTP
- Hardware-based reset button for system reboot or reset to factory default
- · Network Time Protocol
- SNMP trap for Link Up and Link Down notification
- · Event message logging to remote syslog server
- Supports PLANET ONVIF IP camera and snapshot function
- · PLANET Smart Discovery Utility
- Supports PLANET NMS-360 Network Management Controller



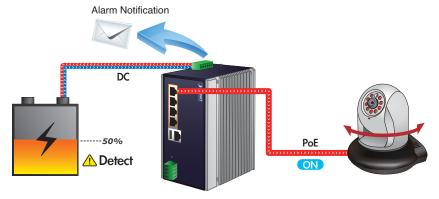
Low Voltage Cut-Off Protection

If the remaining energy is too low to power the network, the system will automatically power off the device to make sure the system works normally, and an alert is then sent to the administrator at the same time.

Status A: Normal Operation



Status B: Middle Battery Capacity



Status C: Low Battery Capacity



Smart PoE PD Management including PLANET ONVIF IP carmera

As it is the managed PoE switch for surveillance, wireless and VoIP networks, the BSP-360 features the following special PoE management functions:

- PD alive check
- Scheduled power recycling
- PoE schedule
- PoE Usage Monitoring

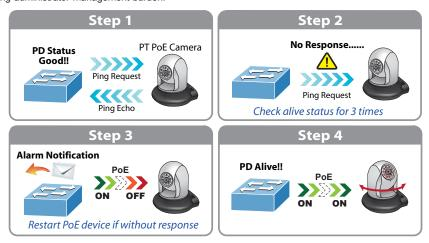
ONVIF management functions:

- Supports PLANET ONVIF IP camera discovery
- A maximum of four PLANET ONVIF IP cameras can be powered by one BSP-360 switch.
- Supports IP camera snapshot function in the LAN.



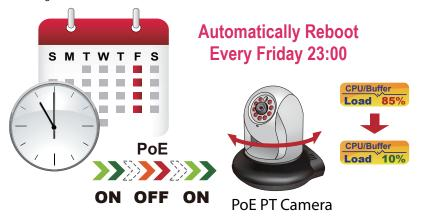
Intelligent Powered Device Alive Check

The BSP-360 can be configured to monitor connected PD (Powered Device) status in real time via ping action. Once the PD stops working and responding, the BSP-360 will resume the PoE port power and bring the PD back to work. It will greatly enhance the network reliability through the PoE port resetting the PD's power source and reducing administrator management burden.



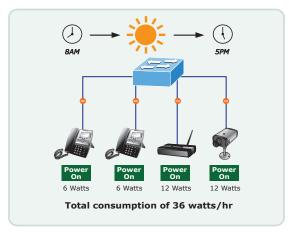
Scheduled Power Recycling

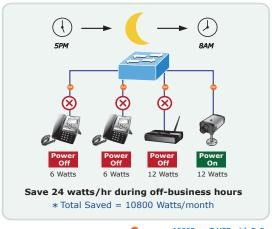
The BSP-360 allows each of the connected PoE IP cameras or PoE wireless access points to reboot at a specific time each week. Therefore, it will reduce the chance of IP camera or AP crash resulting from buffer overflow.



PoE Schedule for Energy Saving

Under the trend of energy saving worldwide and contributing to environmental protection, the BSP-360 can effectively control the power supply besides its capability of giving high watts power. The "PoE schedule" function helps you to enable or disable PoE power feeding for each PoE port during specified time intervals and it is a powerful function to help SMBs or enterprises save power and budget. It also increases security by powering off PDs that should not be in use during non-business hours.








PoE Usage Monitoring and Intelligent LED Indicator for Real-time PoE Usage

Via the power usage chart in the web management interface, the BSP-360 enables the administrator to monitor the status of the power usage of the connected PDs in real time. Thus, it greatly enhances the management efficiency of the facilities. Moreover, the BSP-360 helps users to monitor the current status of PoE power usage easily and efficiently via its advanced LED indication. Called "PoE Power Usage", the front panel of the BSP-360 has three LED indicators of different power usages.



User-friendly and Secure Management

For efficient management, the BSP-360 is equipped with web and SNMP management interfaces. With the built-in web-based management interface, the BSP-360 offers an easy-to-use, platform-independent management and configuration facility. By supporting the standard SNMP, the switch can be managed via any standard management software.



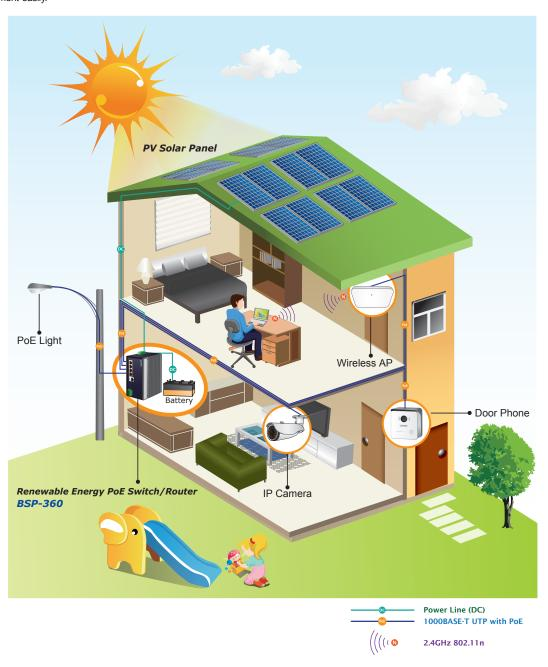
Applications

Solar PoE Power Supply for Long Distance Wireless Surveillance Solution

The BSP-360 PoE Managed Switch can be deployed anywhere in the city where there is no direct AC electricity. With PoE over the Cat5 cable, wireless AP and SFP media converter, you can check the current energy consumption and battery status in your office within the configuration interface of the BSP-360.

SOHO/Home-Use Gigabit Ethernet PoE Network Deployment

With its expanded home-use feature, the BSP-360 Renewable Energy PoE Switch helps SOHO/home users to create an integrated network where power is so easily utilized for transmission of data and video. It integrates IEEE 802.3at PoE technology and renewable power system. The wireless AP and PoE IP camera devices work perfectly with the BSP-360, which injects power through the Ethernet cables, thus helping SOHO/home users to build a cost-effective and reliable PoE network environment easily.

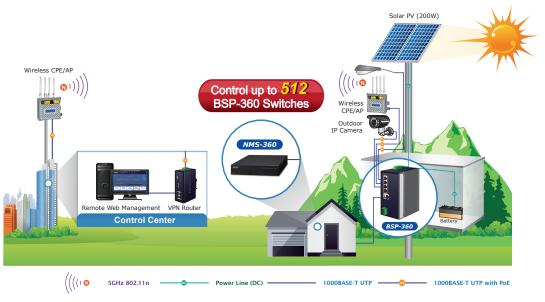




Economical Central Energy Management Solution for SMBs

PLANET NMS-360 Renewable Energy Management Controller allows users to remotely monitor the statuses of the BSP-360-powered devices in real time, including green power status, average power usage, instant PoE usage, and so on. Through the remote web management, the administrator at the headquarters is able to monitor and control those remote powered devices powered by the BSP-360.

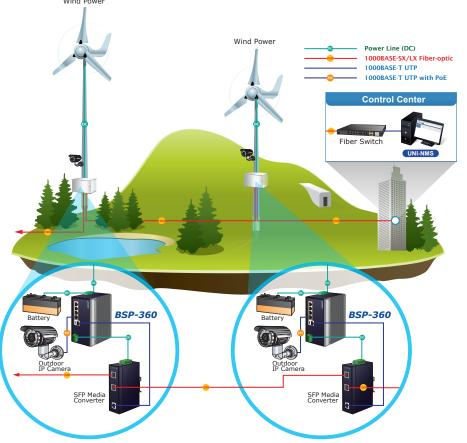
The BSP-360itor and control those remote pf PoE ports allow the administrator to flexibly install PoE wireless APs in remote areas, without worrying about locating extra electric outlets. When functioning with a pair of the wireless transmission units, the BSP-360 Renewable Energy PoE Switch/Router can be efficiently managed from a remote control center.



Extension of Network Deployment with Fiber Media Converter

With the 24VDC out interface, the BSP-360 enables you to supply power to other devices, such as PLANET IGT-905A fiber media converter where high-speed and stable data transmission can be made to a remote core network. It can extend the distance to a maximum of 120 kilometers between the BSP-360 and control center via fiber-optic link.

Wind Power





Specifications

epeemeatione	
Product	BSP-360
Hardware Specifications	
Copper Ports	LAN: 5 10/100/1000Mbps auto MDI/MDI-X RJ45 port (Port 1 to Port 5, bridge mode)
Copper i orto	WAN: 1 10/100/1000Mbps auto MDI/MDI-X RJ45 port (Port 5, gateway mode)
PoE Injector Port	4 ports with 802.3af/802.3at PoE injector function (Port 1 to Port 4)
USB	1 USB Type A female for setting backup
	4 PoE out 51VDC; max. 30 watts per PoE port
Power Output	2 DC out 24@ 1A maximum (four-pin terminal block)
	* The voltage of DC out is based on the battery.
Switch Architecture	Store-and-Forward
Switch Fabric	10Gbps/non-blocking
Switch Throughput@64 bytes	5.95Mpps@64 bytes
MAC Address Table	8K entries
Shared Data Buffer	512Kbit
Flow Control	IEEE 802.3x pause frame for full duplex
Flow Collifor	Back pressure for half duplex
	< 5 sec: System reboot
Reset Button	> 5 sec: Factory default
	3 LEDs for System and Power:
	■ Green: Power
	■ Red: Fault
	■Green: System
	4 LEDs for PoE Copper Ports (Port 1~Port 4):
LED Indicators	■ Green: LNK/ACT
	■ Orange: PoE-in-use
	1 LED for 10/100/1000T Copper Port (Port 5):
	■ Green: LNK/ACT
	3 LEDs for PoE Power Usage (W)
	■ Green: 50, 100 and 120W
0	Removable 6-pin terminal block
Connector	Pin 1/2 for PV panel; Pin 3/4 for alarm; Pin 5/6 for battery
	1 digital output (DO):
A1	Level 0: -24V~2.1V (±0.1V)
Alarm	Level 1: 2.1V~24V (±0.1V)
	Open collector to 24V DC, 100mA max.
De la Barata de la consta	PV in: 24~45V DC
Power Requirements	Battery in/out: 24V DC
	5.04 watts, 17.1BTU (Standby without PoE function)
Power Consumption/ Dissipation	6.96 watts, 23.7 BTU (Full loading without PoE function)
	135.36 watts, 461.5 BTU (Full loading with PoE function)
Dimensions (W x D x H)	89 x 107 x 152 mm
Weight	1026g
ESD Protection	6KV DC
Enclosure	IP30 aluminum case
Installation	DIN-rail kit and wall-mount ear
Power over Ethernet	
PoE Standard	IEEE 802.3af/802.3at Power over Ethernet PSE
PoE Power Supply Type	End-span
D.E.D O. I. I	Per port 51V DC, 275mA. Max. 15.4 watts (IEEE 802.3af)
PoE Power Output	Per port 51V DC, 535mA. Max. 30 watts (IEEE 802.3at)
Power Pin Assignment	1/2 (+), 3/6 (-)
PoE Power Budget	120 watts (PoE consumption + DC out and depending on power input)
Max. Number of Class 2 PDs	4
Max. Number of Class 3 PDs	4
Max. Number of Class 4 PDs	4
Electrical Characteristics	
	24V DC
System Voltage Rating	
System Voltage Rating Maximum Input Current	6A
Maximum Input Current	
	6A
Maximum Input Current Max. Solar Array VOC	6A 60V DC



	100 degrees C (disconnect solar and loading)
High Temperature Shutdown	80 degrees C (reconnect solar and loading)
Battery Charging Characteristics	· · · · · · · · · · · · · · · · · · ·
Charge Algorithm	The design presently uses 'perturb and observe' algorithm for MPP tracking.
Maximum Output Current	6A
Lead Acid Battery	± 60 mV/degrees Celsius for lead acid type batteries; charge cut-off @ 55 degrees C
(Default Setting)	(Temperature compensation baseline@ 25 degrees C)
Float Charge Voltage	DC 27.2V (26.0~30.0V)
Absorption Charge Voltage	DC 29.2V (28.0~32.0V)
LVD (Low Voltage Disconnection)	DC 22.2V (21.0~25.0V)
LVR (Low Voltage Reconnection)	DC 22.4V (23.0~27.0V)
Router Features	
Internet Connection Type	Shares data and Internet access with users, supporting the following internet accesses: PPPoE Dynamic IP Static IP PPTP L2TP
	NAT firewall with SPI (Stateful Packet Inspection)
Firewall	Built-in NAT server supporting Port Forwarding, and DMZ Built-in firewall with IP address/MAC address/Port/ URL filtering Supports ICMP-FLOOD, UDP-FLOOD, TCP-SYN-FLOOD filter, DoS protection
Routing Protocol	Static/Dynamic (RIP1 and 2) routing
VPN Pass-through	PPTP, L2TP, IPSec, IPv6
LAN	Built-in DHCP server supporting static IP address distribution Supports UPnP, Dynamic DNS Supports IGMP Proxy Supports 802.1d STP (Spanning Tree) IP/MAC-based bandwidth control
Management	
Management Interface	Setting up of system/management functions Web firmware upgrade SNMP trap for alarm notification of events
PoE Management	Power limit by consumption and allocation PoE admin mode Per port power schedule Per port power enable/disable Power feeding priority Current per port usage and status Total power consumption PD alive check Scheduled power recycling
Battery Management	Current battery usage status
PLANET ONVIF IP Camera Management	Low voltage cut-off protection Supports PLANET ONVIF IP camera discovery A maximum of four PLANET ONVIF IP cameras can be powered by one BSP-360 switch. Supports IP camera snapshot function in the LAN.
Standards Conformance	
Regulatory Compliance	FCC Part 15 Class A, CE
Standards Compliance	IEEE 802.3 10BASE-T Ethernet IEEE 802.3u 100BASE-TX Fast Ethernet IEEE 802.3ab 1000BASE-T Gigabit Ethernet IEEE 802.3x Flow Control and Back Pressure IEEE 802.1D Spanning Tree Protocol IEEE 802.3af Power over Ethernet IEEE 802.3at Power over Ethernet Plus RFC 768: UDP RFC 791: IP RFC 2068 HTTP
	RFC 1157: SNMP v1 RFC 1902: SNMP v2c RFC 5424: Syslog



Environments	
Operating	Temperature: -10 ~ 60 degrees C Relative Humidity: 5 ~ 95% (non-condensing)
Storage	Temperature: -10 ~ 70 degrees C Relative Humidity: 5 ~ 95% (non-condensing)

Ordering Information

BSP-360 Industrial Renewable Power 5-Port Gigabit Managed Switch with 4-Port 802.3at PoE+	
---	--

Related PoE Products

ICA-3250	1080p IR Bullet PoE IP Camera
ICA-4250	1080p IR Dome PoE IP Camera
WBS-202N	2.4GHz 802.11n 300Mbps Outdoor Wireless CPE
WBS-502N	5GHz 802.11n 300Mbps Outdoor Wireless CPE
WAP-552N	5GHz 802.11a/n 300Mbps Outdoor Wireless AP (IP67, 802.3af/at PoE, 2 x N-type Connector)
WAP-252N	2.4GHz 802.11n 300Mbps Outdoor Wireless AP (IP67, 802.3af/at PoE, 2 x N-type Connector)
WDAP-802AC	1200Mbps Dual Band 802.11ac Outdoor Wireless AP (IP68, 802.3at PoE+, 4 x N-type Connector)
NMS-360	Renewable Energy Management Controller 512 nodes, 5 10/100/1000T LAN Ports
NMS-360V-10	Renewable Energy Management Controller with 10" LCD Touch Screen 512 nodes, 2 10/100/1000T LAN Ports
NMS-360V-12	Renewable Energy Management Controller with 12" LCD Touch Screen 512 nodes, 2 10/100/1000T LAN Ports
NMS-500	Enterprise-class Universal Network Management Controller 500 nodes, 5 10/100/1000T LAN Ports
NMS-1000-10	Universal Network Management Controller with 10" LCD Touch Screen 1024 nodes, 2 10/100/1000T LAN Ports
NMS-1000-12	Universal Network Management Controller with 12" LCD Touch Screen 1024 nodes, 2 10/100/1000T LAN Ports

Email: sales@planet.com.tw

Fax: 886-2-2219-9528 www.planet.com.tw

