

## GS-5220-16T2XV(R) GS-5220-24T4XV(R)


# L2+ 16-/24-Port 10/100/1000T + 2-/4-Port 10G SFP+ Managed Ethernet Switch with LCD Touch Screen



#### IPv6 Routing and 10G Ethernet Switch Solutions for SMBs

PLANET GS-5220-16T2XV(R) and GS-5220-24T4XV(R) Layer 2+ Managed Gigabit Switches with LCD Touch Screen support both IPv4 and IPv6 protocols and hardware Layer 3 static routing capability, and provide 16/24 10/100/1000Mbps Gigabit Ethernet ports and 2/4 10Gigabit SFP+ uplink slots. The GS-5220 series can handle extremely large amounts of data in a secure topology linking to a data center/service provider backbone or high capacity servers. They can work with a 10Gbps SFP+ server adapter to help SMBs build the 10Gbps Ethernet network providing 10Gbps NAS (Network Attached Storage) or heavy transmission of video streaming service at an affordable price.





### **Physical Port**

- 16/24 10/100/1000BASE-T Gigabit RJ45 copper ports
- 2/4 10GBASE-SR/LR SFP+ slots, compatible with 1000BASE-SX/LX/BX SFP
- RJ45 console interface for switch basic management and setup

#### Layer 2 Features

- Prevents packet loss with back pressure (half-duplex) and IEEE 802.3x pause frame flow control (full-duplex)
- High performance of Store-and-Forward architecture and runt/CRC filtering eliminates erroneous packets to optimize the network bandwidth
- Storm Control support
  - Broadcast/Multicast/Unknown unicast
- Supports VLAN
  - IEEE 802.1Q tagged VLAN
  - Up to 255 VLANs groups, out of 4094 VLAN IDs
  - Supports provider bridging (VLAN Q-in-Q, IEEE 802.1ad)
  - Private VLAN Edge (PVE)
  - Protocol-based VLAN
  - MAC-based VLAN
  - Voice VLAN
- Supports Spanning Tree Protocol
  - IEEE 802.1D Spanning Tree Protocol
  - EEE 802.1w Rapid Spanning Tree Protocol
  - IEEE 802.1s Multiple Spanning Tree Protocol, spanning tree by VLAN
  - BPDU Guard
- Supports Link Aggregation
  - 802.3ad Link Aggregation Control Protocol (LACP)
  - Cisco ether-channel (static trunk)
  - Maximum 14 trunk groups, up to 4 ports per trunk group (GS-5220-24T4XV(R))
  - Up to 80Gbps bandwidth (full duplex mode, GS-5220-24T4XV(R))
  - Maximum 9 trunk groups, up to 2 ports per trunk group (GS-5220-16T2XV(R))
  - Up to 40Gbps bandwidth (full duplex mode, GS-5220-16T2XV(R))
  - Provides port mirror (many-to-1)
  - Port mirroring to monitor the incoming or outgoing traffic on a particular port



#### Cybersecurity Network Solution to Minimize Security Risks

The new generation of GS-5220 series has the cybersecurity feature to protect the switch management and enhance the security for mission-critical network without extra deployment cost and effort. The GS-5220 series expand its memory and upgrades the kernel of SSH and SSL protocols to provide strong protection against advanced threats. It includes a range of cybersecurity features such as DHCP Snooping, IP Source Guard, ARP Inspection Protection, 802.1x port-based and MAC-based network access control, RADIUS and TACACS+ user accounts management, SNMPv3 authentication, and so on to complement it as an allsecurity solution. The network administrator can now construct highly-secure corporate networks with considerably less time and effort than before.

#### Intuitive LCD Control

The GS-5220 series comes with an intuitive touch panel on its front panel to facilitate the Ethernet management to greatly promote management efficiency in large-scale networks, such as enterprises, hotels, shopping malls, government buildings, and other public areas. It also features the following special management and status functions:

- IP address, VLAN and QoS configuration
- Port management and status, and SFP information
- Troubleshooting: Cable diagnostic and remote IP ping
- Maintenance: Reboot, factory default and save configuration



#### Redundant Ring, Fast Recovery for Critical Network Applications

The GS-5220 series supports redundant ring technology and features strong, rapid self-recovery capability to prevent interruptions and external intrusions. It incorporates advanced ITU-T G.8032 ERPS (Ethernet Ring Protection Switching) technology, 802.1s Multiple Spanning Tree Protocol (MSTP), and dual power input system into customer's industrial automation network to enhance system reliability and uptime in harsh factory environments. In a certain simple ring network, the recovery time of data link can be as fast as 20ms.

- · Loop protection to avoid broadcast loops
- · Supports ERPS (Ethernet Ring Protection Switching)

#### Layer 3 Features

- · IP interfaces (Max. 128 VLAN interfaces)
- · Routing table (Max. 128 routing entries)
- Routing Protocols (IPv4/IPv6 hardware static routing)

#### Quality of Service

- Ingress Shaper and Egress Rate Limit per port bandwidth control
- · 8 priority queues on all switch ports
- Traffic classification
  - IEEE 802.1p CoS
  - TOS/DSCP/IP precedence of IPv4/IPv6 packets
  - IP TCP/UDP port number
  - Typical network application
- Strict priority and Weighted Round Robin (WRR) CoS policies
- · Supports QoS and In/Out bandwidth control on each port
- · Traffic-policing on the switch port
- DSCP remarking

#### **Multicast**

- · Supports IGMP snooping v1, v2 and v3
- · Supports MLD snooping v1 and v2
- · Querier mode support
- IGMP snooping port filtering
- · MLD snooping port filtering
- Multicast VLAN Registration (MVR) support

#### Security

- Authentication
  - IEEE 802.1x port-based/MAC-based network access authentication
  - Built-in RADIUS client to cooperate with the RADIUS servers
  - TACACS+ login users access authentication
  - RADIUS/TACACS+ users access authentication
- Access Control List
  - IP-based Access Control List (ACL)
  - MAC-based Access Control List
- · Source MAC/IP address binding
- **DHCP Snooping** to filter untrusted DHCP messages
- Dynamic ARP Inspection discards ARP packets with invalid MAC address to IP address binding
- IP Source Guard prevents IP spoofing attacks
- IP address access management to prevent unauthorized intruder





#### Cost-effective 10Gbps Uplink Capacity

10G Ethemet is a big leap in the evolution of Ethemet. The 2/4 10G SFP+ slots of the GS-5220 series supports **dual-speed 10GBASE-SR/LR or 1000BASE-SX/LX**, meaning the administrator now can flexibly choose the suitable SFP/SFP+ transceiver according to the transmission distance or the transmission speed required to extend the network efficiently. They greatly support SMB network to achieve the maximum performance of 10Gbps in a cost-effective way because the 10GbE interface usually could be available in Layer 3 Switch but Layer 3 Switch could be too expensive to SMBs.

#### Redundant AC/DC Power Supply to Ensure Continuous Operation

The GS-5220-16T2XVR and GS-5220-24T4XVR are particularly equipped with one 100~240V AC power supply unit and one 36~60V DC power supply unit to provide an enhanced reliable and scalable redundant power supply. The continuous power system is specifically designed to fulfill the demands of high-tech facilities requiring the highest power integrity. With the 36~60V DC power supply, the GS-5220-16T2XVR and GS-5220-24T4XVR are able to act as a telecom-level device that can be located in the electronic room.



#### Management

- IPv4 and IPv6 dual stack management
- Switch Management Interfaces
  - Console/Telnet Command Line Interface
  - Web switch management
  - SNMP v1, v2c, and v3 switch management
  - SSH/SSL secure access
  - 2.4-inch color LCD touch screen
  - Four RMON groups (history, statistics, alarms, and events)
- IPv6 IP address/NTP/DNS management
- Built-in Trivial File Transfer Protocol (TFTP) client
- · BOOTP and DHCP for IP address assignment
- System Maintenance
  - Firmware upload/download via HTTP/TFTP
  - Reset button for system reboot or reset to factory default
     Dual images
  - Duar image
- DHCP Relay
- DHCP Option 82
- User Privilege levels control
- NTP (Network Time Protocol)
- Link Layer Discovery Protocol (LLDP) and LLDP-MED
- Network Diagnostic
  - CMPv6/ICMPv4 remote ping
  - Cable diagnostic technology provides the mechanism to detect and report potential cabling issues
- SFP-DDM (Digital Diagnostic Monitor)
- · SMTP/Syslog remote alarm
- · SNMP trap for interface Link Up and Link Down notification
- · System Log
- · Reset button for system reboot or reset to factory default
- PLANET Smart Discovery Utility for deployment management

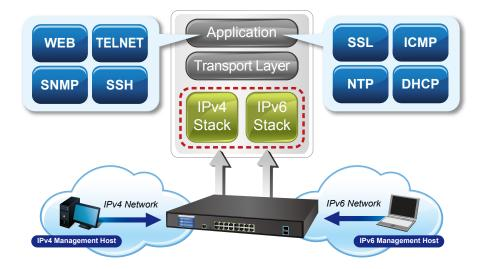
### Redundant Power System (GS-5220-16T2XVR/GS-5220-24T4XVR)

- Redundant 100~240V AC/36-60V DC dual power
- · Active-active redundant power failure protection
- · Backup of catastrophic power failure on one supply
- · Fault tolerance and resilience

#### Solution for IPv6 Networking

With the IPv6/IPv4 dual stack and other management functions with user-friendly interfaces, the GS-5220 series is the best choice for IP surveillance, VoIP and wireless service providers to deploy the IPv6 network. More importantly, they help SMBs upgrade their network infrastructures to the IPv6 era without any monetary investment.





#### IPv4/IPv6 VLAN Routing for Secure and Flexible Management

To help customers stay on top of their businesses, the GS-5220 switch series not only provides ultra high transmission performance and excellent Layer 2 technologies, but also offers IPv4/IPv6 VLAN routing feature which allows to cross over different VLANs and different IP addresses for the purpose of having a highly-secure, flexible management and simpler networking application.

#### Robust Layer 2 Features

The GS-5220 series can be programmed for advanced switch management functions, such as dynamic port link aggregation, **Q-in-Q VLAN**, **Multiple Spanning Tree Protocol (MSTP)**, Layer 2/4 QoS, bandwidth control and **IGMP/MLD snooping**. The GS-5220 series allows the operation of a high-speed trunk combining multiple ports. It consists of a maximum of 9 trunk groups with 2 ports for each group, and supports connection fail-over as well.



#### Powerful Security

The GS-5220 series offers a comprehensive Layer 2 to Layer 4 access control list (ACL) for enforcing security to the edge. It can be used to restrict to network access by denying packets based on source and destination IP address, TCP/UDP port number or defined typical network applications. Its protection mechanism also comprises 802.1x Port-based and MAC-based user and device authentication. With the private VLAN function, communication between edge ports can be prevented to ensure user privacy.

#### Enhanced Security and Traffic Control

The GS-5220 series also provides **DHCP Snooping**, **IP Source Guard and Dynamic ARP Inspection** functions to prevent IP snooping from attack and discard ARP packets with invalid MAC address. The network administrator can now construct highly-secure corporate networks with considerably less time and effort than before.

#### SMTP/SNMP Trap Event Alert

The GS-5220 series provide event alert function to help to diagnose the abnormal device owing to whether or not there is a break of the network connection, or the rebooting response.



#### User-friendly Secure Management

For efficient management, the GS-5220 managed switch series is equipped with console, web and SNMP management interfaces. With the built-in webbased management interface, the GS-5220 series offers an easy-to-use, platform independent management and configuration facility. The GS-5220 series supports SNMP and it can be managed via any management software based on the standard SNMP v1 or v2 Protocol. For reducing product learning time, the GS-5220 series offers **Cisco-like command** via Telnet or console port and customer doesn't need to learn new command from these switches. Moreover, the GS-5220 series offers the remotely secure management by supporting **SSH**, **SSL** and **SNMP v3** connection where the packet content can be encrypted at each session.



#### Intelligent SFP/SFP+ Diagnosis Mechanism

The series supports SFP-DDM (Digital Diagnostic Monitor) function that greatly helps network administrator to easily monitor real-time parameters of the SFP and SFP+ transceivers, such as optical output power, optical input power, temperature, laser bias current, and transceiver supply voltage.

## Digital Diagnostic Monitor (DDM)

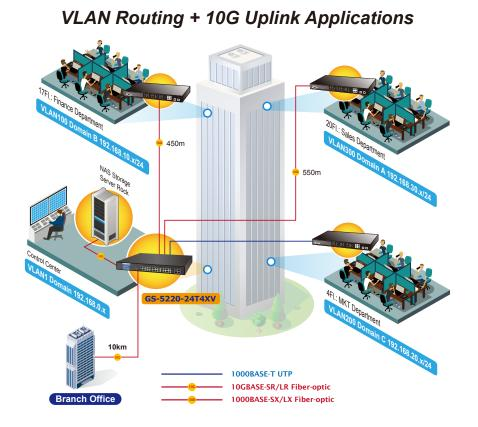




# Applications

### Layer 2+ VLAN Static Routing and 10G Uplink Application

With the built-in robust IPv4 / IPv6 Layer 3 traffic routing protocols, the GS-5220 series ensures reliable routing between VLANs and network segments. The routing protocols can be applied by VLAN interface with up to 128 routing entries. The GS-5220 series is certainly a cost-effective and ideal solution for enterprises.





# Specifications

Product	GS-5220-16T2XV	GS-5220-16T2XVR	GS-5220-24T4XV	GS-5220-24T4XVR	
Hardware Specifications					
Copper Ports	16 10/100/1000BASE-T RJ45		24 10/100/1000BASE-T RJ45		
SFP+ Slots		2 10GBASE-SR/LR SFP+ interfaces (Port-17 to Port-18) Compatible with 1000BASE-SX/LX/BX SFP transceiver		4 10GBASE-SR/LR SFP+ interfaces (Port-25 to Port-28) Compatible with 1000BASE-SX/LX/BX SFP transceiver	
Console	1 x RS232-to-RJ45 serial por	1 x RS232-to-RJ45 serial port (115200, 8, N, 1)			
Switch Architecture	Store-and-Forward	Store-and-Forward			
Switch Fabric	72Gbps/non-blocking		128Gbps/non-blocking		
Throughput	53.57Mpps@64Bytes		95.23Mpps@64Bytes		
Address Table	16K entries, automatic source	16K entries, automatic source address learning and aging			
Shared Data Buffer	32M bits				
Flow Control		IEEE 802.3x pause frame for full-duplex Back pressure for half-duplex			
Jumbo Frame	10K bytes				
Reset Button	< 5 sec: System reboot > 5 sec: Factory default	< 5 sec: System reboot			
Dimensions (W x D x H)	440 x 300 x 56 mm, 1.25U he	eight			
Weight	3.5kg	3.6kg	3.7kg	3.8kg	
LED	Ring (Green) Ethernet Interfaces (Port-1 to 1000 LNK/ACT (Green), 10/1	SYS (Green) AC/PWR (Green) DC (Green) (GS-5220-16T2XVR Only) Ring (Green) Ethernet Interfaces (Port-1 to Port-16): 1000 LNK/ACT (Green), 10/100 LNK/ACT (Orange) 1/10G SFP+ Interfaces (Port-17 to Port-18):		System: SYS (Green) AC/PWR (Green) DC (Green) (GS-5220-24T4XVR Only) Ring (Green) Ethernet Interfaces (Port-1 to Port-24): 1000 LNK/ACT (Green), 10/100 LNK/ACT (Orange) 1/10G SFP+ Interfaces (Port-25 to Port-28): 1G (Green), 10G (Orange)	
Power Consumption	Max. 25.5 watts/87.01 BTU	AC: Max. 26 watts/88.72 BTU DC: Max. 24.9 watts/84.96 BTU	Max. 35.1 watts/119.77 BTU	AC: Max. 35.3 watts/120.45 BTU DC: Max. 33.3 watts/113.62 BTU	
Power Requirements – AC	AC 100~240V, 50/60Hz, 2A		AC 100~240V, 50/60Hz, 2A		
Power Requirements – DC		DC 36~60V, 1.5A	-	DC 36~60V, 1.5A	
ESD Protection	6KV DC				
Fan	1		2		
Layer 2 Management Functions					
Port Configuration	Port disable/enable Auto-negotiation 10/100/1000 Flow control disable/enable	Auto-negotiation 10/100/1000Mbps full and half duplex mode selection			
Port Status		Display each port's speed duplex mode, link status, flow control status, auto-negotiation status, trunk status			
Port Mirroring	TX/RX/Both Many-to-1 monitor	TX/RX/Both			
VLAN	· •	802.1Q tagged-based VLAN Q-in-Q tunneling Private VLAN Edge (PVE) MAC-based VLAN Protocol-based VLAN			
Link Aggregation	IEEE 802.3ad LACP/static tru	IEEE 802.3ad LACP/static trunk 9 groups with 2 port per trunk			
Spanning Tree Protocol	IEEE 802.1w Rapid Spanning	IEEE 802.1D Spanning Tree Protocol (STP) IEEE 802.1w Rapid Spanning Tree Protocol (RSTP) IEEE 802.1s Multiple Spanning Tree Protocol (MSTP)			
QoS	Traffic classification based, st 8-level priority for switching: - Port number - 802.1p priority - 802.1Q VLAN tag - DSCP/ToS field in IP packe				




Biddle Stacong     GMP (VaXA) anonpau, up b 285 multical groups       ML D (An Quarter mode support     MD (VAXA) anonpau, up b 285 multical groups       ML D (An Quarter mode support     Phased ACLMAC-Staced ACL       Biddocten Control List     UP based ACLMAC-Staced ACL       Biddocten Control     Improve Support			
NULD Storging         NLD quefier mode support           Access Control List         Phease ACL/MACCessed ACL           Bandwidth Control         Pre port bandwidth Control           Brandwidth Control         Pre port bandwidth Control           Pre port bandwidth Control         Pre port bandwidth Control           Pre port bandwidth Control         Pre port bandwidth Control           Private Control         Nut. 184 Nut Niethfondos           Routing Table         Nut. 184 Nut Niethfondos           Routing Table         Control List           Management         Control Protocols           Strukting Table         Profit 203 NBH Protocols	IGMP Snooping		
Acces Control List         Up to 25 envices           Bandwidth Control         Per port bandwidth control ingress: 100Kkps-1000Kkps           Egress: 100Kkps-1000Kkps         Egress: 100Kkps-1000Kkps           Mandemitter         Max: 128 vulktps-1000Kkps           Routing Trabuctons         Max: 128 vulktps-1000Kkps           Management         Max: 128 vulktps-1000Kkps           Bask Management Interfaces         Console: Tenel: Web browser: SNMP V1, v2; 2.4-Inch color LCD bouch screen           Secure Management Interfaces         Secure Management Interfaces           Secure Management Interfaces         Secure	MLD Snooping		
Bandwith Control       Improve 1000Mbps Exproves 1000Mbps Expression 1	Access Control List		
Pietenices         Max. 128 VLAN interfaces           Routing Table         Max. 128 VLAN interfaces           Routing Protocols         Piek Nardware static routing           Management         Environment           Baic Management Interfaces         Conside, Teinet, Web towser, SNMP V1, Vzc. 24 inch color LCD town is screen           Scrue Management Interfaces         SSH, SSL, SNMP V3           RFC 1213 MB-11         RFC 1233 MB-11           RFC 2028 Fibrerie MB         RFC 2028 Fibrerie MB           RFC 2028 Fibrerie MB         RFC 2028 Fibrerie MB <t< td=""><td>Bandwidth Control</td><td colspan="2">Ingress: 100Kbps~1000Mbps</td></t<>	Bandwidth Control	Ingress: 100Kbps~1000Mbps	
Routing Teble     Max. 128 routing entries       Routing Protocols     IP-A hardware state routing imped hardware state routing imped hardware state routing       Batel Amagement Batel Amagement Interfaces     Conside: Tehnet: Web browser; SNAP v1, v2c; 24-inch color LCD touch screen       Socure Management Interfaces     SFI. SSL, SNAP v3       Rec 1213 MB-II RFC 1233 MB-II RFC 1233 MB-II RFC 2335 Interface MIB RFC 2353 Interface MIB RFC 2353 Interface MIB RFC 2353 Interface MIB RFC 2353 ISAN-STD.MIB RFC 2353 ISAN-STD.MIB RFC 2353 ISAN-STD.MIB RFC 2431 SINUP Famework-MB RFC 2431 SINUP Famework-MB RFC 2432 IP-Forward MIB RFC 2433 ISAN-STD.MIB RFC 2432 IP-Forward MIB RFC 2433 ISAN-STD.MIB RFC 2431 ISAN-STD.MIB RFC 2431 ISAN-STD.MIB RFC 2431 ISAN-STD.MIB RFC 2430 IP-Forward MIB RFC 2330 IDAR-SFC 1000 IE-E IE-E 02.3 No Context IP-FORODOI IE-E 02.3 No Conte	Layer 3 Functions		
Routing Producois         Prob hardware static routing Prob hardware static routing           Management I Basic Management Interfaces         Console: Tenet; Web browser; SNMP v1, v2; 2.4-inch color LCD touch screen           Secure Management Interfaces         SSH, SS, IS, SMP v3           Secure Management Interfaces         SSH, SS, IS, SMP v3           Secure Management Interfaces         SSH, SS, IS, SMP v3           SNMP Milss         RFC 213 Mil-H RFC 2438 Drev Mills RFC 2385 Drev Mills RFC 2385 Drev Mills RFC 2385 CMON Mills (Groups 1, 2, 3 and 9) RFC 2375 Enety Mills RFC 2385 CMON Mills (Groups 1, 2, 3 and 9) RFC 2375 Enety Mills RFC 2383 DrAMP STAMB RFC 2383 DrAMP	IP Interfaces	Max. 128 VLAN interfaces	
Routing Protocols         Production of the interfaces           Back Management Interfaces         Schuster, Tahet, Web browser, SNMP V1, V2; 2.4-Inch color LCD buch screen           Secure Management Interfaces         SRP 1213 MB-11           RFC 1213 MB-11         RFC 1213 MB-11           RFC 1231 RMD-143         RFC 1231 RMD-14           RFC 2235 Interface MB         RFC 2235 Interface MB           RFC 2235 Interface MB         RFC 2231 RMD/N MB (Groups 1, 2, 3 and 9)           RFC 2235 Interface MB         RFC 2231 RMD/N MB (Groups 1, 2, 3 and 9)           RFC 2235 Interface MB         RFC 2231 RMD/N MB (Groups 1, 2, 3 and 9)           RFC 2231 RMMD/MB         RFC 2231 RMMP-Famework-MB           RFC 2231 RMMP-Famework-MB         RFC 2231 RMM-Famework-MB           RFC 2232 IN MAN-Famework-MB         RFC 2232 IN MAN-Famework-MB           RFC 2232 IN CARASET TUBERS         RFC 2233 INMMP-Famework-MB           RFC 2432 IN Forward MB         RFC 2432 IN Forward MB           RFC 2432 IN Forward MB         RFC 2432 IN Forward MB           RFC 2432 IN Forward MB         RFC 2432 IN Forward MB           RFC 2432 IN Forward MB         RFC 2432 IN Forward MB           RFC 2432 IN Forward MB         RFC 2432 IN Forward MB           RFC 2432 IN Forward MB         RFC 2432 IN Forward MB           RFC 2432 IN Forward MB         RFC 2430	Routing Table	Max. 128 routing entries	
Basic Management Interfaces     Cancele: Teintet: Web browser: SNMP V1, V2c; 2.4-inch color LCD buch screen       Secure Management Interfaces     SSH, SSL, SMMP V3       RFC 1213 MIB1     RFC 1213 MIB1       RFC 1213 MIB1     RFC 1213 MIB1       RFC 1213 MIB1     RFC 1203 MIB1       RFC 1213 MIB1     RFC 1203 Final MIB       RFC 2203 Final Schemet MIB     RFC 2203 Final MIB       RFC 2203 Final MIB     RFC 2203 Final MIB       RFC 2403 Final MIB     RFC 2403 Final MIB       RFC 2403 Final MIB     RFC 2400 MIB       RFC 2400 Fin	Routing Protocols	-	
Secure Management Interfaces     SH, SEL, SMM P v3       Ref C 1213 MB-10     RFC 1213 MB-10       RFC 1213 MB-10     RFC 1213 MB-10       RFC 7683 Enheret MB     RFC 7683 Enheret MB       RFC 2026 Enher-Luk MB     RFC 2027 Teitly MB       RFC 2027 Teitly MB     RFC 2028 GHAP-STX-MB       RFC 2028 GHAP-STX-MB     RFC 2028 GHAP-STX-MB       RFC 2028 GHAP-STX-MB     RFC 2023 GHAP-STX-MB       RFC 2028 GHAP-STX-MB     RFC 2023 GHAP-STX-MB       RFC 2023 GHAP-STX-MB     RFC 2023 GHAP-ST       RFC 2023 GHAP-ST     RFC 2023 GHAP-ST    <	Management		
SNMP MIBs       RFC 123 MIB-II         RFC 123 Enterative MIB       RFC 1235 Enterative MIB         RFC 2355 Enterative MIB       RFC 2375 Enterative MIB         RFC 2375 Enterative MIB       RFC 2375 Enterative MIB         RFC 2383 IF AMIB       RFC 2383 IF AMIB         RFC 2373 IF AMIB       RFC 2375 Charametoria-AMIB         RFC 2375 IC APart 15 Class A, Cle       ILDP         Regulatory Compliance       IEEE 802.1 PAC         IEEE 802.2 In Your AMIBAR       IEEE 802.2 In Your AMIBAR         IEEE 802.2 In Volta AMIBAR       IEEE 802.2 In Your AMIBAR         IEEE 802.2 In Volta AMIBAR       IEEE 802.2 In Your AMIBAR <td< td=""><td>Basic Management Interfaces</td><td>Console; Telnet; Web browser; SNMP v1, v2c; 2.4-inch color LCD touch screen</td></td<>	Basic Management Interfaces	Console; Telnet; Web browser; SNMP v1, v2c; 2.4-inch color LCD touch screen	
SIMP MIBs       RFC 123 MIB-II         RFC 123 Enternation MIB       RFC 123 Enternation MIB         RFC 2035 Enteractuse MIB       RFC 2035 Enteractuse MIB         RFC 2035 IF-MIB       RFC 2033 IF-MIB         RFC 2035 IF-MIB       RFC 2035 IF-MIB         RFC 2035 IF-MIB       IEEE 802.1 PAC         IEEE 802.1 PAC       IEEE 802.1 PAC	Secure Management Interfaces	SSH, SSL, SNMP v3	
Standards Conformance         Regulatory Compliance       FCC Part 15 Class A, CE         IEEE 802.3 10BASE-T       IEEE 802.3 10BASE-TX/10BASE-FX         IEEE 802.3a 0 Globi SEthernet       IEEE 802.3a Glogabit SVLX         IEEE 802.3a Glogabit SVLX       IEEE 802.3a Glogabit SVLX         IEEE 802.1 D Spanning Tree Protocol       IEEE 802.1 W Rapid Spanning Tree Protocol         IEEE 802.1 VLAN lagging       IEEE 802.1 VLAN lagging         Standards Compliance       IEEE 802.1 P Class of Service         IEEE 802.1 VLAN lagging       IEEE 802.1 P Class of Service         IEEE 802.1 P A Luthentication Network Control       IEEE 802.1 P Class of Service         IEEE 802.1 P Class of Service       IEEE 802.1 P Class of Service         IEEE 802.1 P Class of Service       IEEE 802.1 P Class of Service         IEEE 802.1 P Class of Service       IEEE 802.1 P Class of Service         IEEE 802.1 P Class of Service       IEEE 802.1 P Class of Service         IEEE 802.1 P Class of Service       IEEE 802.1 P Class of Service         IEEE 802.1 P Class of Service       IEEE 802.1 P Class of Service         RFC 763 UDP       RFC 763 UDP     <	SNMP MIBs	RFC 1493 Bridge MIB RFC 1643 Ethernet MIB RFC 2863 Interface MIB RFC 2865 Ether-Like MIB RFC 2819 RMON MIB (Groups 1, 2, 3 and 9) RFC 2737 Entity MIB RFC 2618 RADIUS Client MIB RFC 2618 RADIUS Client MIB RFC 2863 IF-MIB RFC 2933 IGMP-STD-MIB RFC 3411 SNMP-Frameworks-MIB RFC 4292 IP Forward MIB RFC 4293 IP MIB RFC 4293 IP MIB RFC 4836 MAU-MIB IEEE 802.1X PAE	
Regulatory Compliance       FCC Part 15 Class A, CE         IEEE 802.3 10BASE-T       IEEE 802.3 (c)BASE-TX/100BASE-FX         IEEE 802.3 (c)gabl SXLX       IEEE 802.3 (c)gabl SXLX         IEEE 802.1 (c)gabl SXLX       IEEE 802.1 (c)gabl SXLX         IEEE 802.1 (c)gabl SXLX       IEEE 802.1 (c)gabl SXLX         IEEE 802.1 (c)gabl SXLX       IEEE 802.1 (c)gabl SXLX         IEEE 802.1 (c) LVAI tagging       Tree Protocol         IEEE 802.1 (c) LVAI tagging       Tree Protocol         IEEE 802.1 (c) LVAI tagging       RC 768 UDP         RC 781 IP       RC 781 IP         RC 782 ICMP       RC 781 IP         RC 782 ICMP       RC 783 IGMP v3         RC 783 IGMP v3       RC 736 IGMP v3         RC 737 IMID V1       RC 7337 IG MP v3         RC 738 IOM LD v2       RC 738 IGMP v3         RC 738 IOM LD v2       RC 738 IGMP v3         RC 738 IOM LD v2       RC 738 IGMP v3         RC 738 IOM LD v2       RC 738 IGMP v3	Standards Conformance	LLUF	
Image: Standards Compliance       IEEE 802.3 (DBASE-T)         IEEE 802.3 (Gabalt SXLX)         IEEE 802.3 (Mow control and back pressure)         IEEE 802.3 (Mow control and back pressure)         IEEE 802.1 (Show control and back pressure)         IEEE 802.1 (Show control and back pressure)         IEEE 802.1 (VLAN tagging)         IEEE 802.2 (VLAN tagging)         IEEE 802.1 (VLAN tagging)         IEEE 802.1 (VLAN tagging)         IEEE 802.2 (VLAN tagging)         RFC 781 (IDE 800)         RFC 781 (IDE 90)         RFC 2710 (I		FCC Part 15 Class A, CE	
Environment         Operating       Temperature: 0 ~ 50 degrees C Relative Humidity: 5 ~ 95% (non-condensing)         Storage       Temperature: -10 ~ 70 degrees C	Standards Compliance	IEEE 802.3u 100BASE-TX/100BASE-FX IEEE 802.3z Gigabit SX/LX IEEE 802.3ab Gigabit 1000T IEEE 802.3a 10Gb/s Ethernet IEEE 802.3a 10Gb/s Ethernet IEEE 802.3x flow control and back pressure IEEE 802.3x flow control and back pressure IEEE 802.1D Spanning Tree Protocol IEEE 802.1D Spanning Tree Protocol IEEE 802.1b Rapid Spanning Tree Protocol IEEE 802.1p Class of Service IEEE 802.1q VLAN tagging IEEE 802.1q VLAN tagging IEEE 802.1x Port Authentication Network Control IEEE 802.1a b LLDP ITU-T G.8032 Ethernet Ring Protection Switching RFC 788 UDP RFC 793 TFTP RFC 793 IFTP RFC 791 IP RFC 792 ICMP RFC 792 ICMP RFC 2068 HTTP RFC 2068 HTTP RFC 2068 HTTP RFC 2068 HTTP RFC 2336 IGMP v2 RFC 3376 IGMP v3 RFC 2710 MLD v1	
Operating     Temperature: 0 ~ 50 degrees C Relative Humidity: 5 ~ 95% (non-condensing)       Storage     Temperature: -10 ~ 70 degrees C	Environment		
Storage Temperature: -10 ~ 70 degrees C			
	Storage	Temperature: -10 ~ 70 degrees C	



# Drawing


• GS-5220-16T2XV



Dimensions ( unit = mm )

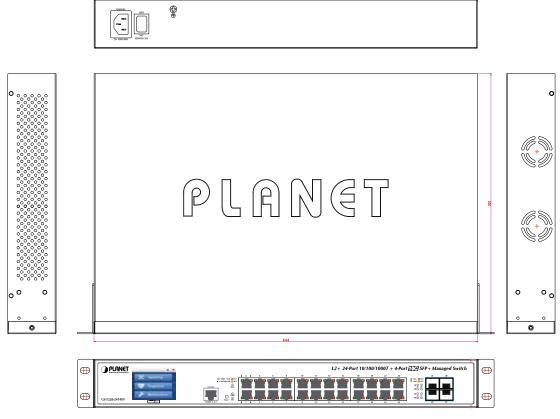
• GS-5220-16T2XVR








• GS-5220-24T4XV



Dimensions ( unit = mm )

• GS-5220-24T4XVR





Dimensions ( unit = mm )



## **Ordering Information**

GS-5220-16T2XV	L2+ 16-Port 10/100/1000T + 2-Port 10G SFP+ Managed Ethernet Switch with LCD Touch Screen
GS-5220-16T2XVR	L2+ 16-Port 10/100/1000T + 2-Port 10G SFP+ Managed Ethernet Switch with LCD Touch Screen and Redundant Powe
GS-5220-24T4XV	L2+ 24-Port 10/100/1000T + 4-Port 10G SFP+ Managed Ethernet Switch with LCD Touch Screen
GS-5220-24T4XVR	L2+ 24-Port 10/100/1000T + 4-Port 10G SFP+ Managed Ethernet Switch with LCD Touch Screen and Redundant Power

## Available 10Gbps Modules

CB-DASFP-0.5M	10G SFP+ Directly-attached Copper Cable (0.5m in length)
CB-DASFP-2M	10G SFP+ Directly-attached Copper Cable (2m in length)
MTB-SR	10GBASE-SR mini-GBIC module - 300m
MTB-LR	10GBASE-LR mini-GBIC module – 10km
MTB-LA20	10GBASE-LX (WDM,TX:1270nm) mini-GBIC module - 20km
MTB-LB20	10GBASE-LX (WDM,TX:1330nm) mini-GBIC module - 20km
MTB-LA40	10GBASE-LX (WDM,TX:1270nm) mini-GBIC module - 40km
MTB-LB40	10GBASE-LX (WDM,TX:1330nm) mini-GBIC module - 40km
MTB-LA60	10GBASE-LX (WDM,TX:1270nm) mini-GBIC module - 60km
MTB-LB60	10GBASE-LX (WDM,TX:1330nm) mini-GBIC module - 60km

## Available 1000Mbps Modules

MGB-GT	SFP-Port 1000BASE-T Module
MGB-SX	SFP-Port 1000BASE-SX mini-GBIC module - 220/550m
MGB-LX	SFP-Port 1000BASE-LX mini-GBIC module - 10km
MGB-L30	SFP-Port 1000BASE-LX mini-GBIC module - 30km
MGB-L50	SFP-Port 1000BASE-LX mini-GBIC module - 50km
MGB-L70	SFP-Port 1000BASE-LX mini-GBIC module - 70km
MGB-L120	SFP-Port 1000BASE-LX mini-GBIC module - 120km
MGB-LA10	SFP-Port 1000BASE-LX (WDM,TX:1310nm) mini-GBIC module - 10km
MGB-LB10	SFP-Port 1000BASE-LX (WDM,TX:1550nm) mini-GBIC module - 10km
MGB-LA20	SFP-Port 1000BASE-LX (WDM,TX:1310nm) mini-GBIC module - 20km
MGB-LB20	SFP-Port 1000BASE-LX (WDM,TX:1550nm) mini-GBIC module - 20km
MGB-LA40	SFP-Port 1000BASE-LX (WDM,TX:1310nm) mini-GBIC module - 40km
MGB-LB40	SFP-Port 1000BASE-LX (WDM,TX:1550nm) mini-GBIC module - 40km

## PLANET Technology Corporation

 11F., No.96, Minquan Rd., Xindian Dist., New Taipei City

 231, Taiwan (R.O.C.)

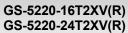
 Tel: 886-2-2219-9518

 Fax: 886-2-2219-9518

 Fmail: sales@planet.com.tw

 www.planet.com.tw





PLANET reserves the right to change specifications without prior notice. All brand names and trademarks are property of their respective owners. Copyright © 2018 PLANET Technology Corp. All rights reserved.