

Datasheet

Video Smoke Detection Video Fire Detection

Version 3.7

This Specification Sheet gives the details of system requirements, feature details and other salient points of AllGoVision's Video Smoke Detection (VSD) & Video Fire & Detection (VFD) Features.

Revision Date: August, 2015

AllGo Embedded Systems Pvt. Ltd.

Email: agv_contact@allgosystems.com Website: www.allgovision.com

Contents

COPYRIGHT INFORMATION	. 2
NTRODUCTION	. 3
YSTEM REQUIREMENT	. 3
EATURE DESCRIPTION	.4
Technical Specification	.4
Camera Installation Scenario	.5
NTEGRATION	.6
ALLGOVISION GUI	. 7

COPYRIGHT INFORMATION

© 2015-2016 AllGo Embedded Systems Private Limited, Bangalore, India. All Rights Reserved.

All information contained in this document is the property of AllGo Embedded Systems Private Limited., It is not to be disclosed by the recipients to third parties, neither allowed to be reproduced by or for third parties in any form or by any means, electronic nor mechanical, including photocopying, without prior written permission from AllGo Embedded Systems Private Limited.

INTRODUCTION

This Data sheet gives the details of system requirements, feature details of AllGoVision's Video Smoke Detection (VSD) and Video Fire Detection (VFD) features.

The Video Analytics product can provide rapid detection of smoke and fire appearing in the view and can send alarms as an early warning system.

SYSTEM REQUIREMENT

AllGoVision analytics has the following system hardware and software requirements.

CATEGORY	REQUIREMENT
Operating System	Windows Server 2003, 2008, 2012 Window XP, Vista, 7, 8
CPU	Intel i7, RAM 16 GB for 12 channels Intel 12 Core Xeon, RAM 32 GB for 24 channels
Network	Ethernet, 100 Mbit or higher recommended
Hard Disk Space	50 GB for 1 week storage of alarm files (images & videos)
Database	MySQL 5.5.2
Resolution and Frame Rate	640x480 and above up to 1080p Frame rate: 10 fps and above
Stand Alone version camera support	Models from Axis, Pelco, Bosch, Sony, Honeywell, IQinvision, Hikvision, Dahua, ISD, Panasonic, Brickcom, ArecontVision, Indigovision, Cisco, Samsung, Acti, Vision, Digital Watchdog, and others (ONVIF Cameras).
VMS Support	Milestone, Genetec, Indigovision, exacqVision, Cisco, Honeywell Note: With any other VMS supported through Alarm Center

FEATURE DESCRIPTION

- AllGoVision provides Video Smoke Detection (VSD) & Video Fire Detection (VFD).
- VFD/VSD will provide Fire and smoke detection for both indoor and outdoor environments.
- VFD/VSD can provide rapid detection of Fire & Smoke even when Fire & Smoke is formed in 10-15% of the view.
- The smoke can be with or without fire.

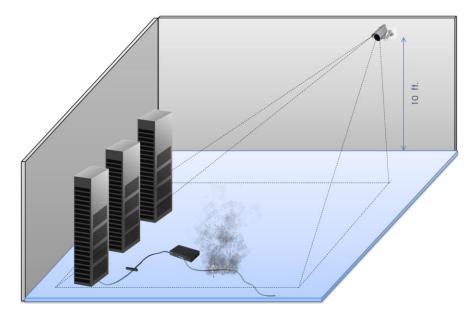


Technical Specification

- 1. Detection Range: Up to 30 meters
- 2. Camera Requirements:
 - Fixed Camera Mount
 - Minimum capture rate of 25 fps
 - H264 / MJPEG encoder
 - Installation angular at a height of 1.7m 20m
- 3. Environment : Both Indoor and Outdoor
- 4. Nature of Smoke:
 - Cover at least 10-15% of the camera FOV
 - Slow Movement
 - Medium / High smoke density
- 5. Fire & Smoke Detection Time: 5 Seconds
- 6. Event Recording: +/- 10 seconds of smoke activity recording in mpeg4
- 7. Field Tuneable Parameters:
 - Smoke suspected zones from user
 - Smoke detection sensitivity (0-1)
 - Smoke detection trigger time (min 5 sec).

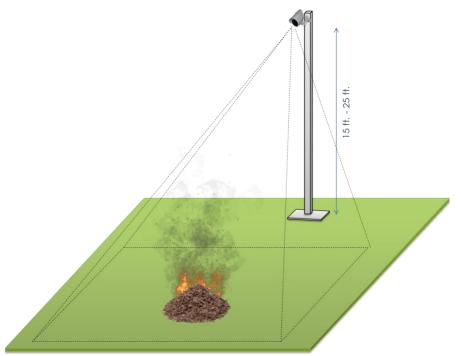
Camera Installation Scenario

Camera Setup for Smoke & Fire Detection (Indoor)



Angular Camera Height of Installation (Indoor) = approx. 10 feet Focusing towards the monitoring zone No occlusion scenario

Camera Setup for Smoke & Fire Detection (Outdoor)



Angular Camera Height of Installation (outdoor) = 15 - 25 feet Focusing towards the monitoring zone No occlusion scenario

INTEGRATION

AllGoVision application is available in 2 flavours:

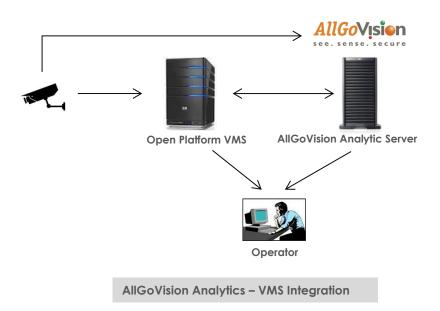
With VMS:

- AllGoVision application is based on Open Platform Standards.
- It is integrated with many VMS.

Without VMS:

- It is a standalone application.
- It works independent of VMS.
- Directly takes the video feed from camera.

Architecture: A simple architecture with VMS is shown below. The video from the CCTV camera is processed by AllGoVision video analytics server. The alarms can be viewed in the viewer.



ALLGOVISION GUI

AllGoVision product offers a graphical user interface with windows-oriented, tab based, point and pick interface. Extensive use of graphical icons, pull-down menus, buttons, check boxes, and radio-buttons are incorporated to reduce typing work to the minimum possible extent.

AllGoVision product GUI consists of following seven tabs:

Server Setup Tab

The server setup tab consists of VMS or camera settings and other field details. You are able to view the video details from camera.

Analytics Setup Tab

The Analytics setup tab gives options to set the analytics fields for different features.

Advanced Setup Tab

This tab gives options to select advanced settings like camera environment, analytics processing complexity, shadow removal sensitivity, camera view, predefined object size and minimum object size.

Video Stitching Tab

This allows stitching of Videos from 2-8 cameras. The output is displayed in the same tab. The objects detected are also shown with Red rectangles.

Trigger Based

This allows running analytics from trigger like that from RFID.

Face Recognition Tab

This tab provides registration application for Face recognition.

Face Masking Tab

This allows face masking and object masking for privacy requirement for maintaining privacy of public under surveillance.

Report Tab

This tab gives option to plot the statistics of counting applications. Both line and bar charts are possible. This also has auto e-mailer and export of plots and report.

Setup	Analytics Setup	Advanced Setup	Face Recognition	Privacy Masking	Report	Video Stitching	Trigger Based
ulti Region Ana	lytics		Retail Intelligence Traft	fic\ Parking Management	Security Enhanced	Monitoring Face Recognition Licer	se Plate Detection Trigger Base
Add	Region 0 🔻	Remove	Video Smoke De	lection			
Name	Region 0		Enable Video	Smoke Detection			
Priority	Very Low 🔻	Save	Frame Rate (in f	os) 25		Detection Sensitivity	
tual Line Analytics	Virtual Area Analytics			10			
			Time (in sec)				
Draw Area	ROE Complete Fr	ame O Virtual Area	Smoke Density Medium) High	Smoke Colour Gray Brown	O Black O Blue
	No of Points 4				U riigii		O black O blue
			Installation Typ	e	Outdoor	Smoke Movement	O Medium
1 1.45	No Victory	State Brand	a line of the second		Colloca	C Slow	O median
1944	1		Fire Detection				
			Enable Fire D	etection			
			Detection Sens	sitivity			
and prove			O Low	Medi	um 🔿	High	
	and the second second						
2	+ the	2	Video Stabilizatio				
6	7 -74	NV					
XI :	1 white	I line	Enable	23	Analytics On Stabilized V	/ideo	
Contraction of the local division of the loc							

AllGoVision Management Client

	🔻 Filters
Search /Preview	Retrieve Alarm files other Networks as well Grid Thum
Video Summary	
Live View	AlarmID TimeStamp AlarmName AlarmDescription CameraName SourceLocation ObjectType ObjectColor ObjectSize Rej Priority 1053 13-03-2015 13:3: SMOKE DETECT(SMOKE DETECTOR Warehouse Entrance Unidentified Unidentified Large VERY LOW
	1053 13-03-2015 13:3 SMOKE_DETECT(SMOKE_DETECTOR Watehouse Entrance Unidentified Unidentified Huge VERY_LOW
Data Analysis	1051 13-03-2015 13-3 SMOKE DETECT(SMOKE DETECTOR Warehouse Entrance Unidentified Unidentified Huge VERYLOW
Reports	1050 13-03-2015 13:3 SMOKE DETECT(SMOKE DETECTOR Warehouse Entrance Unidentified Large VERV.LOW
	1049 13-03-2015 13:3 SMOKE_DETECTC SMOKE_DETECTOR Warehouse Entrance Unidentified Unidentified Huge VERY_LOW
Face Detection	1048 13-03-2015 13:3 SMOKE_DETECTC SMOKE_DETECTOR Warehouse Entrance Unidentified Unidentified Huge VERV_LOW
License Plate Detection	1047 13-03-2015 13:3 SMOKE_DETECT(SMOKE_DETECTOR Warehouse Entrance Unidentified Unidentified Huge VERY_LOW
• Face Recognition	Alarm Pteview Al

AllGoVision Alarm Center – Alarm Management Client